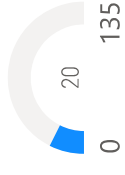




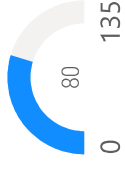
20

Count Administration



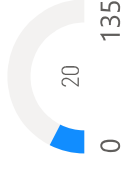
80

Count Warehouse



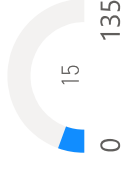
20

Count Customer Service

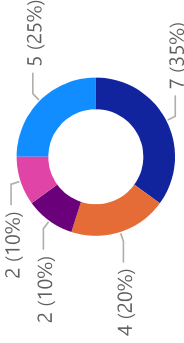


15

Count Sales

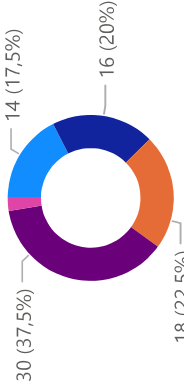


Age By Administration



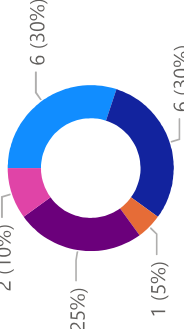
20-29 30-39 40-49 50-59 60+

Age By Warehouse



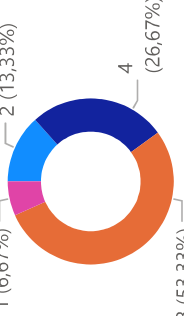
20-29 30-39 40-49 50-59 60+

Age By Customer Service



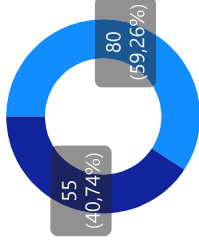
20-29 30-39 40-49 50-59 60+

Age By Sales



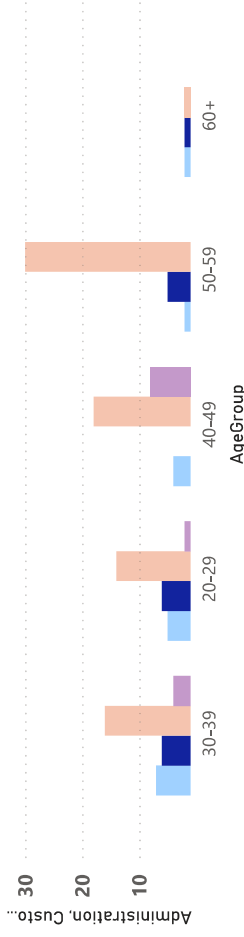
20-29 30-39 40-49 50-59 60+

Blue-Collar VS White-Collar



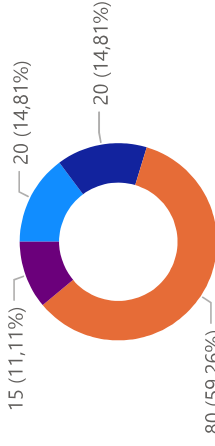
Blue-Collar White-Collar

Administration, Warehouse, Customer Service, Sales by Age



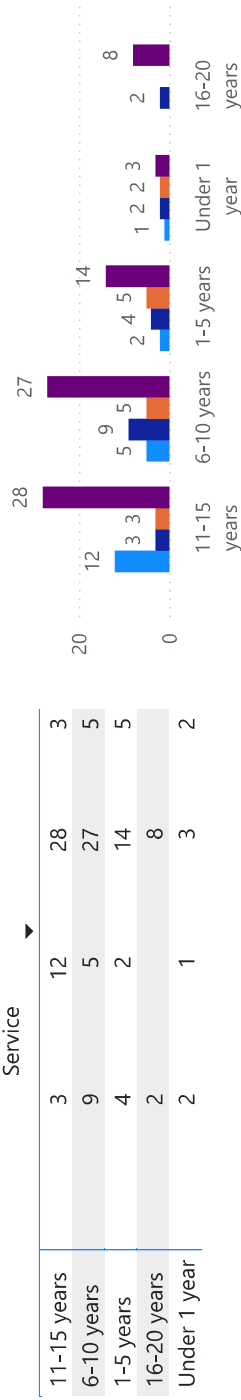
Administration Customer Service Warehouse Sales

Employee Distribution by Department



Customer Service Administration Warehouse Sales

Years In Company



Blue-Collar White-Collar

Years Administration Customer Service Warehouse Sales

Years	Administration	Customer Service	Warehouse	Sales
11-15 years	3	12	28	3
6-10 years	9	5	27	5
1-5 years	4	2	14	5
16-20 years	2		8	
Under 1 year	2	1	3	2

CollarType Administration Customer Service Warehouse Sales

CollarType	Administration	Customer Service	Warehouse	Sales
White-Collar	20	20	80	15
Blue-Collar				

Customer Service Administration Warehouse Sales