

Average Annual Income

182.45K

Average Monthly Balance

406.05

Average Delay from Due Date

21.61

Average Card Utilization %

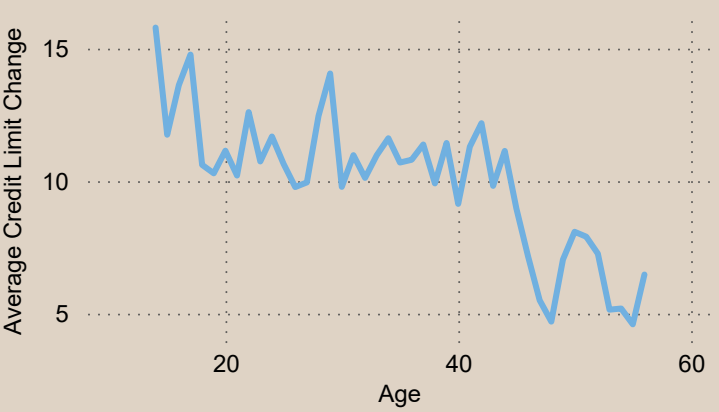
32.26

Potential Customers (Avg Credit Inquiry > 6.5)

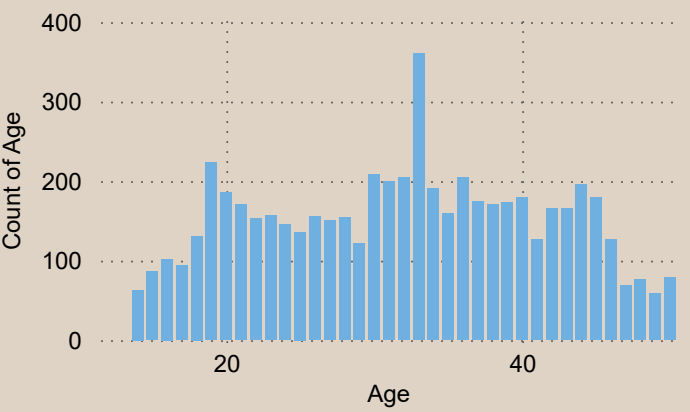
Age	Potential Client
14	Potential Client
15	Potential Client
16	Potential Client
17	Potential Client
18	Potential Client
20	Potential Client
28	Potential Client
29	Potential Client
34	Potential Client
36	Potential Client

# USA Financial Data

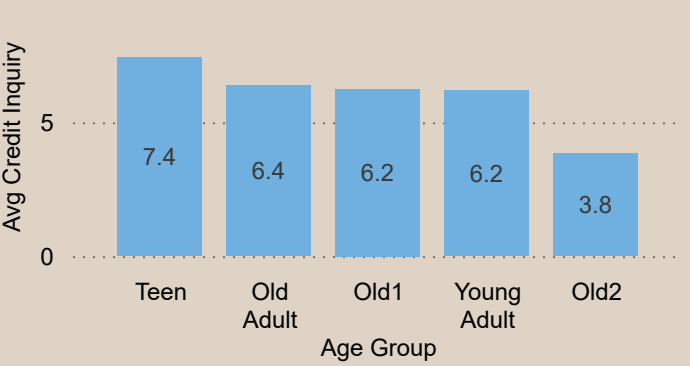
Average Credit Limit Change with Age



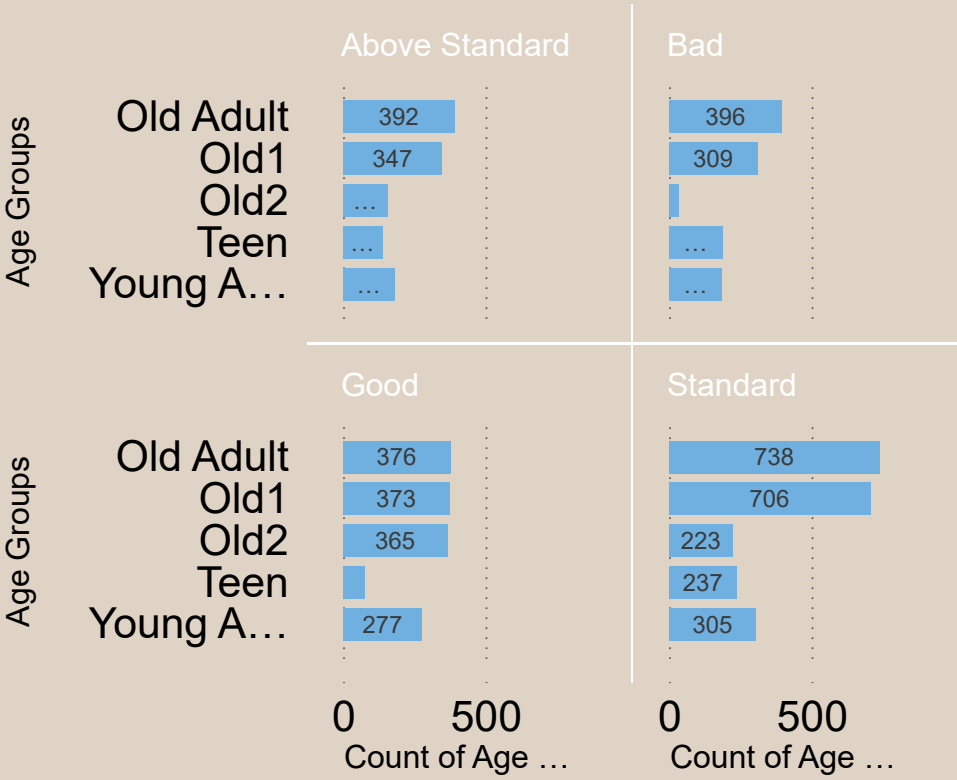
Age Distribution



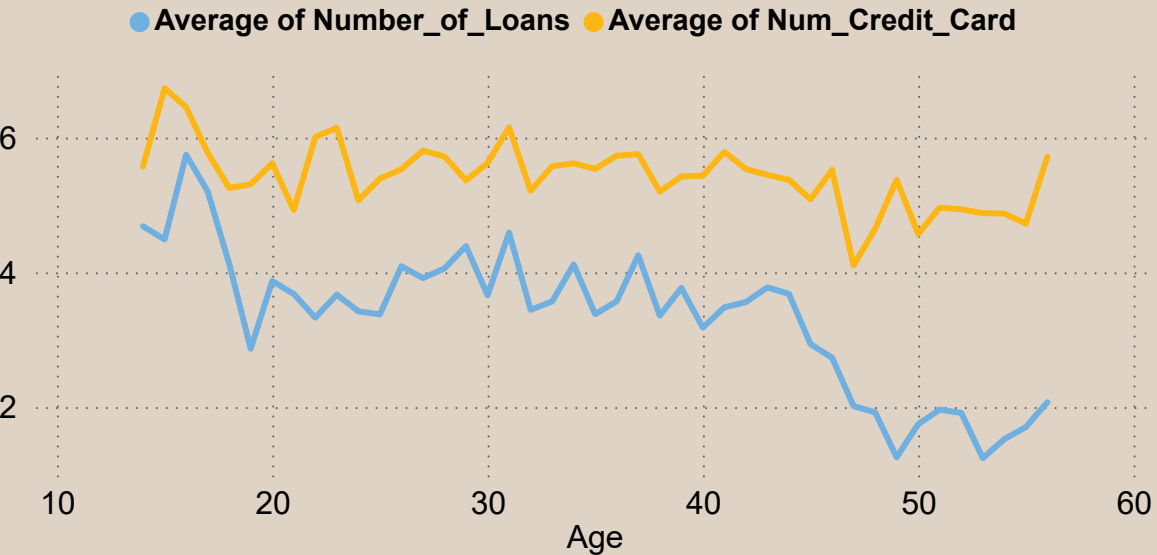
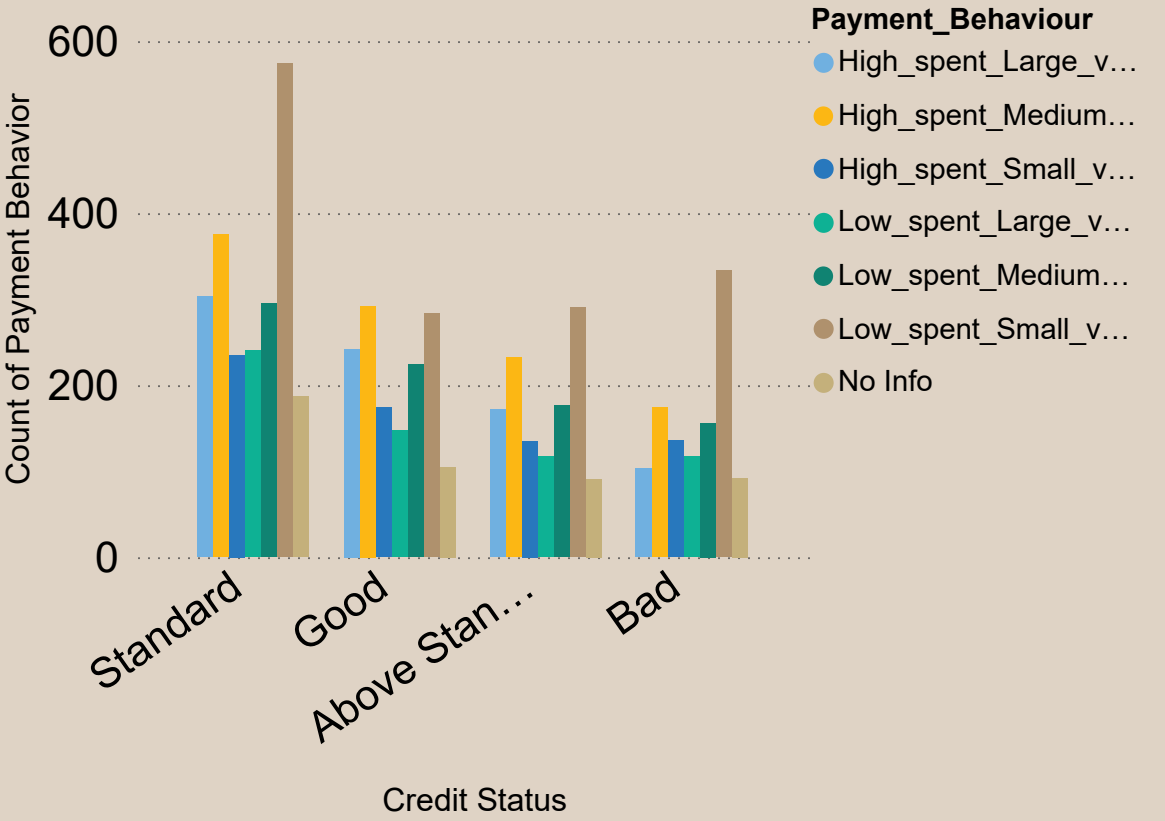
Avg Num of Credit Inquiries by Age Groups



Count of Age Groups by Age Groups with Credit Status



Count of Payment Behaviour by Credit Status



Age	Benefits Based on LTV Score
27	15% off on online purchases plus 1000 worht gift hampers
42	15% off on online purchases plus 1000 worht gift hampers
50	15% off on online purchases plus 1000 worht gift hampers
55	15% off on online purchases plus 1000 worht gift hampers
15	30% off on online purchases plus home loan at 4% interest
17	30% off on online purchases plus home loan at 4% interest
18	30% off on online purchases plus home loan at 4% interest
19	30% off on online purchases plus home loan at 4% interest
20	30% off on online purchases plus home loan at 4% interest
26	30% off on online purchases plus home loan at 4% interest
41	30% off on online purchases plus home loan at 4% interest
43	30% off on online purchases plus home loan at 4% interest

Popularity of a loan type

Type of Loan	Count of Customer ID
Student Loan	337
Personal Loan	317
Payday Loan	315
Not Specified	313
Mortgage Loan	301
Home Equity Loan	323
Debt Consolidation Loan	286
Credit-Builder Loan	309
Auto Loan	293