

Pharmaceutical Sales Insights

Pharma Sales Dashboard

Sales Overview

Sales Performance Analysis

Inventory Snapshot

Bookmark

Inventory Snapshot - Table View

Drug - Shelf Life

Expiry within 18 Months

Expiry within 12 Months





Sales Overview

Total Stock

1.70M

Sold Stock

1.16M

Total Sales

\$0.94M

Returned Units

13.48K

Revenue Planning

\$0.42M

Stock Available

13.48K

Measure Parameter

- ☐ Total Stock
- ☐ Stock Sold
- ☐ Unit Price
- ☐ Total Sales USD
- ☐ Total Discount
- ☐ Stock Available
- ☐ Revenue Planning

Row Parameter

- ☒ Select all
- ☐ Category
- ☒ DrugName
- ☐ Location
- ☐ Manufactured Country
- ☒ ManufacturerName
- ☐ Supplier Category
- ☐ Supplier Region
- ☐ SupplierName
- ☐ Sales Agents

Category

All

DrugName

All

Manufacturer...

All

Region

All

Sales Agents

All

SupplierName

All

ManufacturerName	DrugName	Total Stock	Stock Sold	Unit Price	Total Sales USD	Total Discount	Stock Available	Revenue Planning
⊟ AstraHeal	Amiodarone	19,961	13,001	8.05	\$9,741.93	0.58	6,750	\$5,234.36
AstraHeal	Carvedilol	20,825	12,965	8.22	\$9,747.71	0.85	7,788	\$6,077.17
AstraHeal	Entacapone	46,061	31,885	22.59	\$26,258.63	1.83	13,659	\$10,747.66
AstraHeal	Propranolol	45,091	32,114	22.60	\$26,424.02	1.40	12,372	\$10,599.67
AstraHeal	Sulfamethoxazole	19,679	12,965	9.20	\$10,911.88	0.34	6,614	\$5,401.68
AstraHeal	Total	1,51,617	1,02,930	70.66	\$83,084.17	5.00	47,183	\$38,060.54
⊟ BioHealth Labs	Furosemide	52,140	37,098	26.22	\$30,553.49	1.54	14,709	\$11,915.52
BioHealth Labs	Hydralazine	45,928	32,301	21.70	\$25,355.23	1.34	13,202	\$9,843.27
BioHealth Labs	Lorazepam	20,145	12,981	9.80	\$11,834.32	0.57	6,832	\$6,032.89
BioHealth Labs	Nifedipine	20,710	13,072	8.21	\$9,832.58	0.62	7,460	\$5,774.14
BioHealth Labs	Paracetamol	20,236	12,680	9.26	\$10,800.66	0.61	7,444	\$6,851.60
BioHealth Labs	Sertraline	45,325	32,619	22.14	\$26,165.71	1.56	12,518	\$10,306.82
BioHealth Labs	Total	2,04,484	1,40,751	97.33	\$1,14,541.99	6.24	62,165	\$50,724.24
⊟ BioNova	Atenolol	20,207	13,319	8.84	\$10,666.58	0.48	6,799	\$5,267.04
BioNova	Methotrexate	45,572	32,175	20.86	\$24,179.88	1.79	13,110	\$9,514.50
BioNova	Pantoprazole	48,249	33,067	20.86	\$24,225.07	1.80	14,481	\$10,402.95
BioNova	Ropinirole	45,729	31,865	23.66	\$27,145.28	1.71	13,546	\$11,277.75
BioNova	Tizanidine	20,833	13,052	8.48	\$10,329.59	0.72	7,466	\$6,121.20
BioNova	Total	1,80,590	1,23,478	82.70	\$96,546.40	6.50	55,402	\$42,583.44



Sales Performance Analysis

Category

All

DrugName

All

Manufacturer...

All

Region

All

Sales Agents

All

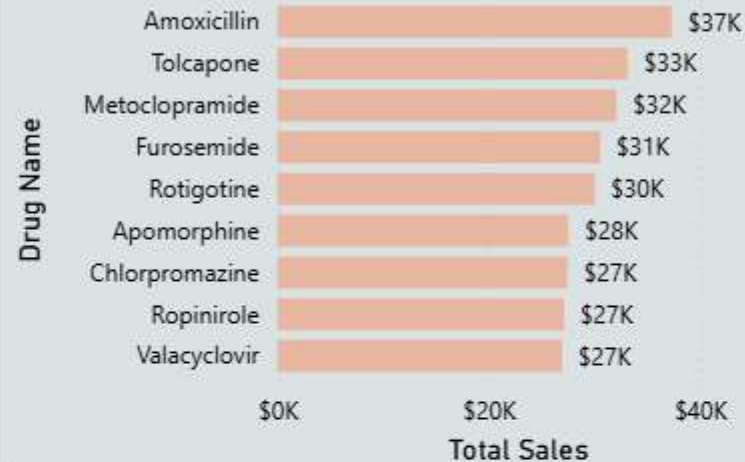
SupplierName

All

Total Sales by Category



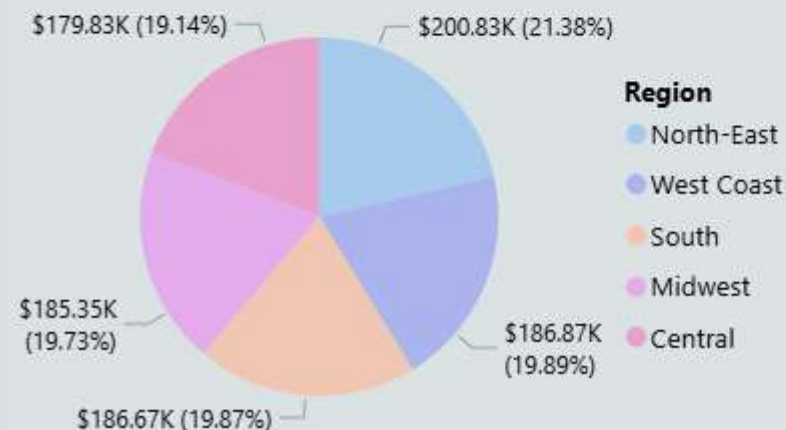
Total Sales by DrugName



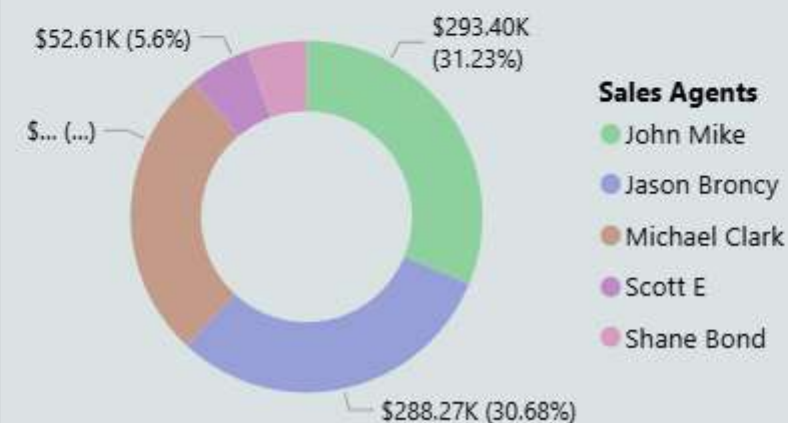
Total Sales by ManufacturerName



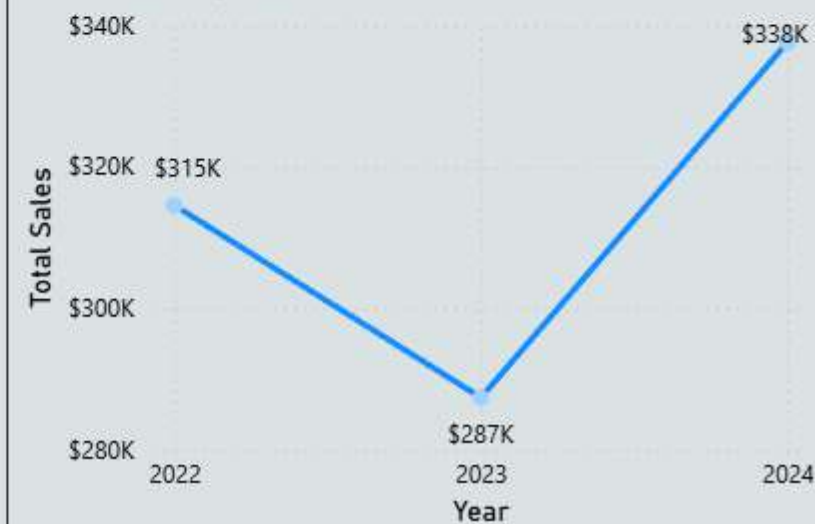
Total Sales by Region



Total Sales by Sales Agents



Total Sales by Year





Inventory
Snapshot

Category
All

DrugName
All

Manufacturer...
All

Region
All

Sales Agents
All

SupplierName
All

Stock

Sales

Stock & Sales

Table View

Sold Stock and Total Sales





Drug Shelf Life

18 Months

Category

All

DrugName

All

Manufacturer...

All

Region

All

Sales Agents

All

SupplierName

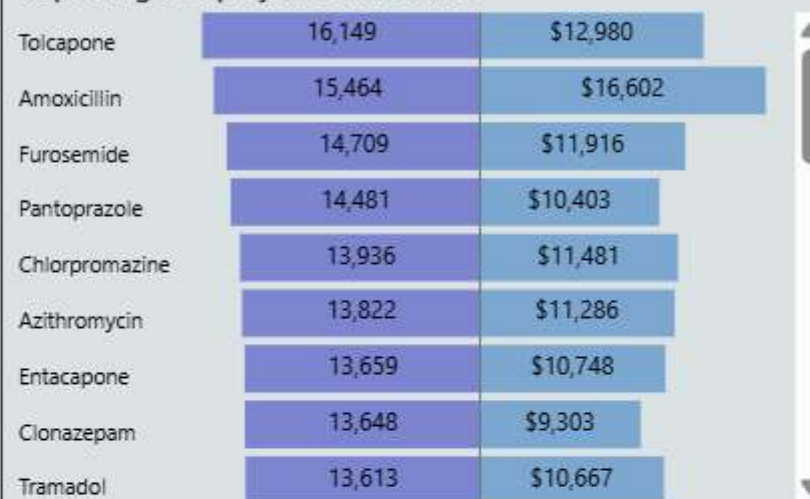
All



Top 10 Drugs



Top Drugs Expiry in 24 Months



Expiry within 24 Months



Category	Drug Name	Expiry Date	Expiry Period	Total Stock	Sold Stock	Returned Stock	Stock Available	Total Sales	Revenue Planning
Analgesic	Chlorpromazine	06 June 2026	5	47,693	33,351	406	13,936	\$27,452.17	\$11,481.25
Analgesic	Galantamine	23 June 2027	17	20,533	12,592	237	7,704	\$10,061.30	\$6,020.26
Analgesic	Metformin	04 April 2029	39	20,488	13,020	293	7,175	\$10,772.72	\$5,832.61
Analgesic	Morphine	01 March 2026	2	46,118	33,127	179	12,812	\$26,075.87	\$10,195.30
Analgesic	Rosuvastatin	01 June 2028	29	20,335	12,468	123	7,744	\$8,904.41	\$5,249.68
Analgesic	Tramadol	27 May 2026	4	46,373	32,670	90	13,613	\$26,151.79	\$10,667.48
Antibiotic	Acetaminophen	05 January 2026	0	45,995	32,147	306	13,542	\$23,498.83	\$9,529.61
Antibiotic	Cyclobenzaprine	12 December 2026	11	20,307	12,580	133	7,594	\$8,695.21	\$5,035.75
Antibiotic	Famotidine	21 August 2027	19	20,115	12,625	116	7,374	\$9,495.84	\$4,949.34
Total			1054	16,98,983	11,60,846	13484	5,24,653	\$9,39,553.38	\$4,18,949.00