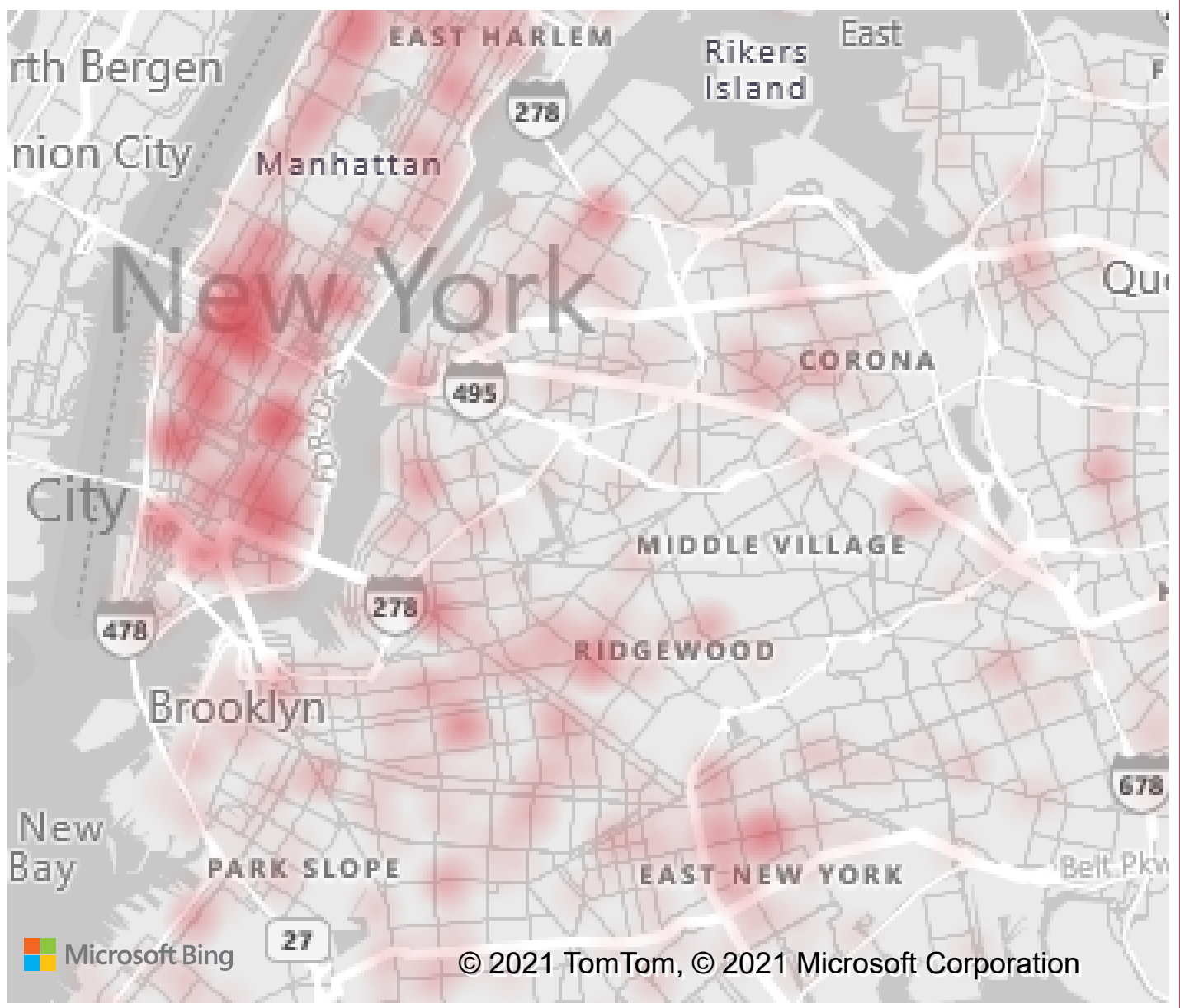


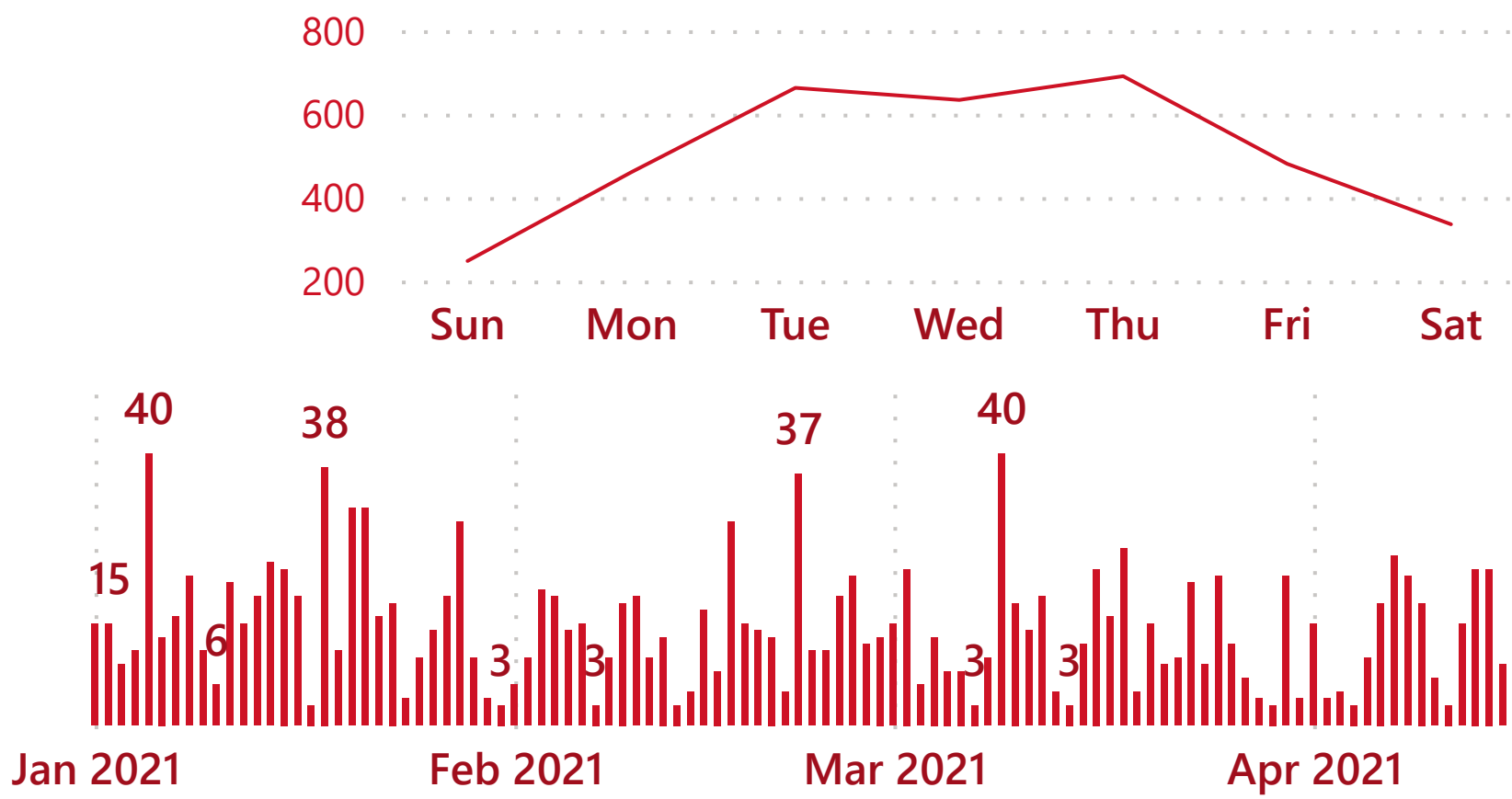


ALL OFFENSE TILL DATE

- ☐ EXTORTION LARCENY
- ☐ UNLAWFUL IMPRISONMENT
- ☐ VEHICLE HOMICIDE
- ☐ ADM.CODE,UNCLASSIFIED VIOLATIO
- ☐ AGGRAVATED CRIMINAL CONTEMPT
- ☐ AGGRAVATED GRAND LARCENY OF ...
- ☐ AGGRAVATED HARASSMENT
- ☐ AGGRAVATED SEXUAL ASBUSE
- ☐ ALCOHOLIC BEVERAGE CONTROL L...
- ☐ ALCOHOLIC BEVERAGES,PUBLIC CON
- ☐ ANIMAL CRUELTY
- ☐ ARSON
- ☐ ASSAULT
- ☐ ASSAULT POLICE OFFICER
- ☐ BAIL JUMPING
- ☐ BRIBERY
- ☐ BUILDING LARCENY
- ☐ BURGLARS TOOLS POSSESSION
- ☒ BURGLARY
- ☐ CHILD ABANDONMENT
- ☐ CHILD ENDANGERING
- ☐ CHILD LICENSED PREMISES
- ☐ CHILD OFFENSES
- ☐ CHILD SEX ABUSE
- ☐ CIVILIAN HARASSMENT
- ☐ COERCION
- ☐ COMMERCIAL BRIBERY
- ☐ COMPUTER TAMPER
- ☐ CONSPIRACY
- ☐ CONTROLLED SUBSTANCE POSSESS...
- ☐ CONTROLLED SUBSTANCE SALE
- ☐ CREDIT CARD THEFT
- ☐ CRIMINAL CONTEMPT
- ☐ CRIMINAL DISPOSAL FIREARM



Arrest density across location



Law Code

PL 1402000



Offense

BURGLARY

Arrest Borough	% Arrested_
Manhattan	39.44%
Brooklyn	26.60%
Queens	17.05%
Bronx	13.80%
Staten Island	3.11%

Jurisdiction	% Arrested
Non-NYPD	0.97%
NYPD Housing	0.71%
NYPD Patrol	98.09%
NYPD Transit	0.23%

Contribute to

3.04%

of total arrests till date
with arrest count of

3507

On September, offense rate is

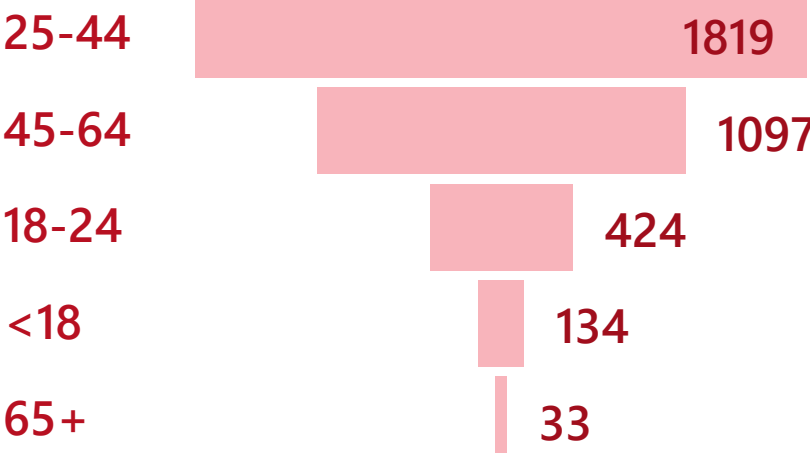
12.40%

less

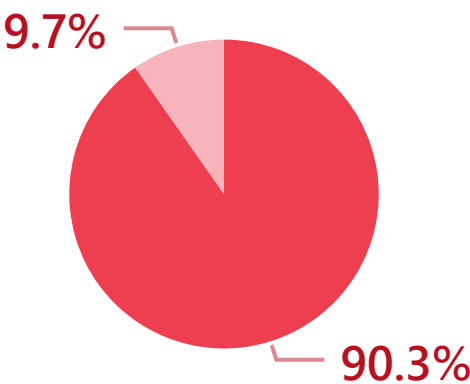
compared to average

Days in week &
month accounts to
most arrest

Age Group



Male Female



Racial distribution



KEY INSIGHTS

- Most arrests were recorded for Brooklyn Borough under NYPD Patrol Jurisdiction
- 16.21% of the arrests are Unclassified or not recorded in NYPD data
- Assault being the highest offense for all months, 14678 perpetrators were arrested in total