

# Project Documentation

Store Manager : Keep track of inventory

## 1.Introduction

✓ **Project Title: Store Manager: Keep track of inventory**

❖ **Team ID: NM2025TMID31667**

❖ **Team Leader:**

- NAME: BANUMATHI P  
MAIL ID: banumathiparvathi@gmail.com

❖ **Team Members**

- NAME: NANDHINI M  
MAIL ID: [nanthinimahamuni2007@gmail.com](mailto:nanthinimahamuni2007@gmail.com)
- NAME: DHARANI S  
MAIL ID: [धारani2982006@gmail.com](mailto:धारani2982006@gmail.com)
- NAME: SIVARANJANI P  
MAIL ID: [sribosemobila5777@gmail.com](mailto:sribosemobila5777@gmail.com)

## 2. Project Overview

❖ **Purpose:** Store manager:keep track of onventory oversees a retail store's daily operations, managing staff, ensuring customer satisfaction, and driving profitability to meet sales targets

❖ **Features:**

- Store manager
- Leadership&Staff Management
- Sales & Profitability
- Inventory Management
- Customer Experience

## 3. Architecture

❖ Frontend: React.js with Bootstrap and Material UI

## 4. Setup Instructions

❖ **Prerequisites:**

- Node.js
- Git,
- React.js

- Express.js – Visual Studio Code

### ❖ Installation Steps:

```
# Clone the repository git clone
# Install client dependencies cd
client npm install
# Install server dependencies cd
../server npm install
```

## 5. Folder Structure

```
SB-Works/
|-- client/ # React frontend
|__components/
|__pages/
|__server/ # Node.js
```

## 6. Running the Application

### ❖ Frontend:

- cd client
- npm start

❖ Access: Visit <http://localhost:3000>

## 7. API Documentation

### ❖ User:

- /api/user/register □ /api/user/login

### ❖ Projects:

- /api/projects/create
- /api/projects/:id • Applications: /api/apply

### ❖ Chats:

- /api/chat/send
- /api/chat/:userId

## **8. Authentication**

- ❖ **JWT-based authentication for secure login**
- ❖ **Middleware protects private routes**

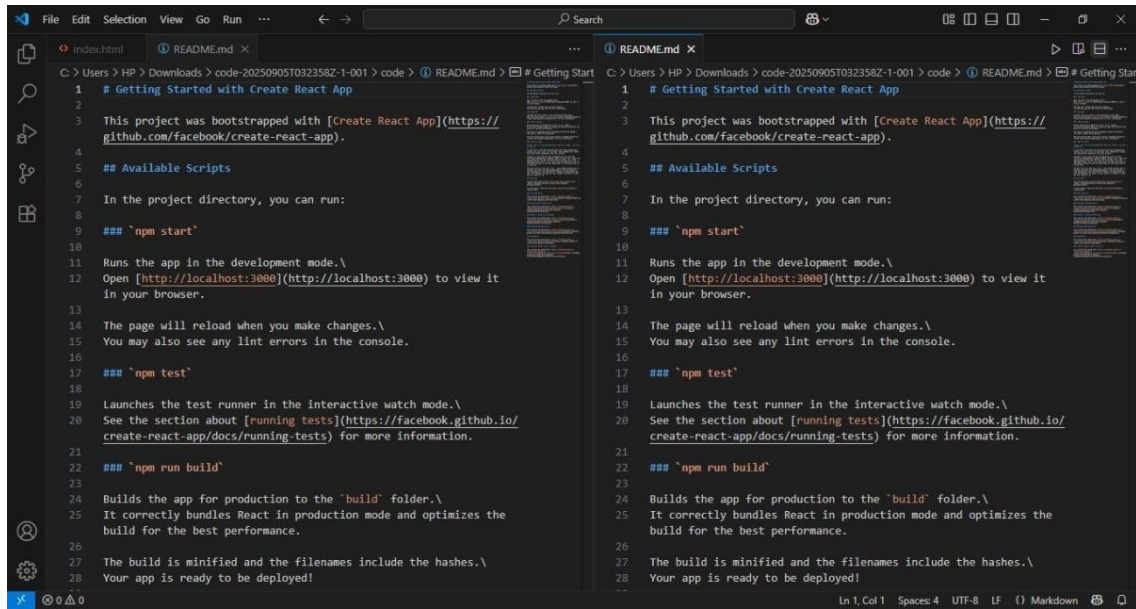
## **9. User Interface**

- ❖ Landing Page
- ❖ Freelancer Dashboard
- ❖ Admin Panel
- ❖ Project Details Page

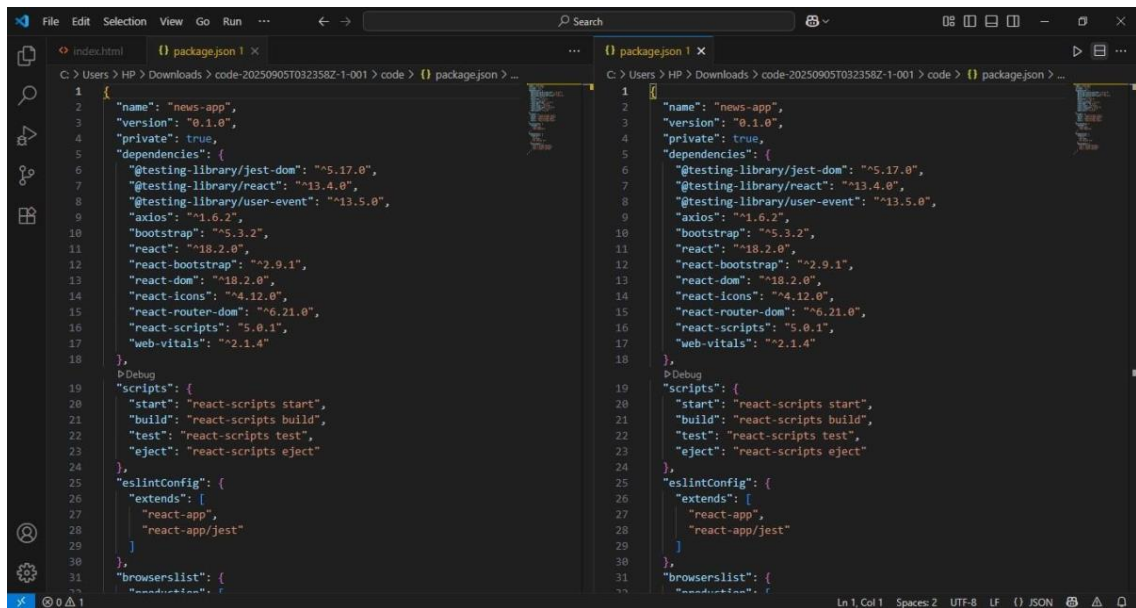
## **10. Testing**

- ❖ Manual testing during milestones
- ❖ Tools: Postman, Chrome Dev Tools

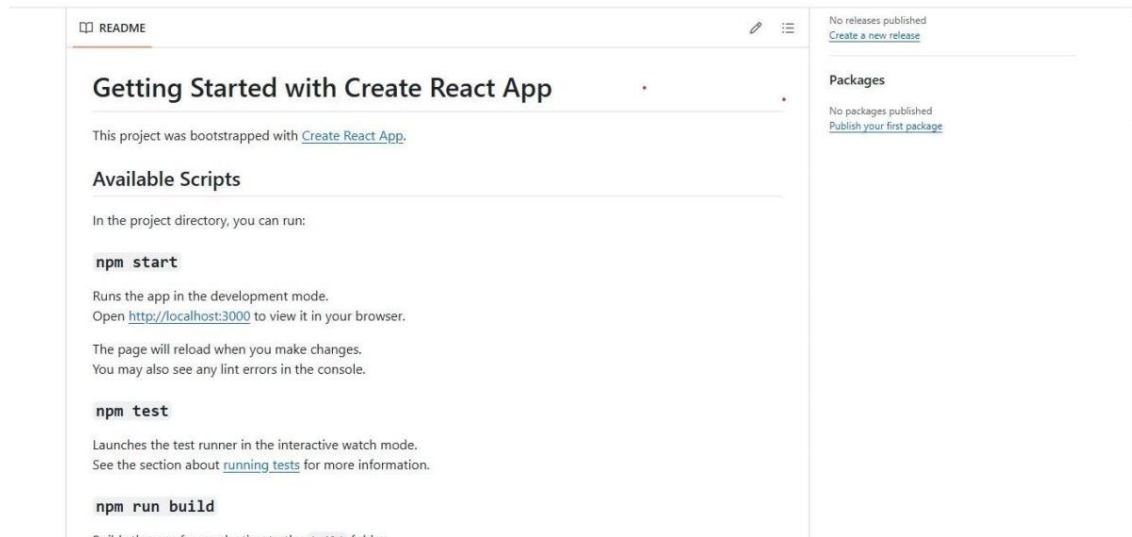
## 11. Screenshots



```
1 # Getting Started with Create React App
2
3 This project was bootstrapped with [Create React App](https://
4   github.com/facebook/create-react-app).
5
6 ## Available Scripts
7
8 In the project directory, you can run:
9
10 ### `npm start`
11
12 Runs the app in the development mode.\
13 Open [http://localhost:3000](http://localhost:3000) to view it
14   in your browser.
15
16 The page will reload when you make changes.\
17 You may also see any lint errors in the console.
18
19 ### `npm test`
20
21 Launches the test runner in the interactive watch mode.\
22 See the section about [running tests](https://facebook.github.io/
23   create-react-app/docs/running-tests) for more information.
24
25 ### `npm run build`
26
27 Builds the app for production to the `build` folder.\
28 It correctly bundles React in production mode and optimizes the
29   build for the best performance.
30
31 The build is minified and the filenames include the hashes.\
32 Your app is ready to be deployed!
```



```
1 {
2   "name": "news-app",
3   "version": "0.1.0",
4   "private": true,
5   "dependencies": {
6     "@testing-library/jest-dom": "^5.17.0",
7     "@testing-library/react": "^13.4.0",
8     "@testing-library/user-event": "^13.5.0",
9     "axios": "^1.6.2",
10    "bootstrap": "^5.3.2",
11    "react": "^18.2.0",
12    "react-bootstrap": "^2.9.1",
13    "react-dom": "^18.2.0",
14    "react-icons": "^4.12.0",
15    "react-router-dom": "^6.21.0",
16    "react-scripts": "5.0.1",
17    "web-vitals": "^2.1.4"
18  },
19  "scripts": {
20    "start": "react-scripts start",
21    "build": "react-scripts build",
22    "test": "react-scripts test",
23    "eject": "react-scripts eject"
24  },
25  "eslintConfig": {
26    "extends": [
27      "react-app",
28      "react-app/jest"
29    ]
30  },
31  "browserslist": {
32    "production": [
33      "> 0.2%",
34      "not dead",
35      "not op_mini all"
36    ],
37    "development": [
38      "last 1 chrome version",
39      "last 1 firefox version",
40      "last 1 safari version"
41    ]
42  }
43 }
```



## 12. Known Issues

- ❖ API Rate Limits
- ❖ Server Problem
- ❖ Navigation Glitches

## 13. Future Enhancements

- ❖ Analytics Dashboard
- ❖ Search Functionality
- ❖ User Authentication