

Databricks on Google Cloud Hands-on Lab Guide

1. Sign up for the lab using the registration URL provided by the instructor.

Databricks Quickstart Lab on Google Cloud

You will have access to this lab environment from Aug 17th 12pm ET to Aug 19th 12pm ET
By : Databricks

Please sign up to get the environment .

⌚ 50 hour(s) and 30 minute(s)
✉ cloudlabs@databricks.com

Register Now

First Name*

Last Name*

Email*

Organization*

Country*

☐ I agree to the Databricks [Terms of Service](#) and acknowledge the Databricks [Privacy Policy](#) (required).

Submit

2. Click “Launch Lab”. It takes about 3 minutes to prepare the environment.


databricks EN

You will have access to this lab environment from Aug 17th 12pm ET to Aug 19th 12pm ET

Please click on 'Launch Lab' button to activate your lab environment.

LAUNCH LAB

- Copy and paste the “**Databricks Workspace URL**” into an **Incognito window** in your browser and login with the Username and Password provided to sign into your lab workspace. Use "Add Another Account" and use the username and password provided on the screen to sign in with Google.




EN


Databricks lab on GCP | Aug 17th to Aug 19th


Your On Demand Lab is ready (49 hour(s), 8 minute(s) remaining)

Note: It is important that you login to the Databricks workspace using Incognito window only. ×

[Environment Details](#)

Key	Value	Action
Databricks Workspace URL	https://4392834959826161.1.gcp.databricks.com	
Username	odl_user_442436@databrickslabs.com	
Password	pawj05SYT*N3	





Sign In to Databricks

Sign in with Google. [Learn more](#)

Sign in with Google

Contact your site administrator to request access.

[Privacy Policy](#) | [Terms of Use](#)