

Credit Card Transaction Report

Weeknum2

All

Middle

Low

High

Annual Fees

3M

Revenue

55M

Transaction Amount

45M

Total Interst

7.84M

Transaction Count

656K

Silver

Blue

Gold

Platinum

F

M

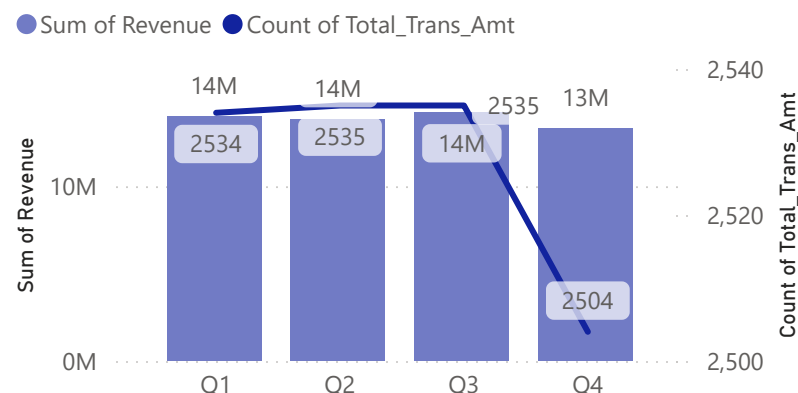
Q4

Q3

Q2

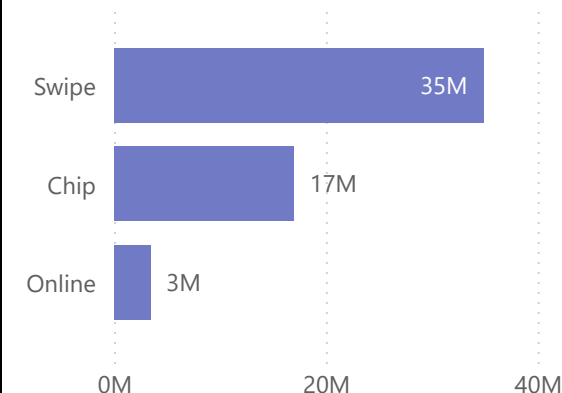
Q1

Qtr Revenue and Total_Trans_Amt

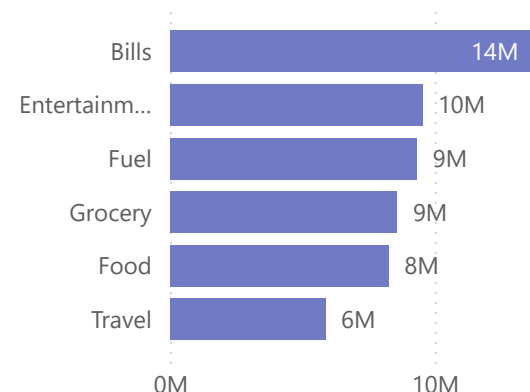


Card_Category	Sum of Revenue	Sum of Total_Trans_Amt	Sum of Interest_Earn
Blue	46139398	36957875	64958
Silver	5586332	4586746	8120
Gold	2454072	2024078	3737
Platinum	1135608	953314	1616
Total	55315410	44522013	78433

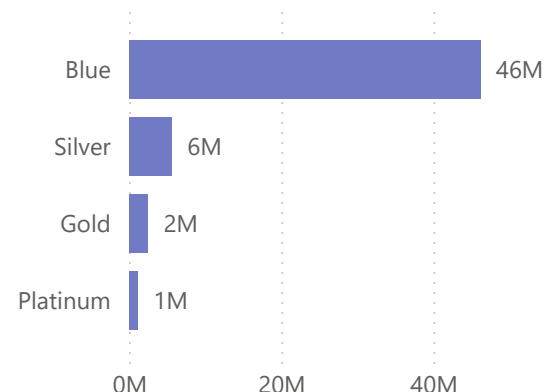
Revenue by Use Chip



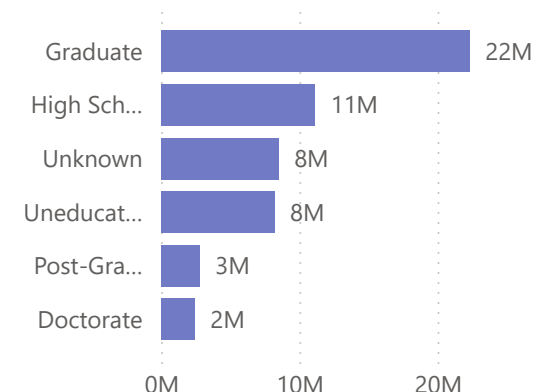
Revenue by Exp Type



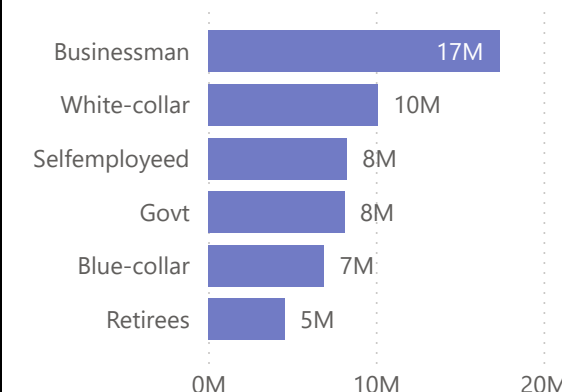
Revenue by Card category



Revenue by Education



Revenue by Job



Credit Card Customer Report

Q4

Q3

Q2

Q1

Weeknum2

All

Revenue

55M

Total Interest

7.84M

Income

576M

Customer
Satisfaction

3.19

M

30M

F

25M

Silver

Blue

Gold

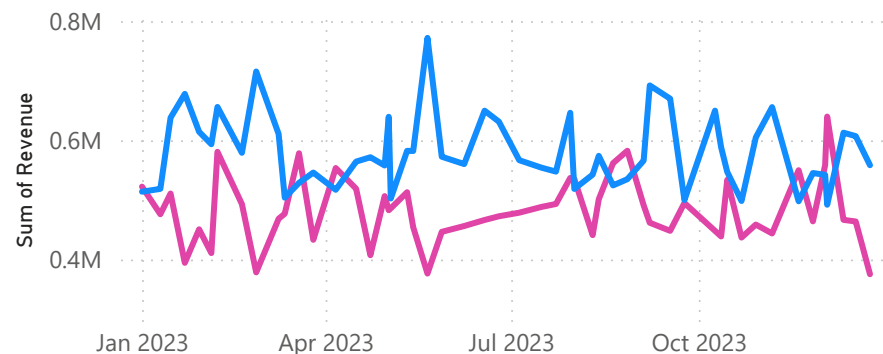
Platinum

Swipe

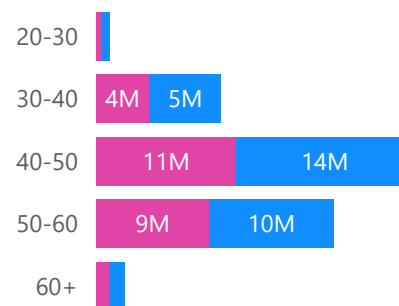
Online

Chip

Revenue by Week

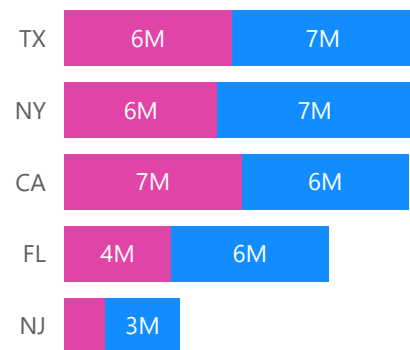


Revenue by Customer Job

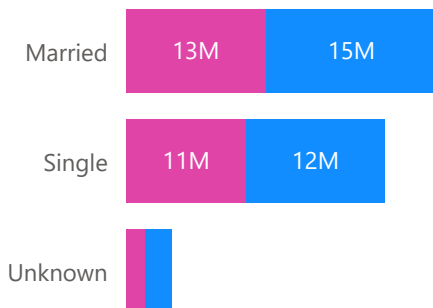


Customer_Job	Sum of Revenue	Sum of Interest_Earned	Sum of Income
Blue-collar	6904279	952801	72262158
Businessman	17387832	2539390	186959919
Govt	8111701	1160016	88773989
Retirees	4535184	630359	48675030
Selfemployeed	8261758	1119742	75313288
Total	55315410	7843382	575914439

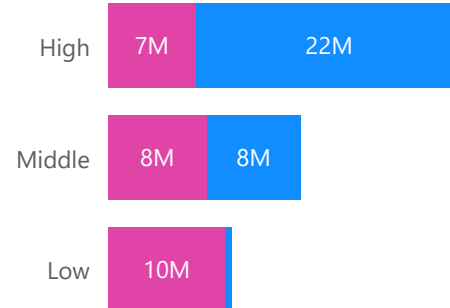
Revenue by State



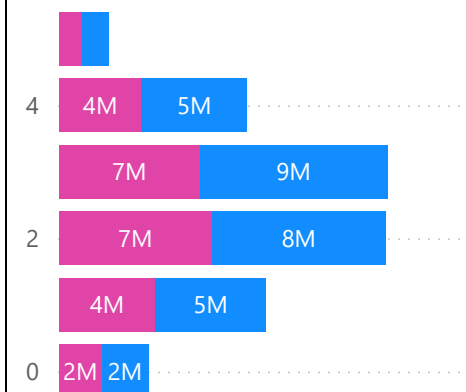
Revenue by Marital Status



Revenue by Income Group



Revenue by Dependent



Revenue by Education Level

