



Formação Power BI Analyst

Desafio de Projeto da DIO

Sales Report

01/09/2013



01/12/2014



118,73 Mi

Total sales

1,13 Mi

Units Sold

9,21 Mi

Total Discounts

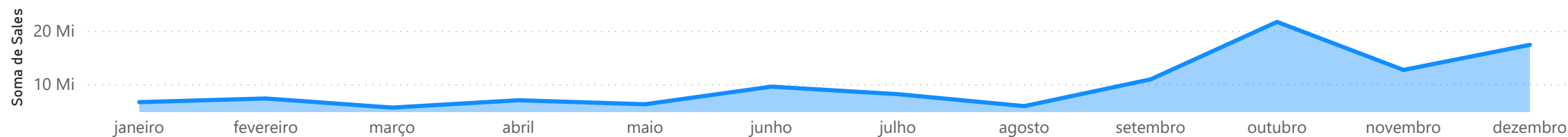
127,93 Mi

Total Gross Sales

101,83 Mi

Total COGS

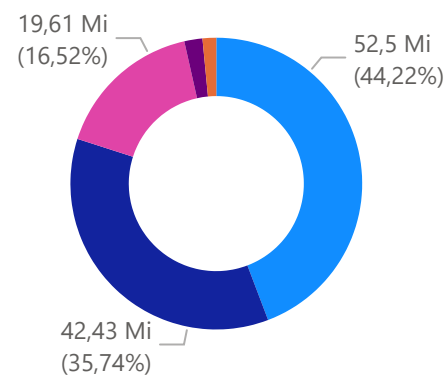
Sum of Sales per Month



Sales x Segmento - pie

Bar Chart

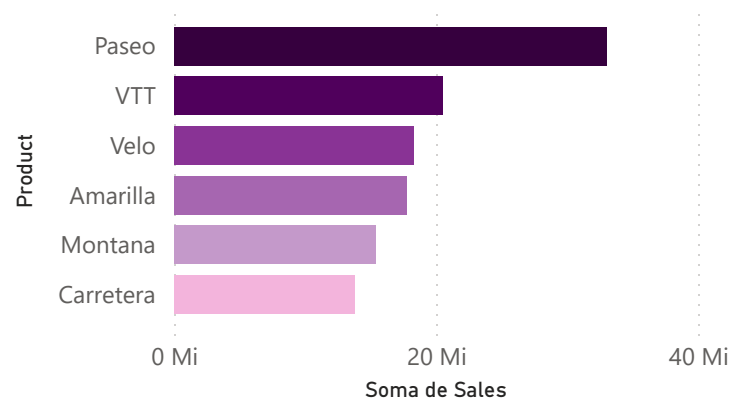
Pie Chart



Segment

- Government
- Small Business
- Enterprise
- Midmarket
- Channel Part...


Sales x Products



Sales x Country

Tremap...

Map Chart





Report de Lucro Detalhado

Ano ×
2013

Country ×

Soma de Profit
13.015.237,75

2014
13.015.237,75

Soma de Profit por Product

Soma de Profit por Segment

Government

Small Business

Soma de Profit por Trimestre

● Aumentar ● Diminuir ● Total

