



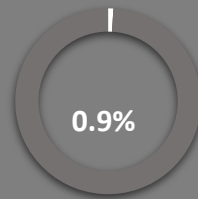
ROAD ACCIDENT DASHBOARD

Total Casualties **255864**



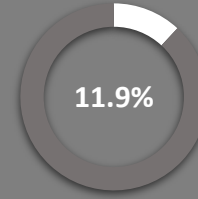
Fatal Casualties

231



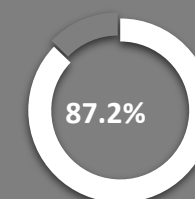
Serious Casualties

30433



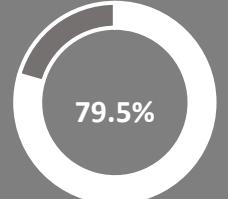
Slight Casualties

223112



Casualties by Car

203357



Total Casualties by Vehical type

 **203357**

 **20416**

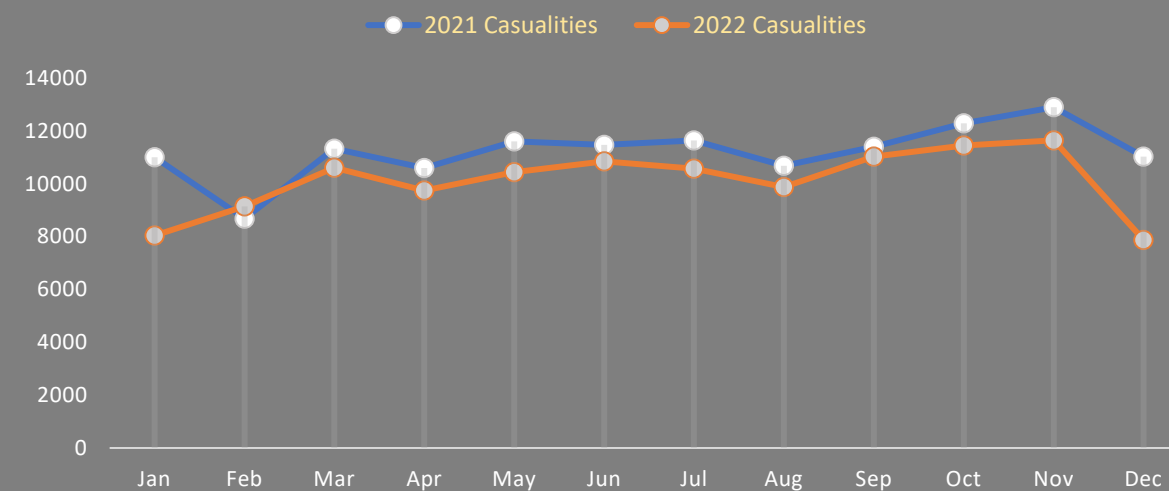
 **21218**

 **8135**

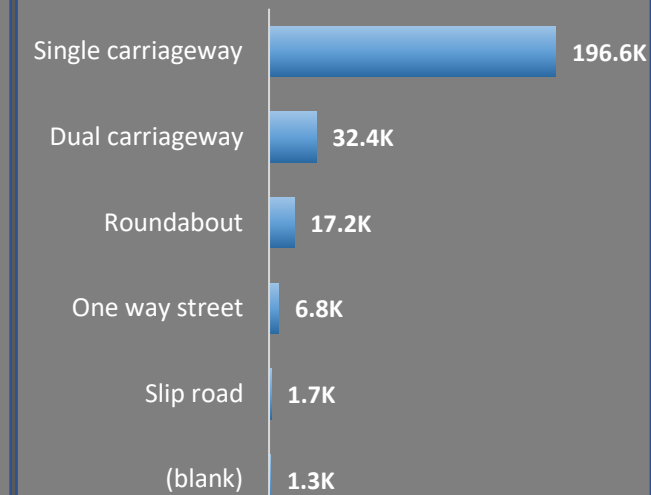
 **598**

 **2140**

CY Casualties vs PY Casualties Monthly Trend



Casualties by Road type



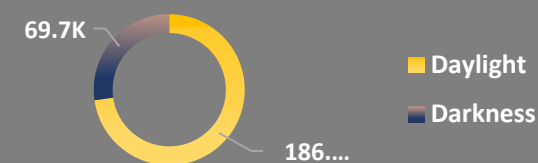
Casualties by Road Surface



Casualties by Location/Areas



Casualties by Light Condition



Filter Panel

Accident Date							
All Periods				QUARTERS			
2021		2022		2023			
Q3	Q4	Q1	Q2	Q3	Q4	Q1	Q2
<input type="checkbox"/>	<input type="checkbox"/>	<input type="checkbox"/>	<input type="checkbox"/>	<input type="checkbox"/>	<input type="checkbox"/>	<input type="checkbox"/>	<input type="checkbox"/>

Urban_or_Rural...

Rural
Urban