



Laura
Worthington

Funkydori

Regular · Bold



User's Guide

LAURAWORTHINGTONTYPE.COM

© LAURA WORTHINGTON TYPE





FONT FAQ

HOW TO INSTALL YOUR FONT

You will receive your files as a zipped folder. For instructions on how to unzip your folder, visit LauraWorthingtonType.com/faqs/.

Your font is available in two formats: TrueType Font file (.ttf) and OpenType Font file (.otf).

If you have a Mac® or newer Windows® computer, install the .otf file(s). If you have an older Windows computer, install the .ttf files. Install the font by double-clicking on the .ttf or .otf file. When the pop-up menu appears, click on Install font (Mac) or Install (Windows). Fonts may also be installed by dragging and dropping them into your system's font folder.

After installing your font, save a copy of the downloaded font files in a folder on your computer as a resource in case you want to re-install the font or transfer it to a new computer.

HOW TO INSERT SWASHES, ALTERNATES, AND ORNAMENTS

Some programs have a glyphs or symbol panel where the complete font including swashes and ornaments can be accessed and inserted directly. For programs that do not have a way to directly insert the swashes, the easiest method of putting in alternate swashes or symbols is by using either Character Map (Windows) or FontBook (Mac).

Character Map (Windows)

Character Map is a standard Windows utility and can be found in the Start Menu's accessories folder (Windows XP, Vista, 7) or in All Apps under Windows Accessories (Windows 8.1, 10). Character Map can also be found by searching for it by name.



Select your font from the drop-down menu. Character Map will show all available glyphs. To quickly find the swashes, change Group By to Unicode Subrange, and select Private Use Characters from the pop-up menu. Click on any swash and then copy and paste it into your document.

See the Character Map Video for a demonstration.

FontBook (Mac)

Font Book is a standard Mac utility program and can be found in Finder under the Go menu under Applications. Once FontBook is open, go to the View menu and select Repertoire. Click on User in the left panel and then select the font name to see all available swashes in the font. Click on any swash and then copy and paste it into your document.

See the Font Book Video for a demonstration.

LICENSING

Your font comes with a standard one-user license. This license covers one person with up to five workstations (laptop, desktop computer, etc.) connected to one printer or output device. For more

than one user and/or more than five workstations, please contact me at help@lauraworthington.com for a multi-user license.

This font is available for both personal and commercial use. For details on licensing, please visit my FAQ page at LauraWorthingtonType.com/faqs/.

FONT SUPPORT

Visit my FAQ page at LauraWorthingtonType.com/faqs/ for information on licensing, installation, and both general and software specific questions.

Contact me at help@lauraworthington.com and I will be happy to answer any questions.



You're
Lovely



Brown Sugar

Friendly Astral Greeting



Venus & Mars



Alright Tonight



“FunkyDori”

Like most children of the '70s, a young Laura Worthington rocked the rainbow-striped bellbottoms, decorated her room with black-light posters of unicorns, and watched The Electric Company on TV. Funkydori is her typographic homage to that groovy decade, updated for 21-st century designs.

Funkydori's bodacious letterforms can be further enhanced with extravagant swash capitals, alternates, and endings. Ornaments and tileable patterns are also included. 🌻



Hello!
Greetings
* *
and *
Salutations



Funkydori | Regular · Bold *Font Specifications*

CHARACTERS:

950 characters per weight

FONT FILES:

1 OpenType (.otf) file and 1 TrueType (.ttf) file

AVAILABLE:

LauraWorthingtonType.com

OPENTYPE FAQ:

To access swashes, alternates, ornaments,
and for any OpenType questions,
go to LauraWorthingtonType.com/faqs

ORIGINAL RELEASE:

April 2012



Standard Characters

A B C D E F G H I J K L M N O P

Q R S T U V W X Y Z

a b c d e f g h i j k l m n o p q r s t u v w x y z

0 1 2 3 4 5 6 7 8 9 ¹ ² ³ 1/4 1/2 3/4

! " # \$ % & ' () * , - . / : ; < > ? @ [\] ^ _ { | } ~ ¡ « »

¿ — — ‘ ’ , “ ” „ † ‡ • … ‹ › ¢ £ ¥ € f

OTHER CHARACTERS

“-” “^” “v” “u” “o” “~” “” “°” = + × ÷ - ± ∓ · ≈ ≠ ≤ ≥ |

Ω π § ª ° μ ¶ % / © ® ™ ∂ Δ Π Σ √ ∫ ◇

À Á Â Ã Ä Å Æ Ç Ĉ Ċ Đ
È É Ê Ë Ė ē ħ í į î ĵ ĳ Ĵ Ł Œ Š Ÿ Ź ź
Ó Ô Õ Ö Ø Œ Š š ſ ŧ ſ ù ú
û ü ů Ű Ų ų Ŷ ŷ Ž ž ƙ

à á â ã ä å æ ç ¢ ē ě ħ ē ì í î ï

ı ī ľ' ł ń ñ ñ ò ó ô õ ö ő ő ō ø œ ř ř ś š š ſ ß

ţ ţ' ù ú û ü ŭ ů ū ū̄ ŷ ý ź ż ʒ ʔ

Swashes / Alternates

■ **Standard Ligatures** fb fh fj fk fi fl

■ **Discretionary Ligatures** Th ci ct it lb lh lk ll si st

■ **Stylistic Alternates** A B C D E F G H I J
K L M N O P Q R S T U V W X Y Z

■ **Titling** A B C D E F G H I J K L

M N O P Q R S T U V W X Y

a c d e h i k l m n u x z

Swash/SS01 L Q Z a b c d e f g h j k
l m n o p r s t u v w y z

■ ■ *Beginning and Ending Forms* (see *Stylistic Sets*)

// *Uncategorized* t

Stylistic Sets

À Á Â Ã Ä Å à á â ã

SS01 SS02 SS03 SALT TITL SS01 SS02 SS03 TITL

ß Œ œ ƒ Ȣ Ȥ ȥ Ȧ ȧ Ȩ ȩ

SS01 SALT TITL SS01 SS02 SS03 SS04 SS05 SS06 SS11

Ŧ Ũ Ū Ƶ ƶ Ʒ ƈ ɸ ɹ

SS01 SALT TITL SS01 SS02 SS03 TITL DLIG DLIG

Đ Ɖ Ɗ Ɠ Ȧ Ȥ ȥ Ȧ ȧ

SS01 SALT TITL SS01 SS02 SS03 SS04 SS05 TITL

■ BEGINNING FORMS
 ■ ENDING FORMS
 ■ STANDARD LIGATURES (LIGA)

■ STYLISTIC ALTERNATES (SALT)
 ■ TITLING (TITL)
 ■ DISCRETIONARY LIGATURES (DLIG)



Œ œ TITL e e SS01 SS02 SS03 SS04 TITL

SS01 SALT TITL SS01 SS02 SS03 SS04 TITL

F F f fb fh fj fk fi fl

SALT TITL SS01 LIGA LIGA LIGA LIGA LIGA LIGA

g G G G G G G G TITL

SS01 SS02 SS03 SS04 SS05 SS06 SALT TITL

g g g g g g g g

SS01 SS02 SS03 SS04 SS05 SS06 SS07 SS08

■ BEGINNING FORMS
 ■ ENDING FORMS
 ■ STANDARD LIGATURES (LIGA)

■ STYLISTIC ALTERNATES (SALT)
 ■ TITLING (TITL)
 ■ DISCRETIONARY LIGATURES (DLIG)

SS01 SALT TITL SS01 SS02 SS03 SS04 SS05 SS06 SS07 SS08

SS09 SS10 SS11 TITL

SALT TITL TITL DLIG

SS01 SS02 SS03 SS04 SALT TITL

BEGINNING FORMS

ENDING FORMS


STANDARD LIGATURES (LIGA)

STYLISTIC ALTERNATES (SALT)

TITLING (TITL)

DISCRETIONARY LIGATURES (DLIG)





SS01 SS02 SS03 SS04 SS05 SS08



SS01 SALT TITL SS01 SS02 SS03 SS04 SS05



SS06 SS07 SS08 SS11 TITL



DLIG DLIG DLIG DLIG



SS01 SALT TITL SS01 SS02 SS03 SS04 SS05 SS06 SS11 TITL

■ BEGINNING FORMS
 ■ ENDING FORMS
 ■ STANDARD LIGATURES (LIGA)
 ■ STYLISTIC ALTERNATES (SALT)
 ■ TITLING (TITL)
 ■ DISCRETIONARY LIGATURES (DLIG)












SSO1 SSO2 SALT TITL SSO1 SSO2 SSO3 SSO4 SSO5 TITL
















SALT TITL SSO1 SSO2 SSO3 SSO4 SSO5 TITL





SALT TITL SSO1

SALT TITL SSO1 SSO2 SSO3 SSO4 SSO5 SSO8

 BEGINNING FORMS
  ENDING FORMS
  STANDARD LIGATURES (LIGA)

 STYLISTIC ALTERNATES (SALT)
  TITLING (TITL)
  DISCRETIONARY LIGATURES (DLIG)

TITL

SSO1

st

DLIG

10

//

STANDARD LIGATURES (LIGA)

DISCRETIONARY LIGATURES (DLIG)








SALT TITL SSO1 SSO3 SSO4 TITL









SSO1 SALT TITL SSO1 SSO2 SSO3 SSO4








SSO1 SALT TITL SSO1 SSO2 SSO3





SSO1 TITL TITL

 BEGINNING FORMS

 ENDING FORMS

 STANDARD LIGATURES (LIGA)

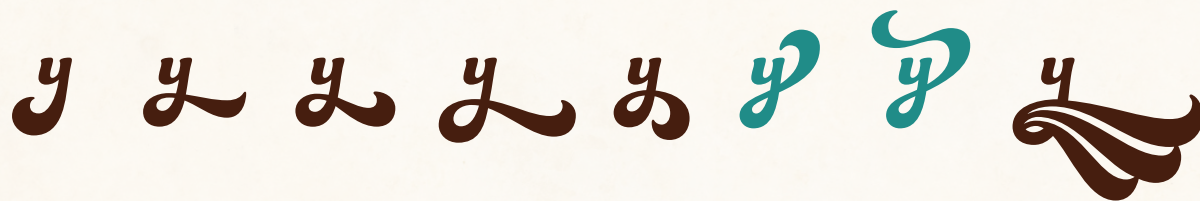
 STYLISTIC ALTERNATES (SALT)

 TITLING (TITL)

 DISCRETIONARY LIGATURES (DLIG)



SSO1 SSO2 SSO3 SSO4 SALT TITL



SSO1 SSO2 SSO3 SSO4 SSO5 SSO6 SSO7 SSO8



SSO1 SALT TITL SSO1 SSO2 SSO3 TITL

■ BEGINNING FORMS
 ■ ENDING FORMS
 ■ STANDARD LIGATURES (LIGA)

■ STYLISTIC ALTERNATES (SALT)
 ■ TITLING (TITL)
 ■ DISCRETIONARY LIGATURES (DLIG)

*An Octopus
from Connecticut
in the talkies*

STANDARD
CHARACTERS



*An Octopus
from Connecticut
in the talkies*



WITH SWASHES &
ALTERNATES



*An Octopus
from Connecticut
in the talkies*



 SWASH/SS01

 SS03

 SS04

 SS05

 SS06

 STYLISTIC ALTERNATES

 DISCRETIONARY LIGATURES

 TITLING



Ornaments



A



B



C



D



a



b



c



d



e



f



g



h



i



j




k



l



m



n



o



p



q



r





s



t



u



v



w



x




y




z



E




J



G



H




I



J



K



L