

Revenue

1.69bn

↑ 0.20%

RevPar

7.34K

↑ 0.20%

DSRN

2.53K

→ 0.00%

Occupancy %

57.79%

↑ 0.20%

ADR

12.70K

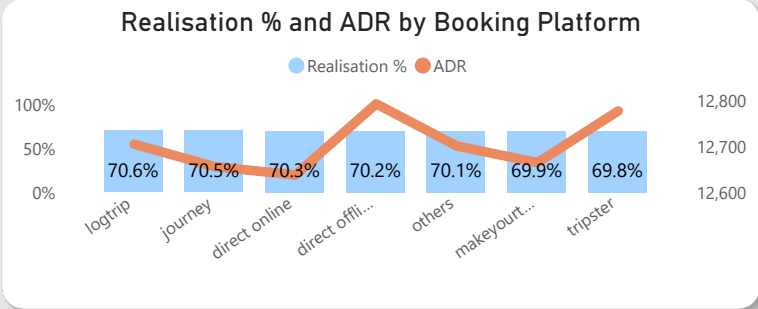
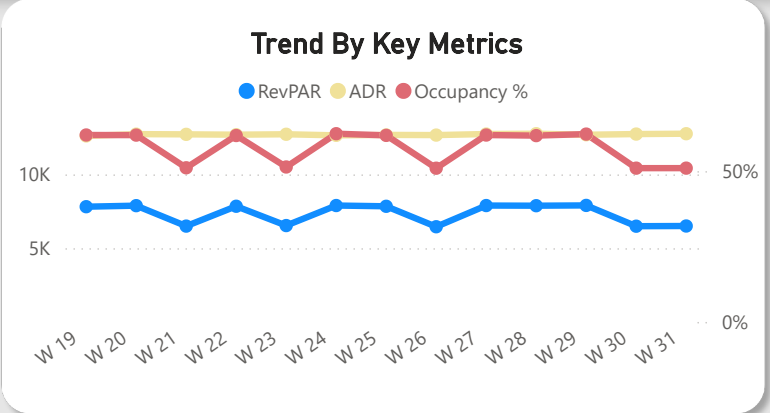
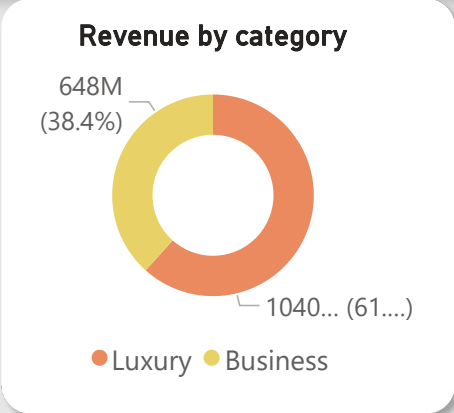
↑ 0.20%

Realisation %

70.1%

↑ 0.20%

Day Type	RevPAR	Occupancy %	ADR	Realisation %
Weekday	7,082.53	55.85%	12,682.41	69.9%
Weekend	7,971.63	62.64%	12,725.49	70.6%
Total	7,336.56	57.79%	12,695.75	70.1%



ID	Name	City	Reve nue	Total Booking s	RevPAR	Occup ancy %	ADR	DSRN	DBRN	DURN	Realisa tion %	Cancell ation %	Stars
16559	Atliq Exotica	Mumbai	117M	7251	10,629	65.85%	16,141	121.00	79.68	56.09	70.4%	24.63%	4.32
18562	Atliq Bay	Hyderabad	68M	7246	6,216	65.81%	9,446	121.00	79.63	55.90	70.2%	24.68%	4.31
16563	Atliq Palace	Delhi	88M	7054	8,269	66.25%	12,480	117.00	77.52	54.27	70.0%	25.19%	4.27
18560	Atliq City	Hyderabad	60M	6553	6,068	66.07%	9,185	109.00	72.01	51.07	70.9%	24.13%	4.26
18561	Atliq Blu	Hyderabad	55M	6374	5,679	65.46%	8,676	107.00	70.04	49.29	70.4%	24.27%	4.25
17563	Atliq Palace	Mumbai	100M	6259	10,592	66.13%	16,016	104.00	68.78	48.60	70.7%	24.38%	4.29
17559	Atliq Exotica	Mumbai	93M	6074	10,107	66.09%	15,293	101.00	66.75	47.26	70.8%	24.04%	4.32
17560	Atliq City	Mumbai	87M	5940	7,763	53.07%	14,629	123.00	65.27	45.37	69.5%	25.12%	3.04
Total			1688M	132939	7,337	57.79%	12,696	2,528.00	1,460.87	1,024.64	70.1%	24.84%	3.62