
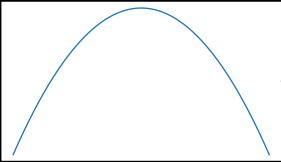
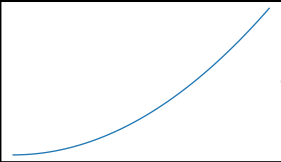


Number of new infections per serial interval	Sampling	Inference Parameter (n)	AUROC Beneficial	AUROC Deleterious
	Finite	Time-Varying	0.832	0.779
		<b>Constant</b>	<b>0.937</b>	<b>0.881</b>
	Perfect	<b>Time-Varying</b>	<b>0.999</b>	<b>0.992</b>
		Constant	0.973	0.940
	Finite	Time-Varying	0.873	0.821
		<b>Constant</b>	<b>0.944</b>	<b>0.882</b>
	Perfect	<b>Time-Varying</b>	<b>1.0</b>	<b>0.999</b>
		Constant	0.986	0.950
	Finite	Time-Varying	0.798	0.736
		<b>Constant</b>	<b>0.873</b>	<b>0.824</b>
	Perfect	<b>Time-Varying</b>	<b>0.981</b>	<b>0.935</b>
		Constant	0.905	0.863