

Overall Response Time Summary

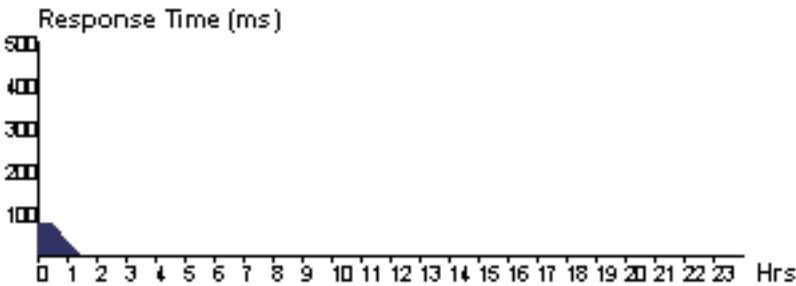
	Avg (ms)	Min (ms)	Max (ms)
Overall response time:	233.86	41.35	641.26
Data Center processing time:	14.46	0.29	50.20

Response Time by Region

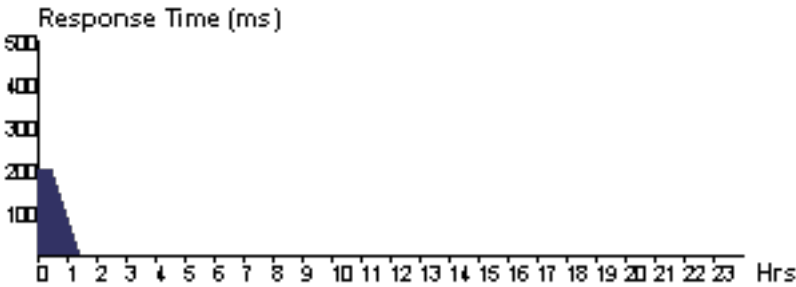
Userbase	Avg (ms)	Min (ms)	Max (ms)
UB1	79.55	41.35	108.10
UB2	202.02	162.25	251.39
UB3	303.71	236.53	379.23
UB4	502.58	384.81	632.26
UB5	502.77	400.93	641.26
UB6	201.68	161.47	242.94

User Base Hourly Response Times

UB1

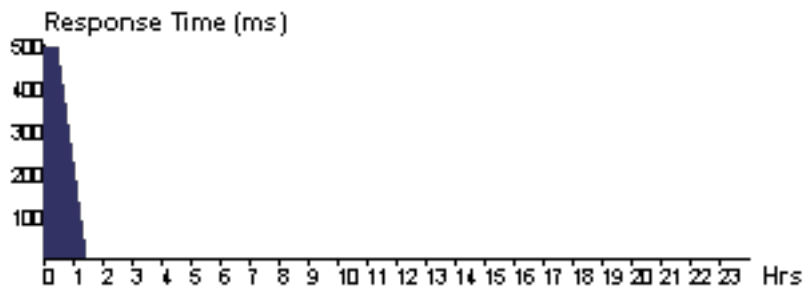
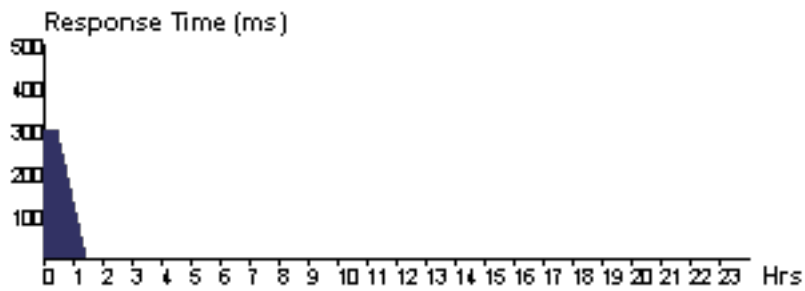


UB2

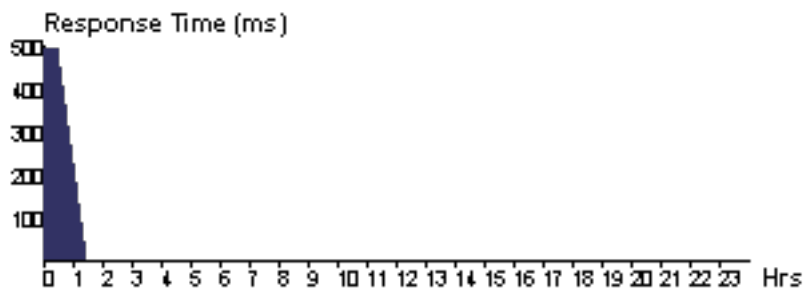


UB3

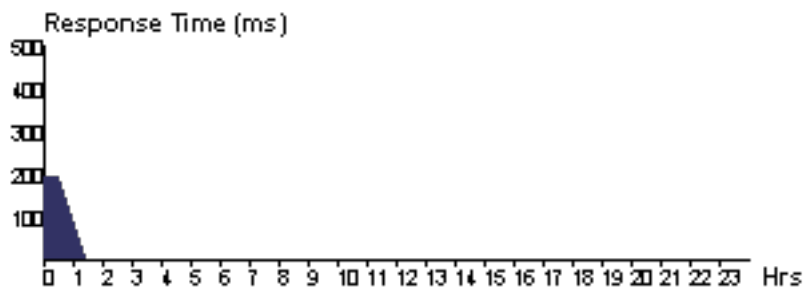
UB4



UB5



UB6



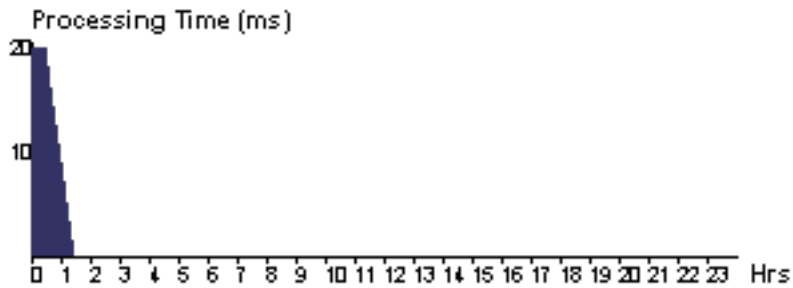
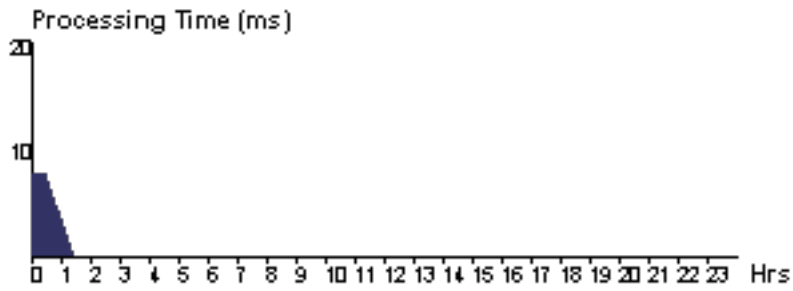
Data Center Request Servicing Times

Data Center	Avg (ms)	Min (ms)	Max (ms)
DC1	8.47	0.29	22.88
DC2	20.45	0.62	50.20

Data Center Hourly Average Processing Times

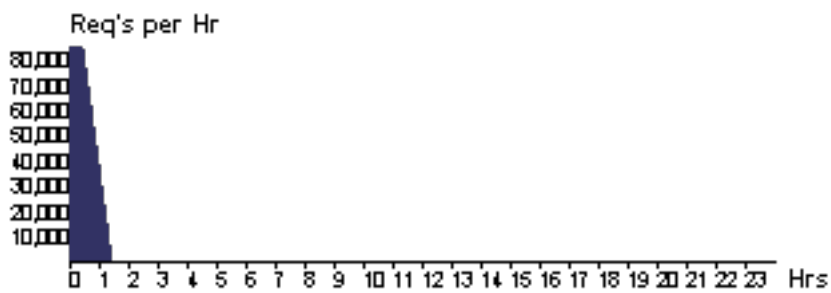
DC1

DC2

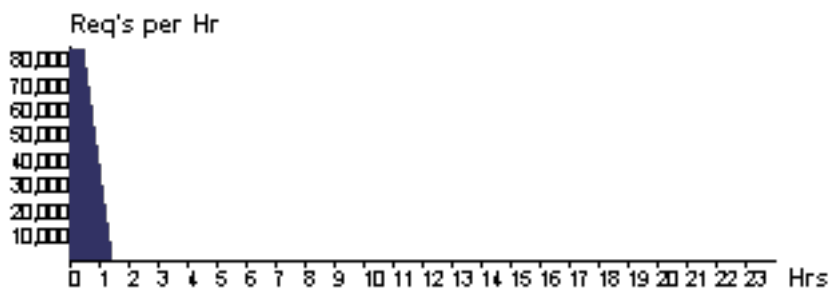


Data Center Hourly Loading

DC1



DC2



Cost

Total Virtual Machine Cost (\$):	0.08
Total Data Transfer Cost (\$):	1.78
Grand Total: (\$)	1.87

Data Center	VM Cost \$	Data Transfer Cost \$	Total \$
DC2	0.04	0.89	0.93

DC1	0.04	0.89	0.93
-----	------	------	------