

Front title

Img 5

Centered

Right

Left

Img 1

There is text.

This will overflow into two lines. This will overflow into two lines.

This will overflow into two lines. This will overflow into two lines.

Img 2

Amsterdam - Baltimore - Casablanca - Danemark -
Edison -
Florida - Gallipoli - Havanna - Italia - Jerusalem

Img 3

Img 4

2



Img 5



Img 6

<Shift-Enter>

Lorem ipsum dolores Calibri 16

Next **Line Bodoni 16 & 24**

Third Line Stafford 16

4. *Line Script 16*

Blue Red Green White Black

Blue Red White Green Black

Blue Red Green Orange Black

<Enter>

Lorem ipsum dolores Calibri 16

Next **Line Bodoni 16 & 24**

Third Line Stafford 16

4. *Line Script 16*

Blue Red Green White Black

Blue Red White Green Black

Blue Red Green Orange Black

<Shift-Enter>

| | | | some tabs

123 2. Column

456 Zweite Spalte

<Enter>

| | | | some tabs

123 2. Column

456 Zweite Spalte

Enter **red**,
tabbed green
And **larger**
And smaller again
Bodoni **bold italic**,
underlined **red** all

S-Enter **red**,
tabbed green
and **larger**
and smaller again
Bodoni **bold italic**,
underlined **red** all

**Some largish text
followed by a blank
line**

Issue 120 missing text. When we
reached the site it was fully
booked

**Then some smaller text
over several lines**

XXXXXXXXXXXXXXXXXX

Original issue 45 smiley. .

3 more from Segoe UI Symbol. ' ' and then ...
3 from Segoe UI Symbol in same size font ' '

3 more from Segoe UI Symbol. ' ' and then ...
3 from Segoe UI Symbol in larger font ' '




A gray image, itself with a blue
border, then with added red border
to the image in Cewe editor

kk centred text with border gg

kk centred single
text over multiple
lines with border gg

A grey image, itself with a blue
border, then with added red
border to the image in Cewe
editor

Text with
partially
transparent
background



Non transparent
yellow triangle
above here, id
121605

55% transparent
color clip above
here, id 63488, a
downloaded
color clip

30% transparent
color clip above
here, id 63504, a
standard color
clip



A recolored
clipart
arrow,
id 121285



White clipart in the back, down-loaded frame
(passepartout) id 125186 on a snow picture.
This shows that at least one instance of issue 55
now seems to work!
<https://github.com/bash0/cewe2pdf/issues/55>

Oma Edith ist zu Besuch um ihren Mio
endlich in die Arme zu schließen

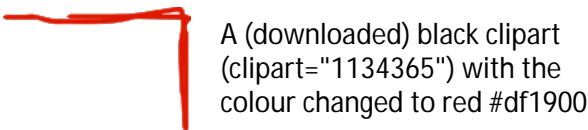
The FranklinGothic problem: The CEWE FG fonts are (a) badly formed (all of them have the same full font name) and (b) CEWE does not supply an FG italic font! This resulted in our generated pdf inexplicably using FG bold italic where it should have used FG bold. I suspect an issue in the reportlabs font management. The "fix" is some improvement of loading of the fonts in our code (including better diagnostics) and to define the FranklinGothic font family by hand in cewe2pdf.ini, using the Windows FG italic font to take the place of the missing CEWE FG italic. But don't ask me why that fixes it. <https://github.com/bash0/cewe2pdf/issues/128>

| | |
|------------------------------|---------------------------------|
| FG Normal | Arial |
| FG Bold | Arial Bold |
| <i>FG Italic</i> | <i>Arial Italic</i> |
| <i>FG Bold Italic</i> | <i>Arial Bold Italic</i> |
| <i>Balloon Caps</i> | |
| <i>Harlow Solid Italic</i> | |


The whole issue of "incomplete" font families is not clear. CEWE manages a full set of four from the single pecita.ttf font file, as shown below, while our code needs separate files for the four weights!

Peci ta Book
Peci ta Book bold
Peci ta Book I talic
Peci ta Book Bold I talic

<https://github.com/bash0/cewe2pdf/issues/85>



A (downloaded) black clipart (clipart="1134365") with the colour changed to red #df1900



A black clipart (clipart="129188") 14466-CLIP-EMBOSS-GD.xml with the colour changed to turquoise #54ddff. Tricky because fill is set to none and stroke is not set

The OpenType font .otf file problem: CEWE provides some fonts in OpenType files that we cannot handle. We try to fix that with a one-time conversion to ttf files. Here are some tests <https://github.com/bash0/cewe2pdf/issues/133>

CEWE Head
CEWE Head Italic
CEWE Head Bold
CEWE Head Bold Italic

<https://github.com/bash0/cewe2pdf/issues/153>

This is the Crafty Girls font, downloaded from fonts.google.com. Does it get the right line spacing? Also when an explicit new line is used?

This is on page 26.

This is the last page that can be used.

Img 6