

Basit Faisal
2021126

Payment Mode

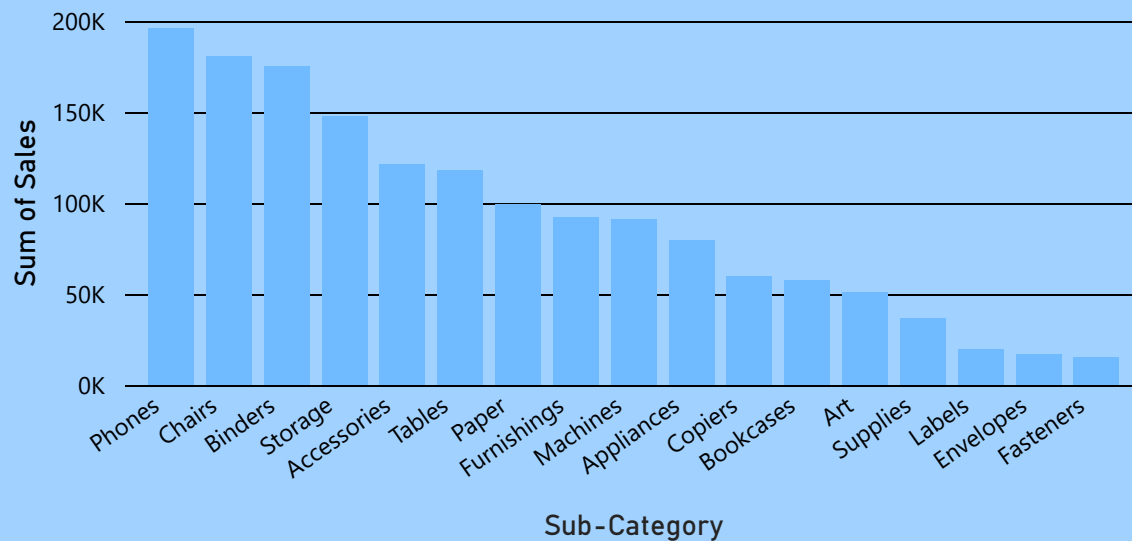
Select all

Cards

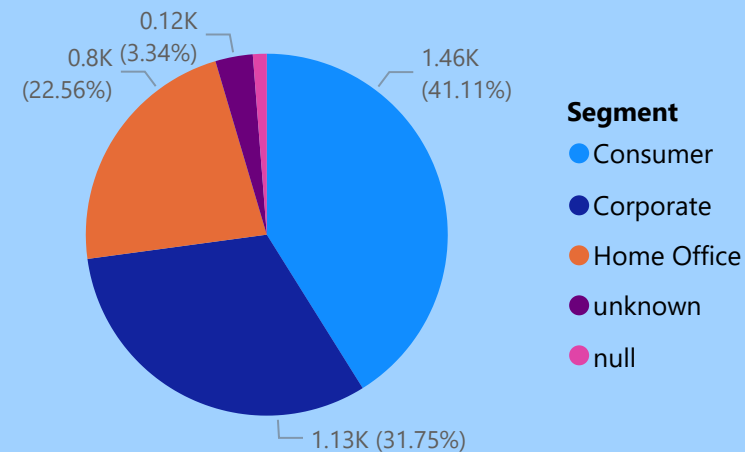
COD

Online

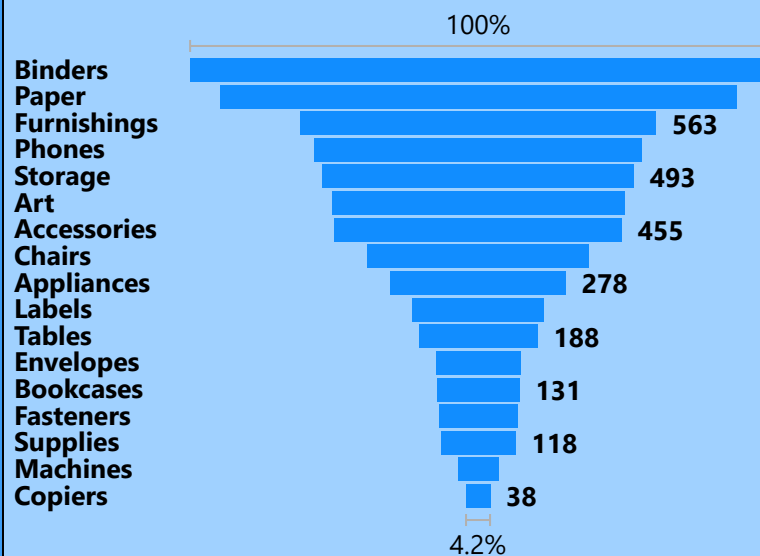
Sales Across Subcategories



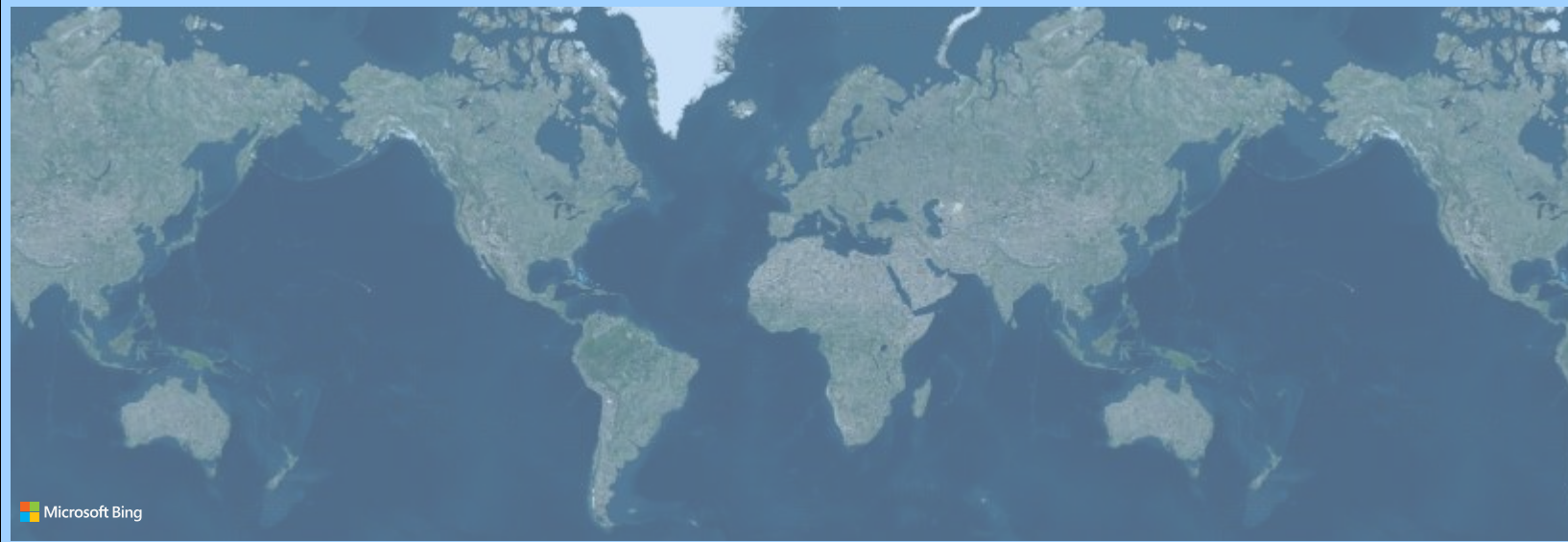
Count of Product ID by Segment



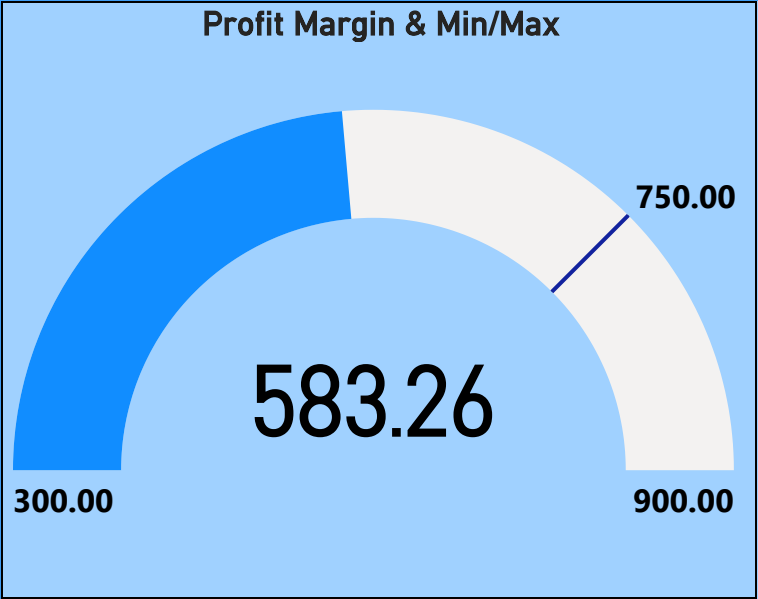
Hierarchical Data of Product By Subcategory



Customer Locations



Sales Status		High			Low			Total		
Category	Sum of Profit	Sum of Profit Margin	Sum of Sales	Sum of Profit	Sum of Profit Margin	Sum of Sales	Sum of Profit	Sum of Profit Margin	Sum of Sales	
[-] Furniture	10,716.04	7.01	141,270.72	-877.17	13.99	307,333.98	9,838.87	21.00	448,604.70	
Bookcases	1,941.91	1.42	19,908.58	-2,284.80	-13.74	37,669.11	-342.89	-12.32	57,577.69	
Chairs	7,295.75	4.66	59,505.97	5,972.13	10.48	121,201.37	13,267.87	15.14	180,707.33	
Furnishings	855.38	0.76	9,157.44	7,063.94	50.41	83,084.39	7,919.32	51.17	92,241.83	
Tables	622.99	0.17	52,698.74	-11,628.43	-33.16	65,379.12	-11,005.44	-32.99	118,077.86	
[+] Office Supplies	22,701.90	9.24	167,408.40	51,236.35	376.45	471,920.07	73,938.25	385.69	639,328.47	
[+] Technology	48,762.33	21.05	223,441.35	41,164.94	155.52	244,632.37	89,927.27	176.57	468,073.72	
Total	82,180.27	37.30	532,120.47	91,524.12	545.96	1,023,886.42	173,704.39	583.26	1,556,006.89	



Payment Mode ▼

All ▼

Customer Name

Aaron