

Credit Card Transaction Report

Revenue
55.3M

Amount
44.5M

Total Interest
7.84M

Count
655.7K

card_category	Sum of Revenue	Sum of total_trans_amt	Sum of interest_earned
Silver	5586332	4586746	812,081.28
Platinum	1135608	953314	161,629.05
Gold	2454072	2024078	373,784.16
Blue	46139398	36957875	6,495,887.74
Total	55315410	44522013	7,843,382.23

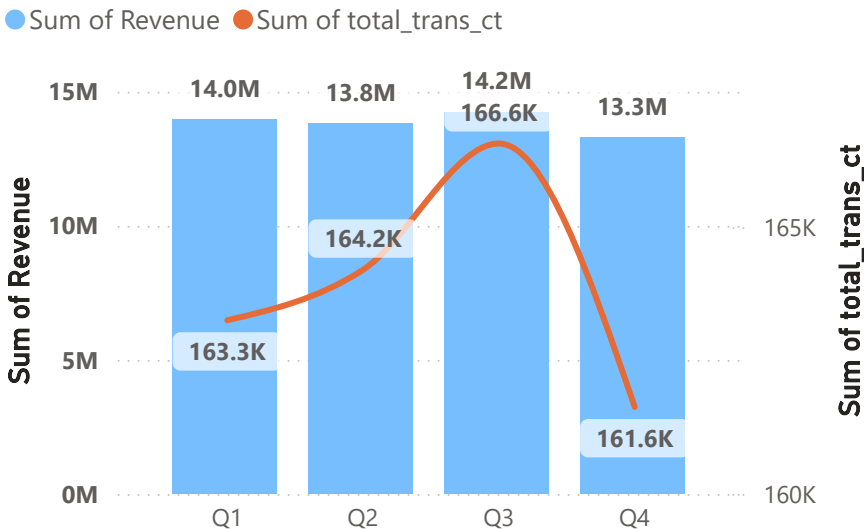
Q4

Q3

Q2

Q1

QTR Revenue and Total_trans_ct



week_start_date

All

F

M

Silver

Blue

Gold

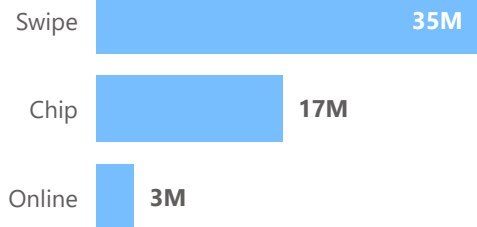
Platinum

Medium

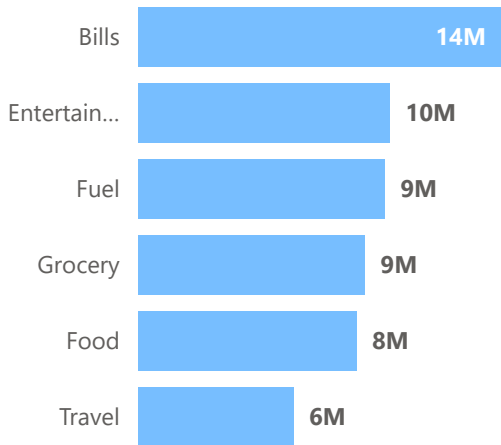
Low

High

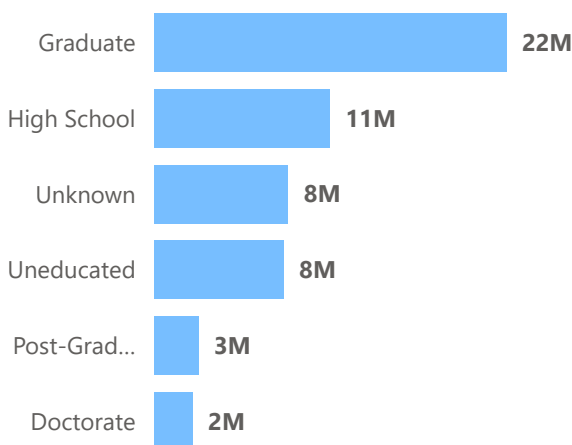
Revenue by Card Category



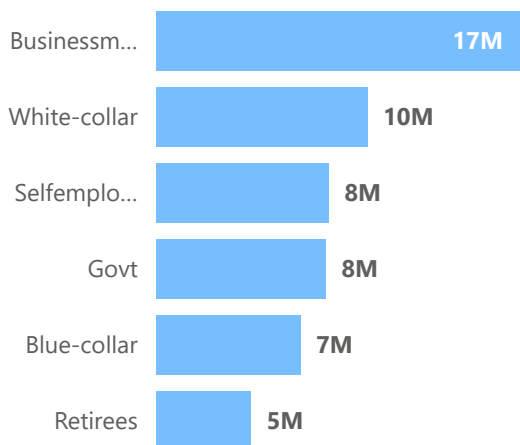
Revenue by Expenditure Type



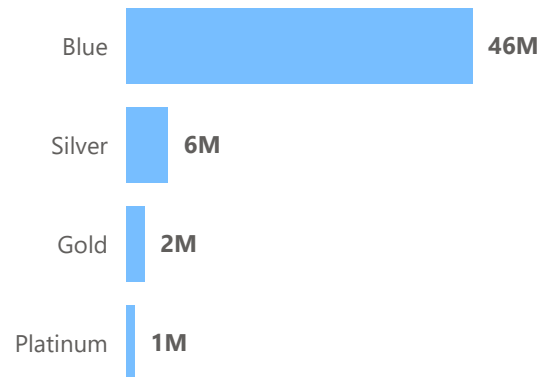
Revenue by Education Level



Revenue by Customer Job



Revenue by Card Category



Credit Card Customer Report

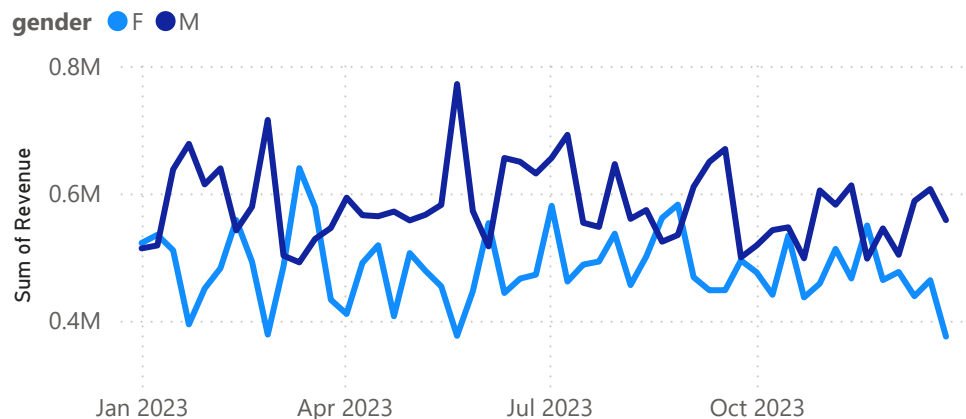
Revenue
55.3M

Income
576M

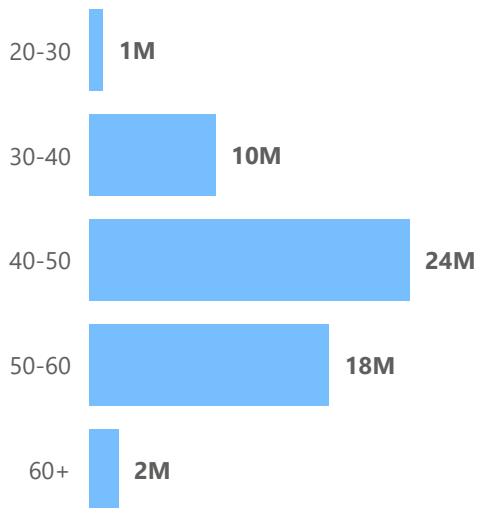
Total Interest
7.84M

CSS
3.19

Revenue by Week



Revenue by Age Group



week_start_date

All

Swipe

Online

Chip

Silver

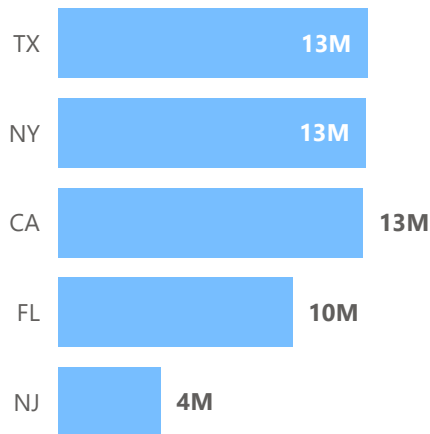
Blue

Gold

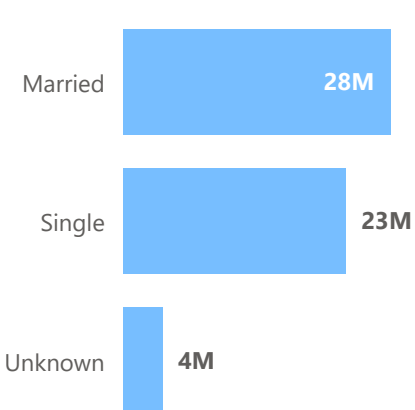
Platinum

customer_job	Sum of Revenue	Sum of income	Sum of interest_earned
Blue-collar	6904279	72262158	952,800.57
Businessman	17387832	186959919	2,539,390.31
Govt	8111701	88773989	1,160,016.37
Retirees	4535184	48675030	630,359.24
Selfemployeed	8261758	75313288	1,119,741.81
White-collar	10114656	103930055	1,441,073.93
Total	55315410	575914439	7,843,382.23

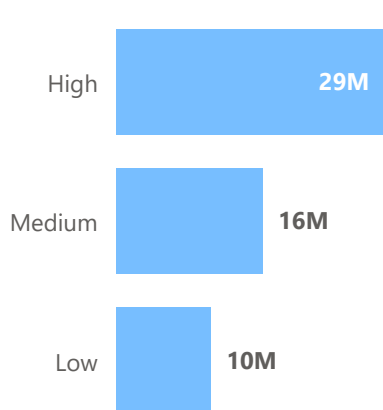
Revenue of Top 5 States



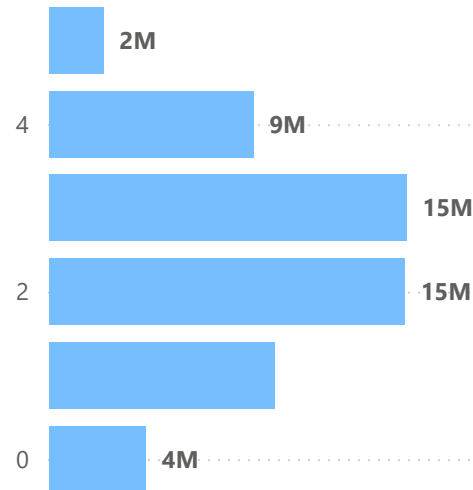
Revenue by Marital Status



Revenue by Income Group



Revenue by Dependents



Revenue by Education

