

Online Sales Transactions



Google Developer Groups
On Campus

Filters

product_category

▼

All

▼

city

▼

All

▼

product_name

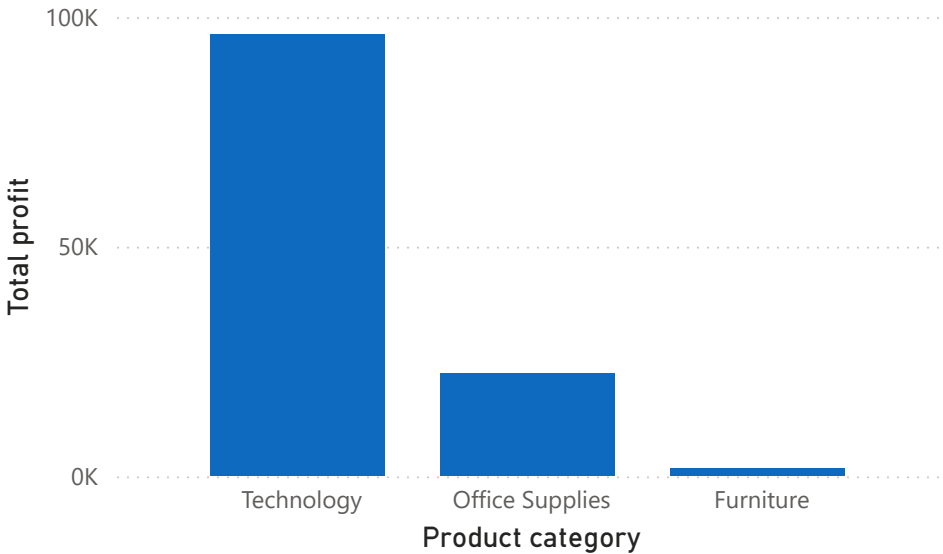
▼

All

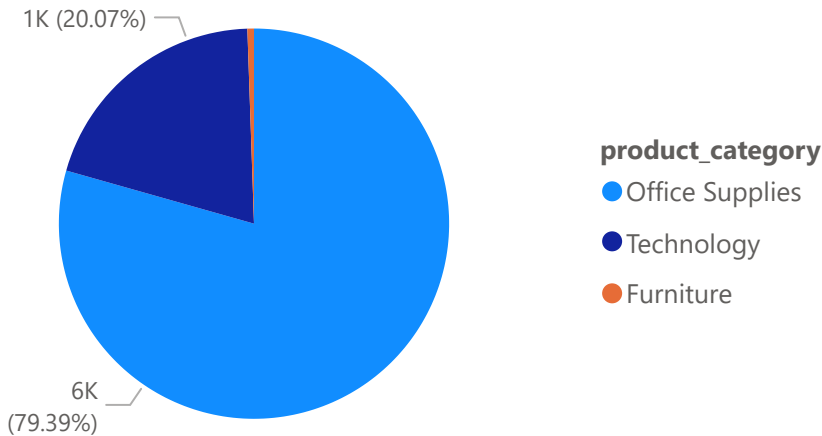
▼

Total Profit	Retail Price	Cost price	Shipping price
120.3K	14.0K	7.36K	1.86K

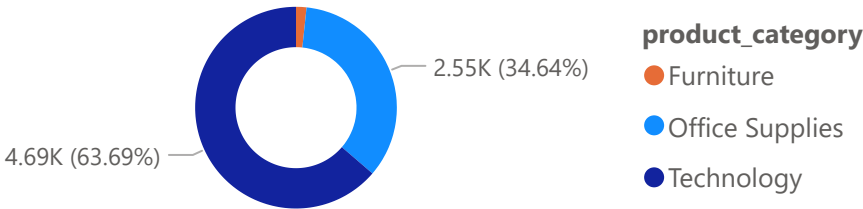
Total profit by Product Category



Sum of order_quantity by product_category



Sum of cost_price by product_category



city	Sum of retail_price	Sum of shipping_price	Sum of cost_price
Melbourne	2,359.77	364.68	1,185.25
Sydney	11,655.52	1,498.74	6,173.94
Total	14,015.29	1,863.42	7,359.19

Online Sales Transactions



Google Developer Groups
On Campus

Total of profit

120.3K

Sum of order

7355

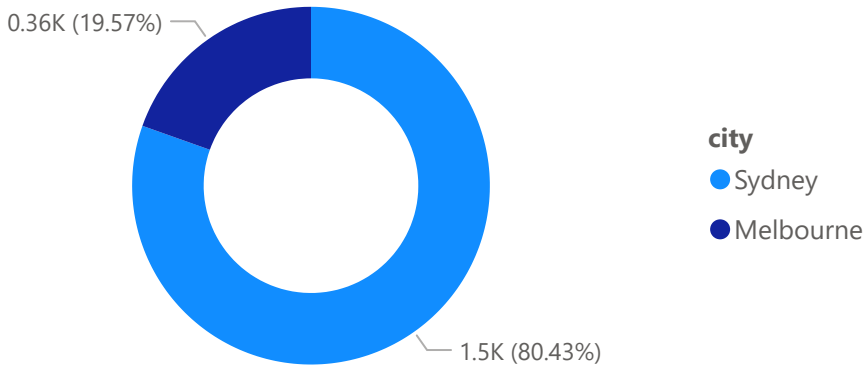
Shipping price

1.9K

city



Cost of shipping



city	Sum of shipping_price
Sydney	1,498.74
Melbourne	364.68
Total	1,863.42

Online Sales Transactions



Google Developer Groups
On Campus

Total Profit

120.3K

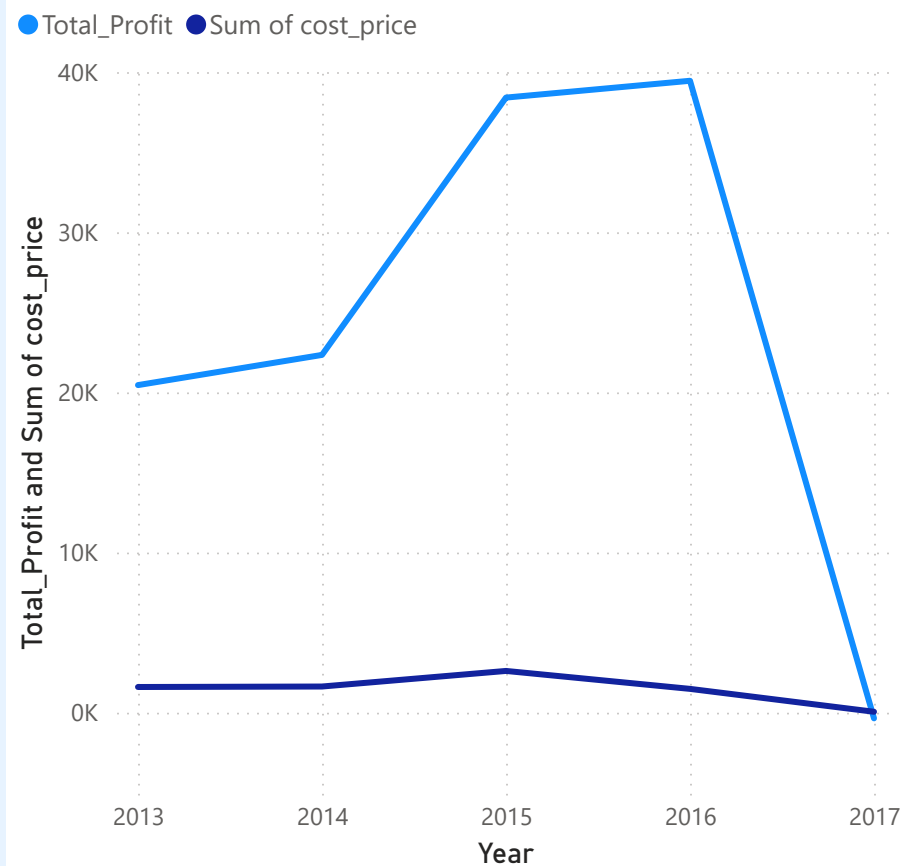
Cost price

7.36K

Retail Price

14.0K

Total_Profit and Sum of cost_price by Year



Count of city by Year

