

**[BB-27] [Name discrepancy between "My Trackers" and profile name](#)** Created: 05/Jun/22 Updated:

28/Jun/22 Resolved: 28/Jun/22

<b>Status:</b>	Done
<b>Project:</b>	<a href="#">Bianca Brandea</a>
<b>Components:</b>	None
<b>Affects versions:</b>	None
<b>Fix versions:</b>	<a href="#">Project Release</a>

<b>Type:</b>	Bug	<b>Priority:</b>	High
<b>Reporter:</b>	<a href="#">TestareManuala11</a>	<b>Assignee:</b>	Unassigned
<b>Resolution:</b>	Done	<b>Votes:</b>	0
<b>Labels:</b>	None		
<b>Remaining Estimate:</b>	Not Specified		
<b>Time Spent:</b>	Not Specified		
<b>Original estimate:</b>	Not Specified		

<b>Attachments:</b>	 name discrepancy.jpg
<b>Issue links:</b>	<b>Blocks</b>
	is blocked by <a href="#">BB-16</a> As a user I need to define a KPI for ... Done

**Description**

Steps to reproduce:

1. Select the "Performance" option from the menu.
2. Select the "My Trackers" tab.
3. The name displayed under the "Employee" column is not the same as the name displayed after the "Welcome" text from the upper right side of the screen.


Expected result: The name of the employee should be the same on both sections on the page.

Actual result: The name of the employee is changed automatically in the "My Trackers" tab.

**[BB-20] [The "Remove" button is displayed incompletely when browser's window is shrunk](#)** Created: 04/Jun/22 Updated: 28/Jun/22 Resolved: 28/Jun/22

Status:	Done
Project:	<a href="#">Bianca Brandea</a>
Components:	None
Affects versions:	None
Fix versions:	<a href="#">Project Release</a>

Type:	Bug	Priority:	Medium
Reporter:	<a href="#">TestareManuala11</a>	Assignee:	Unassigned
Resolution:	Done	Votes:	0
Labels:	None		
Remaining Estimate:	Not Specified		
Time Spent:	Not Specified		
Original estimate:	Not Specified		
Environment:	Google Chrome (version 102.0.5005.63)		

Attachments:	 remove.jpg
Issue links:	<b>Problem/Incident</b>
	causes <a href="#">BB-16</a> As a user I need to define a KPI for ... Done
	causes <a href="#">BB-23</a> Verify if performance trackers can be... Done
	causes <a href="#">BB-25</a> Verify if performance trackers can be... Done

### Description

Steps to reproduce:

1. Select the “Performance” option from the menu.
2. Select “Trackers” from the “Configure” drop-down menu.
3. Minimize the browser window.
4. Shrink the window to right and/or to the left.
5. The “Remove” button does not adapt to the window size changes, being displayed as “Remov” and not staying fixed in the middle of the button.


Expected result: The “Remove” button’s size and text should be automatically adjusted to the size of the window.

Actual result: The “Remove” button size and text do not adjust automatically when modifying the size of the window.

[BB-19] [Only the second words in list titles are written with capitals](#) Created: 04/Jun/22 Updated: 28/Jun/22 Resolved: 28/Jun/22

Status:	Done
Project:	<a href="#">Bianca Brandea</a>
Components:	None
Affects versions:	None
Fix versions:	<a href="#">Project Release</a>

Type:	Bug	Priority:	Medium
Reporter:	<a href="#">TestareManuala11</a>	Assignee:	Unassigned
Resolution:	Done	Votes:	0
Labels:	None		
Remaining Estimate:	Not Specified		
Time Spent:	Not Specified		
Original estimate:	Not Specified		

Attachments:	 script bug.jpg
Issue links:	<b>Relates</b>
	relates to <a href="#">BB-16</a> As a user I need to define a KPI for ... Done

#### Description

Steps to reproduce:

1. Select the “Performance” option from the menu.
2. Select “Trackers” from the “Configure” drop-down menu.
3. The lists' titles are displayed as “available Reviewers” and “added Reviewers”.


Expected result: Every word in titles should start with capital letters.

Actual result: Some words from titles do not start with capital letters.

[BB-18] [Login credentials are invalid](#) Created: 04/Jun/22 Updated: 28/Jun/22 Resolved: 28/Jun/22

Status:	Done
Project:	<a href="#">Bianca Brandea</a>
Components:	None
Affects versions:	None
Fix versions:	<a href="#">Project Release</a>

Type:	Bug	Priority:	High
Reporter:	<a href="#">TestareManuala11</a>	Assignee:	Unassigned
Resolution:	Done	Votes:	0
Labels:	None		
Remaining Estimate:	Not Specified		
Time Spent:	Not Specified		
Original estimate:	Not Specified		

Attachments:	 OrangeHRM – Google Chrome 2022-06-04 23-52-53.mp4
Issue links:	<b>Blocks</b>
	blocks <a href="#">BB-16</a> As a user I need to define a KPI for ... Done

#### Description

Steps to reproduce:

1. Access the application link: <https://opensource-demo.orangehrmlive.com/>
2. Add the recommended credetials: Username = Admin, Password = admin 123
3. The “Invalid credentials” message is displayed and the login process fails.


Expected result: You are successfully logged with the given credentials.

Actual result: The given credentials do not work.

**[BB-17] [Language is changed automatically to German when selecting the "KPIs" option from the "Configure" menu](#)** Created: 20/May/22 Updated: 28/Jun/22 Resolved: 28/Jun/22

Status:	Done
Project:	<a href="#">Bianca Brandea</a>
Components:	None
Affects versions:	None
Fix versions:	<a href="#">Project Release</a>

Type:	Bug	Priority:	High
Reporter:	<a href="#">TestareManuala11</a>	Assignee:	Unassigned
Resolution:	Done	Votes:	0
Labels:	None		
Remaining Estimate:	Not Specified		
Time Spent:	Not Specified		
Original estimate:	Not Specified		

Attachments:	 OrangeHRM – Google Chrome 2022-05-20 19-55-56.mp4		
Issue links:	<b>Blocks</b>		
	blocks	<a href="#">BB-16</a> As a user I need to define a KPI for ...	Done

**Description**

Steps to reproduce:

1. Select the “Performance” option from the menu
2. Click “Add”.
3. The words on the entire page are displayed in German.

Expected result: The language of the page remains English.

Actual result: The language of the page is switched automatically to German.

[BB-46] [Verify that user can cancel action when no field was filled in](#) Created: 28/Jun/22 Updated:

28/Jun/22 Resolved: 28/Jun/22

Status:	Done
Project:	<a href="#">Bianca Brandea</a>
Components:	None
Affects versions:	None
Fix versions:	<a href="#">Project Release</a>

Type:	Test	Priority:	Medium
Reporter:	<a href="#">TestareManuala11</a>	Assignee:	Unassigned
Resolution:	Done	Votes:	0
Labels:	None		
Remaining Estimate:	Not Specified		
Time Spent:	Not Specified		
Original estimate:	Not Specified		

Issue links:	Relates		
	relates to	<a href="#">BB-16</a> As a user I need to define a KPI for ...	Done
	relates to	<a href="#">BB-28</a> Verify if KPIs can be added	Done
	relates to	<a href="#">BB-45</a> Verify that user cannot save action w...	Done

BB-46



-	-	✱ Test Step	✱ Test Data	✱ Test Result	✱ Attachments	Action
::	1	Go to the "KPIs" section in the "Configure" menu under the "Performance" tab.	<a href="https://opensource-demo.orangehrmlive.com/index.php/performance/searchKpi">https://opensource-demo.orangehrmlive.com/index.php/performance/searchKpi</a>	The KPIs section is displayed successfully.	0 attached +	
::	2	Press the "Add" button from the "Key Performance Indicators for Job Title" section.		The "Key Performance Indicator" section is displayed successfully.	0 attached +	
::	3	Press the "Cancel" button.		The "Key Performance Indicator" section is closed without any changes.	0 attached +	

[BB-45] [Verify that user cannot save action when no field was filled in](#) Created: 28/Jun/22 Updated:

28/Jun/22 Resolved: 28/Jun/22

Status:	Done
Project:	<a href="#">Bianca Brandea</a>
Components:	None
Affects versions:	None
Fix versions:	<a href="#">Project Release</a>

Type:	Test	Priority:	Medium
Reporter:	<a href="#">TestareManuala11</a>	Assignee:	Unassigned
Resolution:	Done	Votes:	0
Labels:	None		
Remaining Estimate:	Not Specified		
Time Spent:	Not Specified		
Original estimate:	Not Specified		

Issue links:	Relates		
	relates to	<a href="#">BB-46</a>	Verify that user can cancel action wh...
	relates to	<a href="#">BB-16</a>	As a user I need to define a KPI for ...
	relates to	<a href="#">BB-23</a>	Verify if performance trackers can be...
	relates to	<a href="#">BB-28</a>	Verify if KPIs can be added

BB-45

Gi

-	-	✱ Test Step	✱ Test Data	✱ Test Result	✱ Attachments	Action
::	1	Go to the "KPIs" section in the "Configure" menu under the "Performance" tab.	<a href="https://opensource-demo.orangehrmlive.com/index.php/performance/searchKpi">https://opensource-demo.orangehrmlive.com/index.php/performance/searchKpi</a>	The KPIs section is displayed successfully.	0 attached +	 
::	2	Press the "Add" button from the "Key Performance Indicators for Job Title" section.		The "Key Performance Indicator" section is displayed successfully.	0 attached +	 
::	3	Delete the default input from the "Minimum Rating" field.	"0"	The field is empty and the outline turns red with the "Required" message underneath.	0 attached +	 
::	4	Delete the default input from the "Minimum Rating" field.	"100"	The field is empty and the outline turns red with the "Required" message underneath.	0 attached +	 
::	5	Press the "Save" button.		The other two fields' outline turns red with the "Required" message underneath. The action is not saved.	0 attached +	 

**[BB-35] [Verify if the KPIs tab can be opened in 2 tabs in the same browser](#)** Created:











14/Jun/22 Updated: 28/Jun/22 Resolved: 28/Jun/22

<b>Status:</b>	Done
<b>Project:</b>	<a href="#">Bianca Brandea</a>
<b>Components:</b>	None
<b>Affects versions:</b>	None
<b>Fix versions:</b>	<a href="#">Project Release</a>

<b>Type:</b>	Test	<b>Priority:</b>	Medium
<b>Reporter:</b>	<a href="#">TestareManuala11</a>	<b>Assignee:</b>	Unassigned
<b>Resolution:</b>	Done	<b>Votes:</b>	0
<b>Labels:</b>	None		
<b>Remaining Estimate:</b>	Not Specified		
<b>Time Spent:</b>	Not Specified		
<b>Original estimate:</b>	Not Specified		

<b>Issue links:</b>	<b>Relates</b>
	relates to <a href="#">BB-16</a> As a user I need to define a KPI for ... Done

 BB-35 Giv

-	-	 Test Step	 Test Data	 Test Result	 Attachments	Action
⋮	1	Go to the "KPIs" section in the "Configure" menu under the "Performance" tab.	<a href="https://opensource-demo.orangehrmlive.com/index.php/performance/searchKpi">https://opensource-demo.orangehrmlive.com/index.php/performance/searchKpi</a>	The KPIs section is displayed successfully.	0 attached 	 
⋮	2	Repeat step 1 in a new tab in the same browser.		The KPIs section is displayed successfully in the new tab too.	0 attached 	 















Status:	Done
Project:	<a href="#">Bianca Brandea</a>
Components:	None
Affects versions:	None
Fix versions:	<a href="#">Project Release</a>

Type:	Test	Priority:	Medium
Reporter:	<a href="#">TestareManuala11</a>	Assignee:	Unassigned
Resolution:	Done	Votes:	0
Labels:	None		
Remaining Estimate:	Not Specified		
Time Spent:	Not Specified		
Original estimate:	Not Specified		

Issue links:	Relates			
	relates to	<a href="#">BB-16</a>	As a user I need to define a KPI for ...	Done
	relates to	<a href="#">BB-26</a>	Verify appearance in different browsers	Done

 BB-34



-	-	 Test Step	 Test Data	 Test Result	 Attachments	Action
	1	Go to the "KPIs" section in the "Configure" menu under the "Performance" tab.	<a href="https://opensource-demo.orangehrmlive.com/index.php/performance/searchKpi">https://opensource-demo.orangehrmlive.com/index.php/performance/searchKpi</a>	The KPIs section is displayed successfully.	0 attached 	 
	2	Hover on different spots of the displayed rows.		Each row turns grey when hovering it.	0 attached 	 

**[BB-33] [Verify if all KPIs can be selected](#)**

Created: 05/Jun/22 Updated: 28/Jun/22 Resolved: 28/Jun/22

<b>Status:</b>	Done
<b>Project:</b>	<a href="#">Bianca Brandea</a>
<b>Components:</b>	None
<b>Affects versions:</b>	None
<b>Fix versions:</b>	<a href="#">Project Release</a>

<b>Type:</b>	Test	<b>Priority:</b>	Medium
<b>Reporter:</b>	<a href="#">TestareManuala11</a>	<b>Assignee:</b>	Unassigned
<b>Resolution:</b>	Done	<b>Votes:</b>	0
<b>Labels:</b>	None		
<b>Remaining Estimate:</b>	Not Specified		
<b>Time Spent:</b>	Not Specified		
<b>Original estimate:</b>	Not Specified		

<b>Issue links:</b>	<b>Relates</b>			
	relates to	<a href="#">BB-16</a>	As a user I need to define a KPI for ...	Done
	relates to	<a href="#">BB-30</a>	Verify if multiple KPIs can be deleted	Done
	relates to	<a href="#">BB-31</a>	Verify if KPIs can be searched	Done

BB-33



-	-	* Test Step	* Test Data	* Test Result	* Attachments	Action
::	1	Go to the "KPIs" section in the "Configure" menu under the "Performance" tab.	<a href="https://opensource-demo.orangehrmlive.com/index.php/performance/searchKpi">https://opensource-demo.orangehrmlive.com/index.php/performance/searchKpi</a>	The KPIs section is displayed successfully.	0 attached +	
::	2	Tick the "select all" button in the "Key Performance Indicators for Job Title" section.		All the tick buttons corresponding to all the entries display a blue background and are therefore selected.	0 attached +	

[BB-32] [Verify if multiple KPIs were successfully deleted](#) Created: 05/Jun/22 Updated: 28/Jun/22 Resolved: 28/Jun/22

Status:	Done
Project:	<a href="#">Bianca Brandea</a>
Components:	None
Affects versions:	None
Fix versions:	<a href="#">Project Release</a>

Type:	Test	Priority:	Medium
Reporter:	<a href="#">TestareManuala11</a>	Assignee:	Unassigned
Resolution:	Done	Votes:	0
Labels:	None		
Remaining Estimate:	Not Specified		
Time Spent:	Not Specified		
Original estimate:	Not Specified		

Issue links:	Relates		
	relates to	<a href="#">BB-16</a>	As a user I need to define a KPI for ... Done
	relates to	<a href="#">BB-29</a>	Verify if KPIs can be deleted Done
	relates to	<a href="#">BB-30</a>	Verify if multiple KPIs can be deleted Done

BB-32



-	-	✱ Test Step	✱ Test Data	✱ Test Result	✱ Attachments	Action
::	1	Go to the "KPIs" section in the "Configure" menu under the "Performance" tab.	<a href="https://opensource-demo.orangehrmlive.com/index.php/performance/searchKpi">https://opensource-demo.orangehrmlive.com/index.php/performance/searchKpi</a>	The KPIs section is displayed successfully.	0 attached +	
::	2	Select an option from the "Job Title" drop-down menu.	"BTest"	The chosen job title is displayed successfully in the field.	0 attached +	
::	3	Press the "Search" button.		The "No Records Found" message is displayed in the "Key Performance Indicators for Job Title" section.	0 attached +	

**[BB-31] [Verify if KPIs can be searched](#)**

Created: 05/Jun/22 Updated: 28/Jun/22 Resolved: 28/Jun/22

<b>Status:</b>	Done
<b>Project:</b>	<a href="#">Bianca Brandea</a>
<b>Components:</b>	None
<b>Affects versions:</b>	None
<b>Fix versions:</b>	<a href="#">Project Release</a>

<b>Type:</b>	Test	<b>Priority:</b>	Medium
<b>Reporter:</b>	<a href="#">TestareManuala11</a>	<b>Assignee:</b>	Unassigned
<b>Resolution:</b>	Done	<b>Votes:</b>	0
<b>Labels:</b>	None		
<b>Remaining Estimate:</b>	Not Specified		
<b>Time Spent:</b>	Not Specified		
<b>Original estimate:</b>	Not Specified		

<b>Issue links:</b>	<b>Relates</b>			
	relates to	<a href="#">BB-33</a>	Verify if all KPIs can be selected	Done
	relates to	<a href="#">BB-16</a>	As a user I need to define a KPI for ...	Done
	relates to	<a href="#">BB-29</a>	Verify if KPIs can be deleted	Done
	relates to	<a href="#">BB-30</a>	Verify if multiple KPIs can be deleted	Done

BB-31

Giv

-	-	✱ Test Step	✱ Test Data	✱ Test Result	✱ Attachments	Action
⋮	1	Go to the "KPIs" section in the "Configure" menu under the "Performance" tab.	<a href="https://opensource-demo.orangehrmlive.com/index.php/performance/searchKpi">https://opensource-demo.orangehrmlive.com/index.php/performance/searchKpi</a>	The KPIs section is displayed successfully.	0 attached +	
⋮	2	Select an option from the "Job Title" drop-down menu.	"BTest"	The chosen job title is displayed successfully in the field.	0 attached +	
⋮	3	Press the "Search" button.		Only entries with the "BTest" job title are displayed in the "Key Performance Indicators for Job Title" section,	0 attached +	

[BB-30] [Verify if multiple KPIs can be deleted](#) Created: 05/Jun/22 Updated: 28/Jun/22 Resolved: 28/Jun/22

Status:	Done
Project:	<a href="#">Bianca Brandea</a>
Components:	None
Affects versions:	None
Fix versions:	<a href="#">Project Release</a>

Type:	Test	Priority:	Medium
Reporter:	<a href="#">TestareManuala11</a>	Assignee:	Unassigned
Resolution:	Done	Votes:	0
Labels:	None		
Remaining Estimate:	Not Specified		
Time Spent:	Not Specified		
Original estimate:	Not Specified		

Issue links:	Relates		
	relates to	<a href="#">BB-31</a>	Verify if KPIs can be searched Done
	relates to	<a href="#">BB-32</a>	Verify if multiple KPIs were successf... Done
	relates to	<a href="#">BB-33</a>	Verify if all KPIs can be selected Done
	relates to	<a href="#">BB-16</a>	As a user I need to define a KPI for ... Done
	relates to	<a href="#">BB-28</a>	Verify if KPIs can be added Done
	relates to	<a href="#">BB-29</a>	Verify if KPIs can be deleted Done

 BB-30  Gi

Test Details

Detail ▾

Add Step ▾

Columns ▾

-	-	✖ Test Step	✖ Test Data	✖ Test Result	✖ Attachments	Action
⋮	1	Go to the "KPIs" section in the "Configure" menu under the "Performance" tab.	<a href="https://opensource-demo.orangehrmlive.com/index.php/performance/searchKpi">https://opensource-demo.orangehrmlive.com/index.php/performance/searchKpi</a>	The KPIs section is displayed successfully.	0 attached <div>+</div>	<div><div></div><div></div></div>
⋮	2	Select the relevant job title from the drop-down menu.	"BTest"	Only the relevant entries are displayed in the "Key Performance Indicators for Job Title" section.	0 attached <div>+</div>	<div><div></div><div></div></div>
⋮	3	Tick the buttons corresponding to the KPIs you want to delete.	"1947testtt" "fgh5345!" "idkijustworkhere!"	The tick buttons display a blue background and the chosen KPIs are therefore selected.	0 attached <div>+</div>	<div><div></div><div></div></div>
⋮	4	Press the "Delete" button.		A pop-up is displayed with the message "Delete records?". The available buttons are "x" and "Cancel" for closing the message, and "OK" for confirmation.	0 attached <div>+</div>	<div><div></div><div></div></div>
⋮	5	Click the "Ok" button.		The "Successfully Deleted" message is displayed for approx. two seconds and the row is deleted	0 attached <div>+</div>	<div><div></div><div></div></div>

[BB-29] [Verify if KPIs can be deleted](#) Created: 05/Jun/22 Updated: 28/Jun/22 Resolved: 28/Jun/22

Status:	Done
Project:	<a href="#">Bianca Brandea</a>
Components:	None
Affects versions:	None
Fix versions:	<a href="#">Project Release</a>


Type:	Test	Priority:	Medium
Reporter:	<a href="#">TestareManuala11</a>	Assignee:	Unassigned
Resolution:	Done	Votes:	0
Labels:	None		
Remaining Estimate:	Not Specified		
Time Spent:	Not Specified		
Original estimate:	Not Specified		




Issue links:	Relates			
	relates to	<a href="#">BB-30</a>	Verify if multiple KPIs can be deleted	Done
	relates to	<a href="#">BB-31</a>	Verify if KPIs can be searched	Done
	relates to	<a href="#">BB-32</a>	Verify if multiple KPIs were successf...	Done
	relates to	<a href="#">BB-16</a>	As a user I need to define a KPI for ...	Done
	relates to	<a href="#">BB-28</a>	Verify if KPIs can be added	Done





















BB-29



Test Details

Detail 

 Add Step  Columns 

-	-	 Test Step	 Test Data	 Test Result	 Attachments	Action
	1	Go to the "KPIs" section in the "Configure" menu under the "Performance" tab.	<a href="https://opensource-demo.orangehrmlive.com/index.php/performance/searchKpi">https://opensource-demo.orangehrmlive.com/index.php/performance/searchKpi</a>	The KPIs section is displayed successfully.	0 attached 	 
	2	Tick the button corresponding to the KPI you want to delete.	"1947test"	The tick button displays a blue background and the chosen KPI is therefore selected.	0 attached 	 
	3	Press the "Delete" button.		A pop-up is displayed with the message "Delete records?". The available buttons are "x" and "Cancel" for closing the message, and "Ok" for confirmation.	0 attached 	 
	4	Click the "Ok" button.		The "Successfully Deleted" message is displayed for approx. two seconds and the row is deleted successfully indeed.	0 attached 	 

[BB-28] [Verify if KPIs can be added](#)

Created: 05/Jun/22 Updated: 28/Jun/22 Resolved: 28/Jun/22

Status:	Done
Project:	<a href="#">Bianca Brandea</a>
Components:	None
Affects versions:	None
Fix versions:	<a href="#">Project Release</a>

Type:	Test	Priority:	Medium
Reporter:	<a href="#">TestareManuala11</a>	Assignee:	Unassigned
Resolution:	Done	Votes:	0
Labels:	None		
Remaining Estimate:	Not Specified		
Time Spent:	Not Specified		
Original estimate:	Not Specified		

Issue links:	Relates
	relates to <a href="#">BB-29</a> Verify if KPIs can be deleted Done
	relates to <a href="#">BB-30</a> Verify if multiple KPIs can be deleted Done
	relates to <a href="#">BB-45</a> Verify that user cannot save action w... Done
	relates to <a href="#">BB-46</a> Verify that user can cancel action wh... Done
	relates to <a href="#">BB-16</a> As a user I need to define a KPI for ... Done

BB-28

Zephyr Actions

Execute

Add to Test Cycle(s)

Test Details

Detail

Add Step

Columns

-	-	Test Step	Test Data	Test Result	Attachments	Action
::	1	Go to the "KPIs" section in the "Configure" menu under the "Performance" tab.	<a href="https://opensource-demo.orangehrmlive.com/index.php/performance/searchKpi">https://opensource-demo.orangehrmlive.com/index.php/performance/searchKpi</a>	The KPIs section is displayed successfully.	0 attached +	<div><div></div><div></div></div>
::	2	Press the "Add" button from the "Key Performance Indicators for Job Title" section.		The "Key Performance Indicator" section is displayed successfully.	0 attached +	<div><div></div><div></div></div>
::	3	Select an option from the "Job Title" mandatory drop-down menu.	"BTest"	The job title is displayed successfully in the mandatory field.	0 attached +	<div><div></div><div></div></div>
::	4	Add a value in the mandatory "Key Performance Indicator" field.	"1947test"	The value is added successfully in the mandatory field.	0 attached +	<div><div></div><div></div></div>
::	5	Add a value in the mandatory "Minimum Rating" field.	"0"	The value is added successfully in the mandatory field.	0 attached +	<div><div></div><div></div></div>
::	6	Add a value in the mandatory "Maximum Rating" field.	"100"	The value is added successfully in the mandatory field.	0 attached +	<div><div></div><div></div></div>
::	7	Press the "Save" button.		The "Saved Successfully" message is displayed for approx. two seconds in the KPIs section and the KPI is added in the "Key Performance Indicators for Job Title" list.	0 attached +	<div><div></div><div></div></div>

Status:	Done
Project:	<a href="#">Bianca Brandea</a>
Components:	None
Affects versions:	None
Fix versions:	<a href="#">Project Release</a>

Type:	Test	Priority:	Medium
Reporter:	<a href="#">TestareManuala11</a>	Assignee:	Unassigned
Resolution:	Done	Votes:	0
Labels:	None		
Remaining Estimate:	Not Specified		
Time Spent:	Not Specified		
Original estimate:	Not Specified		

Issue links:	Relates		
	relates to	<a href="#">BB-34</a>	Verify if rows turn grey when hovering
	relates to	<a href="#">BB-16</a>	As a user I need to define a KPI for ...
	relates to	<a href="#">BB-22</a>	Verify if job titles are displayed co...

BB-26

Execute

Add to Test Cycle(s)

Test Details

Detail

Add Step

Columns

-	-	★ Test Step	★ Test Data	★ Test Result	★ Attachments	Action
::	1	In Google Chrome, log into the application and select the "KPIs" option from the "Configure" menu under the "Performance" module.	<a href="https://opensource-demo.orangehrmlive.com">https://opensource-demo.orangehrmlive.com</a>	The webpage is opened successfully in Google Chrome. The elements are properly aligned and not overlapped.	0 attached +	<div><div></div><div></div></div>
::	2	In Microsoft Edge, log into the application and select the "KPIs" option from the "Configure" menu under the "Performance" module.	<a href="https://opensource-demo.orangehrmlive.com">https://opensource-demo.orangehrmlive.com</a>	The webpage is opened successfully in Microsoft Edge. The elements are properly aligned and not overlapped.	0 attached +	<div><div></div><div></div></div>



[BB-25] [Verify if performance trackers can be deleted](#) Created: 05/Jun/22 Updated: 28/Jun/22 Resolved: 28/Jun/22

Status:	Done
Project:	<a href="#">Bianca Brandea</a>
Components:	None
Affects versions:	None
Fix versions:	<a href="#">Release 2</a> , <a href="#">Project Release</a>

Type:	Test	Priority:	Medium
Reporter:	<a href="#">TestareManuala11</a>	Assignee:	Unassigned
Resolution:	Done	Votes:	0
Labels:	None		
Remaining Estimate:	Not Specified		
Time Spent:	Not Specified		
Original estimate:	Not Specified		

Issue links:	Problem/Incident		
	is caused by	<a href="#">BB-20</a> The "Remove" button is displayed inco...	Done
	Relates		
	relates to	<a href="#">BB-16</a> As a user I need to define a KPI for ...	Done
	relates to	<a href="#">BB-23</a> Verify if performance trackers can be...	Done

BB-25



1	Log into the application.	<a href="https://opensource-demo.orangehrmlive.com">https://opensource-demo.orangehrmlive.com</a>	User is logged successfully into the application.	0 attached +	
2	Go to "Performance" module.		"Performance" module is opened.	0 attached +	
3	Select "Trackers" from the "Configure" drop-down menu.		The "Trackers" section is opened successfully.	0 attached +	
4	Tick the row corresponding to the value you want to delete.	"Testing Orange"	The tick button is selected, showing a blue background.	0 attached +	
5	Press the "Delete" button.		A pop-up is displayed with the message "Delete records?". The available buttons are "X" and "Cancel" for closing the message, and "Ok" for confirmation.	0 attached +	
6	Press the "Cancel" button.		The ticked value is not deleted. The row is still ticked.	0 attached +	
7	Repeat step 5.		The pop-up message is displayed again.	0 attached +	
8	Click the "Ok" button.		The "Successfully Deleted" message is displayed for approx. two seconds and the row is deleted successfully indeed.	0 attached +	

## [BB-24] [Verify if the links from the “Employee” and “Tracker” columns are functional](#)

Created: 05/Jun/22 Updated: 28/Jun/22 Resolved: 28/Jun/22

Status:	Done
Project:	<a href="#">Bianca Brandea</a>
Components:	None
Affects versions:	None
Fix versions:	<a href="#">Project Release</a>

Type:	Test	Priority:	Medium
Reporter:	<a href="#">TestareManuala11</a>	Assignee:	Unassigned
Resolution:	Done	Votes:	0
Labels:	None		
Remaining Estimate:	Not Specified		
Time Spent:	Not Specified		
Original estimate:	Not Specified		

Issue links:	Relates		
	relates to	<a href="#">BB-16</a> As a user I need to define a KPI for ...	Done
	relates to	<a href="#">BB-23</a> Verify if performance trackers can be...	Done

BB-24



Test Details

Detail



Add Step

Columns

-	-	✱ Test Step	✱ Test Data	✱ Test Result	✱ Attachments	Action
::	1	Log into the application.	<a href="https://opensource-demo.orangehrmlive.com">https://opensource-demo.orangehrmlive.com</a>	User is logged successfully into the application.	0 attached +	
::	2	Go to “Performance” module.		“Performance” module is opened.	0 attached +	
::	3	Select “Trackers” from the “Configure” drop-down menu.		The “Trackers” section is opened successfully.	0 attached +	
::	4	Press the relevant underlined name from the “Employee” column.	“Testing Orange”	The “Add Performance Tracker” section is displayed. The values in the “Tracker Name”, “Employee Name”, and “added Reviewers” are the ones added by the user.	0 attached +	
::	5	Press the relevant underlined name from the “Tracker” column.	“Tester1”	The “Add Performance Tracker” section is displayed. The values in the “Tracker Name”, “Employee Name”, and “added Reviewers” are the ones added by the user.	0 attached +	

**[BB-23] Verify if performance trackers can be added**

Created: 05/Jun/22 Updated: 28/Jun/22 Resolved: 28/Jun/22

<b>Status:</b>	Done
<b>Project:</b>	<a href="#">Bianca Brandea</a>
<b>Components:</b>	None
<b>Affects versions:</b>	None
<b>Fix versions:</b>	<a href="#">Project Release</a>

Type:	Test	Priority:	Medium
Reporter:	<a href="#">TestareManuala11</a>	Assignee:	Unassigned
Resolution:	Done	Votes:	0
Labels:	None		
Remaining Estimate:	Not Specified		
Time Spent:	Not Specified		
Original estimate:	Not Specified		

Issue links:	Problem/Incident			
	is caused by	<a href="#">BB-20</a>	The "Remove" button is displayed inco...	Done
	Relates			
	relates to	<a href="#">BB-24</a>	Verify if the links from the “Employee...	Done
	relates to	<a href="#">BB-25</a>	Verify if performance trackers can be...	Done
	relates to	<a href="#">BB-45</a>	Verify that user cannot save action w...	Done
	relates to	<a href="#">BB-16</a>	As a user I need to define a KPI for ...	Done

BB-23

Zephyr Actions

Execute Add to Test Cycle(s)

Test Details

Detail ▾

Add Step ▾ Columns ▾

-	-	✖ Test Step	✖ Test Data	✖ Test Result	✖ Attachments	Action
⋮	1	Log into the application.	https://opensource-demo.orangehrmlive.com	User is logged successfully into the application.	0 attached +	⋮ □
⋮	2	Go to "Performance" module.		Go to "Performance" module.	0 attached +	⋮ □
⋮	3	Select "Trackers" from the "Configure" drop-down menu.		The "Trackers" section is opened successfully.	0 attached +	⋮ □
⋮	4	Press the "Add" button.		The "Add Performance Tracker" section is opened successfully.	0 attached +	⋮ □
⋮	5	Select a name from the "available Reviewers" list and click the "Add" button.	"Orange Test"	"Orange Test" is added in the "added Reviewers" list.	0 attached +	⋮ □
⋮	6	Add a name in the mandatory "Tracker Name" field.	"Tester1"	The name is added successfully in the field.	0 attached +	⋮ □
⋮	7	Start typing a name in the mandatory "Employee Name" field.	"Testing Orange"	A drop-down menu is displayed while typing. Only names from the menu are accepted.	0 attached +	⋮ □
⋮	8	Click the "Save" button.		The "Successfully Saved" message is displayed for approx. two seconds. "Testing Orange" is added in the "Employee" column and "Tester1" is added in the "Tracker" column.	0 attached +	⋮ □

[BB-22] [Verify if job titles are displayed correctly in the “KPI for Job Title” table](#) Created:

05/Jun/22 Updated: 28/Jun/22 Resolved: 28/Jun/22

Status:	Done
Project:	<a href="#">Bianca Brandea</a>
Components:	None
Affects versions:	None
Fix versions:	<a href="#">Project Release</a>

Type:	Test	Priority:	Medium
Reporter:	<a href="#">TestareManuala11</a>	Assignee:	Unassigned
Resolution:	Done	Votes:	0
Labels:	None		
Remaining Estimate:	Not Specified		
Time Spent:	Not Specified		
Original estimate:	Not Specified		

Issue links:	Relates		
	relates to	<a href="#">BB-26</a> Verify appearance in different browsers	Done
	relates to	<a href="#">BB-16</a> As a user I need to define a KPI for ...	Done

 BB-22

 Give

Detail

▼

Add Step

Columns ▼

-	-	✱ Test Step	✱ Test Data	✱ Test Result	✱ Attachments	Action
⋮	1	Log into the application.	https://opensource-demo.orangehrmlive.com	User is logged successfully into the application.	0 attached +	<div></div> <div></div>
⋮	2	Go to "Performance" module.		"Performance" module is opened.	0 attached +	<div></div> <div></div>
⋮	3	Select "KPIs" from the "Configure" drop-down menu.		The "KPIs" section is opened successfully.	0 attached +	<div></div> <div></div>
⋮	4	Select an option from the "Job Title" drop-down menu.	"Automation Tester"	No change is shown until step 5.	0 attached +	<div></div> <div></div>
⋮	5	Click the "Search" button.		All the entries in the "Key Performance Indicators for Job Title" table will be listed as "Automation Tester" in the "Job Title" column.	0 attached +	<div></div> <div></div>
⋮	6	Repeat step 4 and 5 with all the other job titles from the "Job Title" drop-down menu.		All the entries in the "Key Performance Indicators for Job Title" table will be listed with the chosen option from the "Job Title" drop-down menu in the "Job Title" column.	0 attached +	<div></div> <div></div>

**[BB-16]** [As a user I need to define a KPI for a specific job title](#) Created: 20/May/22 Updated: 28/Jun/22 Resolved: 28/Jun/22

<b>Status:</b>	Done
<b>Project:</b>	<a href="#">Bianca Brandea</a>
<b>Components:</b>	None
<b>Affects versions:</b>	None
<b>Fix versions:</b>	<a href="#">Project Release</a>

<b>Type:</b>	Story	<b>Priority:</b>	Medium
<b>Reporter:</b>	<a href="#">TestareManuala11</a>	<b>Assignee:</b>	Unassigned
<b>Resolution:</b>	Done	<b>Votes:</b>	0
<b>Labels:</b>	None		
<b>Remaining Estimate:</b>	Not Specified		
<b>Time Spent:</b>	Not Specified		
<b>Original estimate:</b>	Not Specified		

<b>Issue links:</b>	<b>Blocks</b>		
	blocks	<a href="#">BB-27</a> Name discrepancy between "My Trackers...	Done
	is blocked by	<a href="#">BB-17</a> Language is changed automatically to ...	Done
	is blocked by	<a href="#">BB-18</a> Login credentials are invalid	Done
	<b>Problem/Incident</b>		
	is caused by	<a href="#">BB-20</a> The "Remove" button is displayed inco...	Done
	<b>Relates</b>		
	relates to	<a href="#">BB-19</a> Only the second words in list titles ...	Done
	relates to	<a href="#">BB-22</a> Verify if job titles are displayed co...	Done
	relates to	<a href="#">BB-23</a> Verify if performance trackers can be...	Done
	relates to	<a href="#">BB-24</a> Verify if the links from the "Employe...	Done
	relates to	<a href="#">BB-25</a> Verify if performance trackers can be...	Done
	relates to	<a href="#">BB-26</a> Verify appearance in different browsers	Done
	relates to	<a href="#">BB-28</a> Verify if KPIs can be added	Done
	relates to	<a href="#">BB-29</a> Verify if KPIs can be deleted	Done
	relates to	<a href="#">BB-30</a> Verify if multiple KPIs can be deleted	Done
	relates to	<a href="#">BB-31</a> Verify if KPIs can be searched	Done
	relates to	<a href="#">BB-32</a> Verify if multiple KPIs were successf...	Done
	relates to	<a href="#">BB-33</a> Verify if all KPIs can be selected	Done
	relates to	<a href="#">BB-34</a> Verify if rows turn grey when hovering	Done
	relates to	<a href="#">BB-35</a> Verify if the KPIs tab can be opened ...	Done
	relates to	<a href="#">BB-45</a> Verify that user cannot save action w...	Done
	relates to	<a href="#">BB-46</a> Verify that user can cancel action wh...	Done

#### Description

The KPI list can be accessed in the Performance module.

A KPI for a specific job title can be defined in this section.

In the “Add Key Performance Indicator” the following fields with details need to be implemented:

- Job Title - mandatory dropdown with the following 27 options: Automation Tester, Btest, Chief Executive Officer, Chief Financial Officer, Content Specialist, Customer Success Manager, Database Administrator, EA, Engineer, Finance Manager, Financial Analyst, Head of Support, HR Associate, HR Managers, IT Manager, Network Admin, Payroll Administrator, Pre-Sales Coordinator, QA Engineer, QA Lead, Sales Rep, Social Media Marketers, Software Architect, Software Engineer, Support Specialist, VP - Client Services, VP - Sales & Marketing.
- Key Performance Indicator - mandatory - input that accepts maximum 100 characters length
- Minimum Rating - optional - input that accepts numerical values greater than 0
- Maximum Rating - optional - input that accepts numerical values lower than 100
- Set default scaling - optional - check button
- Save button - saves the form
- Cancel button - cancels the form

Generated at Tue Jun 28 21:22:52 UTC 2022 by TestareManuala11 using Jira 1001.0.0-SNAPSHOT#100201-sha1:66eda1fef6779fe48dbb523efbbb80a654325d1e.