

Story 1

Constituency wise winner..	Party wise winner	Winners by education and category	Party wise postal votes	Dashboard 1	Dashboard 2	Dashboard 3
----------------------------	-------------------	-----------------------------------	-------------------------	-------------	-------------	-------------

Sheet 1

Total Winners
587,981,119

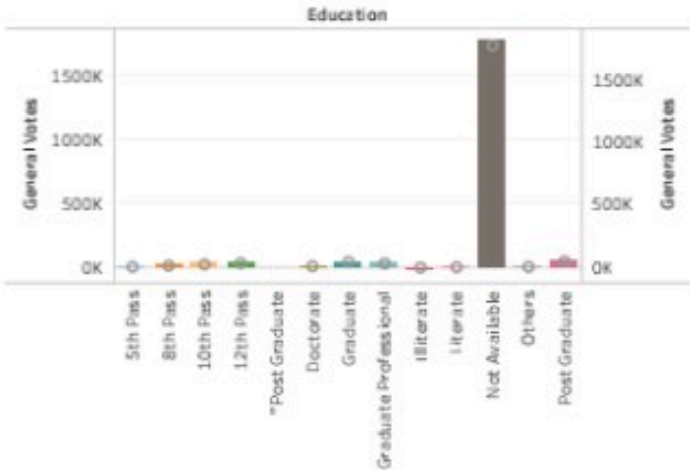
Sheet 2

Total Criminal Cases
1,899

Sheet 3

Total Votes
6,259,616

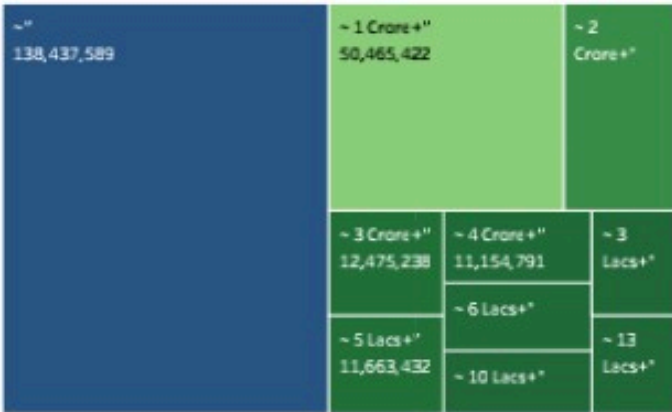
Sheet 4



Story 1

Constituency wise winner..	Party wise winner	Winners by education and category	Party wise postal votes	Dashboard 1	Dashboard 2	Dashboard 3
----------------------------	-------------------	-----------------------------------	-------------------------	-------------	-------------	-------------

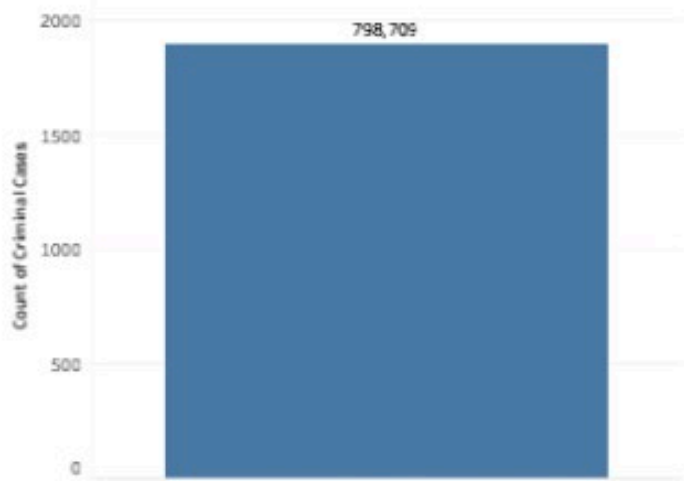
Sheet 5



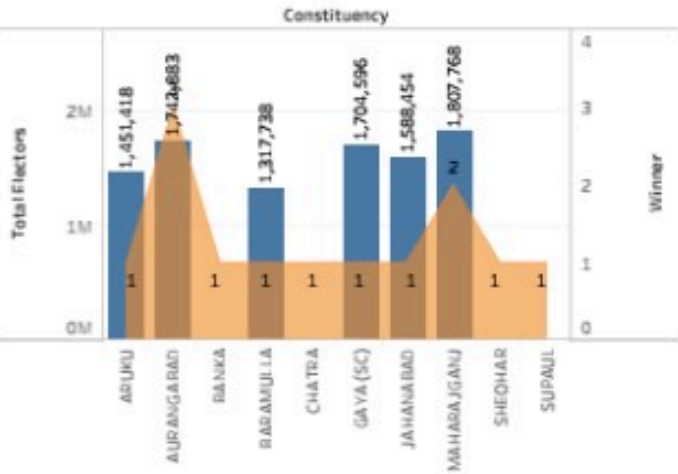
Sheet 6



Sheet 7



Sheet 8



Story 1

Constituency wise winner..	Party wise winner	Winners by education and category	Party wise postal votes	Dashboard 1	Dashboard 2	Dashboard 3
----------------------------	-------------------	-----------------------------------	-------------------------	-------------	-------------	-------------

Sheet 9



Sheet 10

		Category			
Education	Null	26	30	31	36
Null	587,980,587				
5th Pass					
8th Pass					
10th Pass					
12th Pass					
* Post Grad..					
Doctorate					
GENERAL			0	0	
Graduate					
Graduate P..					
Illiterate					
Literate					
Not Availab..					
Others					
Post Gradu..					
SC					
ST			0		

Sheet 11

