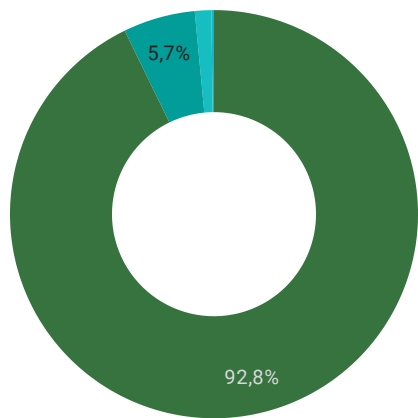
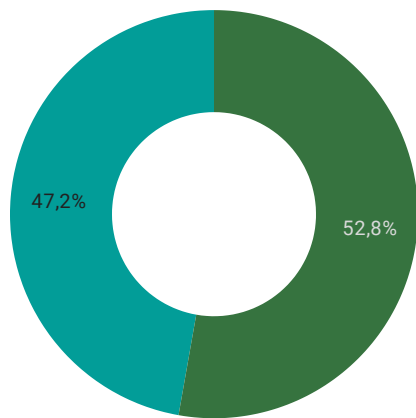


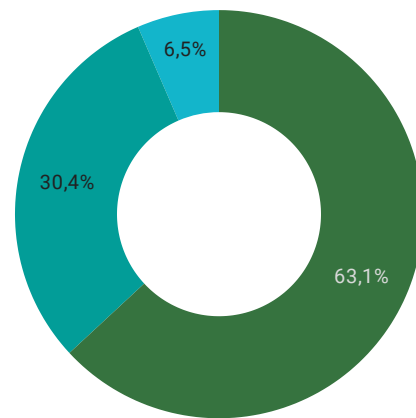
Credit analysis



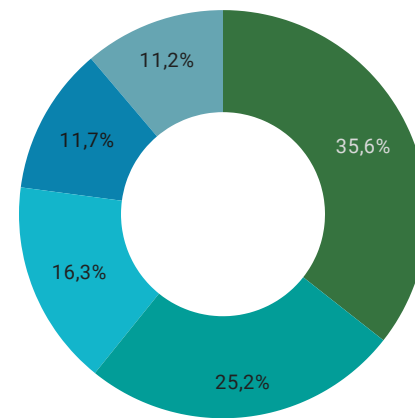
● blue ● silver ● gold ● platinum



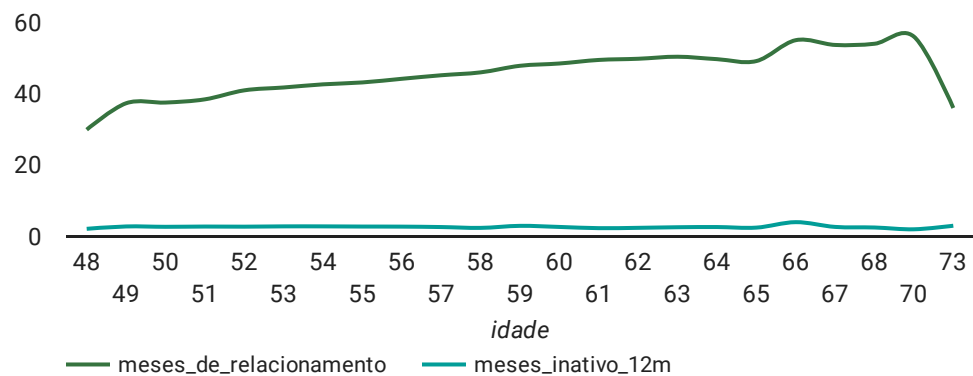
● F ● M



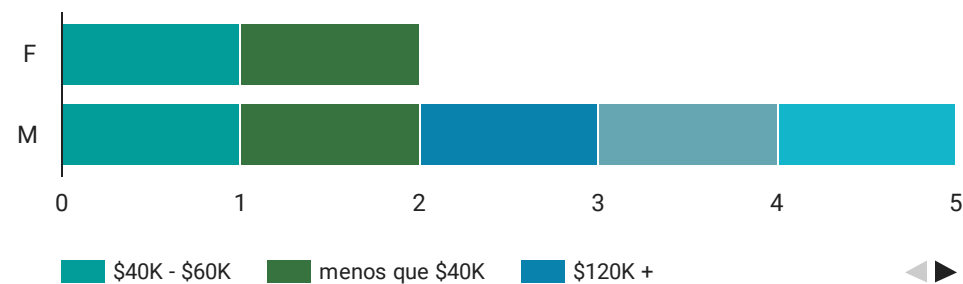
● casado ● solteiro ● divorciado



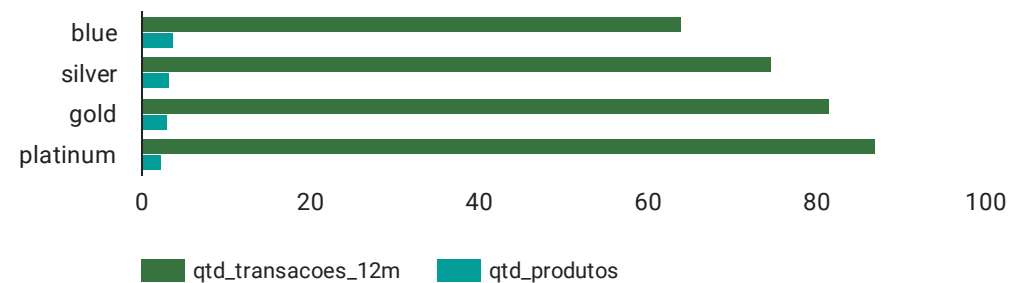
● mestrado ● ensino medio



Gender pay gap



Number of transactions and quantity of products



6
Max products purchased

1
Max products purchased

139
Max transactions count

10
Min transactions count

Credit analysis

dependentes / total_iteracoes							
escolaridade	estado_civil	3	2	1	4	0	5
mestrado	casado	391	418	258	226	122	64
	solteiro	312	275	251	200	117	42
	divorciado	76	57	21	34	28	9
ensino medio	casado	280	240	176	130	81	42
	solteiro	206	198	153	109	90	26
	divorciado	31	37	19	23	14	4
sem educaca...	casado	174	178	128	111	41	24
	solteiro	158	160	100	85	59	24
	divorciado	39	33	26	20	14	4
graduacao	casado	133	135	79	70	33	17
	solteiro	104	98	79	59	32	14
	divorciado	21	24	16	17	6	2
doutorado	casado	117	128	67	71	44	21
	solteiro	92	103	64	48	45	19
	divorciado	23	25	8	13	6	2

Credit analysis

	salario_anual	tipo_cartao	estado_civil	qtd_transacoes_12m	qtd_produtos ▾
1.	na	gold	divorciado	52	5
2.	\$80K - \$120K	gold	divorciado	69	5
3.	\$120K +	silver	divorciado	39	4,25
4.	na	blue	divorciado	69,06	4,21
5.	menos que \$40K	silver	na	67,21	4,14
6.	\$60K - \$80K	blue	divorciado	66,45	4,12
7.	\$60K - \$80K	platinum	solteiro	115	4
8.	\$80K - \$120K	blue	divorciado	65,12	3,99
9.	\$40K - \$60K	blue	na	69,38	3,98
10.	\$60K - \$80K	blue	casado	57,48	3,93
11.	menos que \$40K	blue	divorciado	66,67	3,93
12.	\$60K - \$80K	silver	solteiro	76,61	3,91
13.	\$120K +	blue	solteiro	63,74	3,9
14.	\$80K - \$120K	blue	casado	58,75	3,9
15.	na	blue	solteiro	67,07	3,88
16.	\$60K - \$80K	blue	na	60,34	3,88
17.	\$40K - \$60K	blue	casado	60,67	3,88
18.	menos que \$40K	blue	casado	62,61	3,86
19.	\$120K +	blue	casado	59,28	3,83
20.	\$80K - \$120K	blue	solteiro	65,17	3,82
21.	menos que \$40K	blue	solteiro	68,38	3,81
22.	na	blue	na	69,05	3,81