

## Skeching the prototype – Student Management App

### PROJECT REQUIREMENTS

- VIEW (ID, NAME, COURSE, PHONE)
- INSERT RECORD
- UPDATE RECORD
- DELETE RECORD
- SEARCH RECORD
- SORT RECORDS

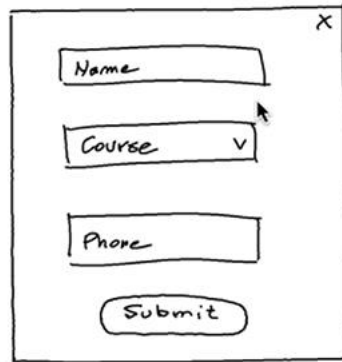
### MAIN WINDOW

File Help		- □ x	
⊕ ⊖			
id	Name	Course	Mobil

File  
└ Insert New

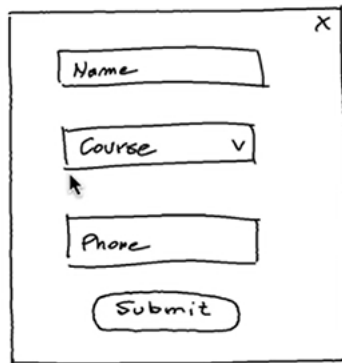
Help  
└ About  
  Help

## INSERT DIALOG



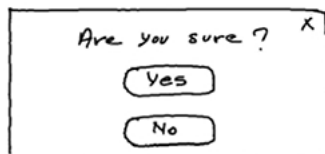
A hand-drawn rectangular dialog box with a close button 'X' in the top right corner. It contains three text input fields stacked vertically, labeled 'Name', 'Course', and 'Phone'. The 'Course' field has a dropdown arrow on its right side. Below the input fields is a rounded rectangular button labeled 'Submit'.

## EDIT DIALOG



A hand-drawn rectangular dialog box with a close button 'X' in the top right corner. It contains three text input fields stacked vertically, labeled 'Name', 'Course', and 'Phone'. The 'Course' field has a dropdown arrow on its right side. Below the input fields is a rounded rectangular button labeled 'Submit'. A mouse cursor arrow is pointing at the 'Course' field.

## DELETE DIALOG



A hand-drawn rectangular dialog box with a close button 'X' in the top right corner. It contains the text 'Are you sure?' at the top. Below the text are two rounded rectangular buttons labeled 'Yes' and 'No' stacked vertically.

SEARCH DIAGRAM

A hand-drawn diagram of a search form. It consists of a rectangular box containing a text input field labeled "Name" and a button labeled "Search". The "Name" label is positioned to the left of the input field. The "Search" button is a rounded rectangle located below the input field. A small "X" is drawn in the top right corner of the main box, indicating a close button.