

## LATIHAN 1

The screenshot shows the Google Cloud Platform console interface. At the top, there's a navigation bar with 'Google Cloud Platform' and 'belajarGCS'. Below this, a 'Welcome, beatrice' message is displayed with the subtext 'Get started with Google Cloud'. A 'Begin with the basics' section is visible below the welcome message. In the foreground, a terminal window titled 'Terminal (belajargcs)' is open, showing the following commands and output:

```
Welcome to Cloud Shell! Type "help" to get started.
Your Cloud Platform project in this session is set to belajarGCS.
Use "gcloud config set project [PROJECT_ID]" to change to a different project.
beatriceindry162000@cloudshell:~ (belajargcs)$ gsutil mb -l asia-southeast1 gs://indrybucket
Creating gs://indrybucket/...
beatriceindry162000@cloudshell:~ (belajargcs)$
```

The terminal window also shows a Windows taskbar at the bottom with a search bar and system clock indicating 4:04 AM on 5/3/2021.

```
beatriceindry162000@cloudshell:~ (belajargcs)$ gsutil ls
gs://indrybucket/
beatriceindry162000@cloudshell:~ (belajargcs)$
```

This screenshot is similar to the first one, showing the Google Cloud Platform console. The terminal window is still open, but now a context menu is visible over it. The menu options are:

- Restart
- Upload File
- Download File
- Default Mode
- Safe Mode

The terminal output shows the same commands as before, but the prompt is now `beatriceindry162000@cloudshell:~ (belajargcs)$` after the `gsutil ls` command. The Windows taskbar at the bottom shows the system clock as 4:09 AM on 5/3/2021.

File Edit View History Bookmarks Tools Help

Getting started - belajargcs - X

https://console.cloud.google.com/getting-started?authuser=1&cloudshell=true&project=belajargcs&folder

Google Cloud Platform belajargcs Search products and resources

# Welcome, beatrice

Get started with Google Cloud

## Begin with the basics

Get up and running quickly by checking off common tasks

What's covered

Cloud Shell Terminal (belajargcs) X +

Open Editor

Welcome to Cloud Shell! Type "help" to get started.  
Your Cloud Platform project in this session is set to **belajargcs**.  
Use "gcloud config set project [PROJECT ID]" to change to a different project.  
beatriceindry162000@cloudshell:~ (belajargcs) \$ gsutil mb -l asia-southeast1 gs://indrybucket  
Creating gs://indrybucket/...  
beatriceindry162000@cloudshell:~ (belajargcs) \$ gsutil ls  
gs://indrybucket/  
beatriceindry162000@cloudshell:~ (belajargcs) \$

Transferred 1 item

indry.jpeg

Activate Windows  
Go to Settings to activate Windows

Type here to search

409 AM 5/3/2021

```
beatriceindry162000@cloudshell:~ (belajargcs) $ ls
cloudphp  indry.jpeg  README-cloudshell.txt
beatriceindry162000@cloudshell:~ (belajargcs) $
```

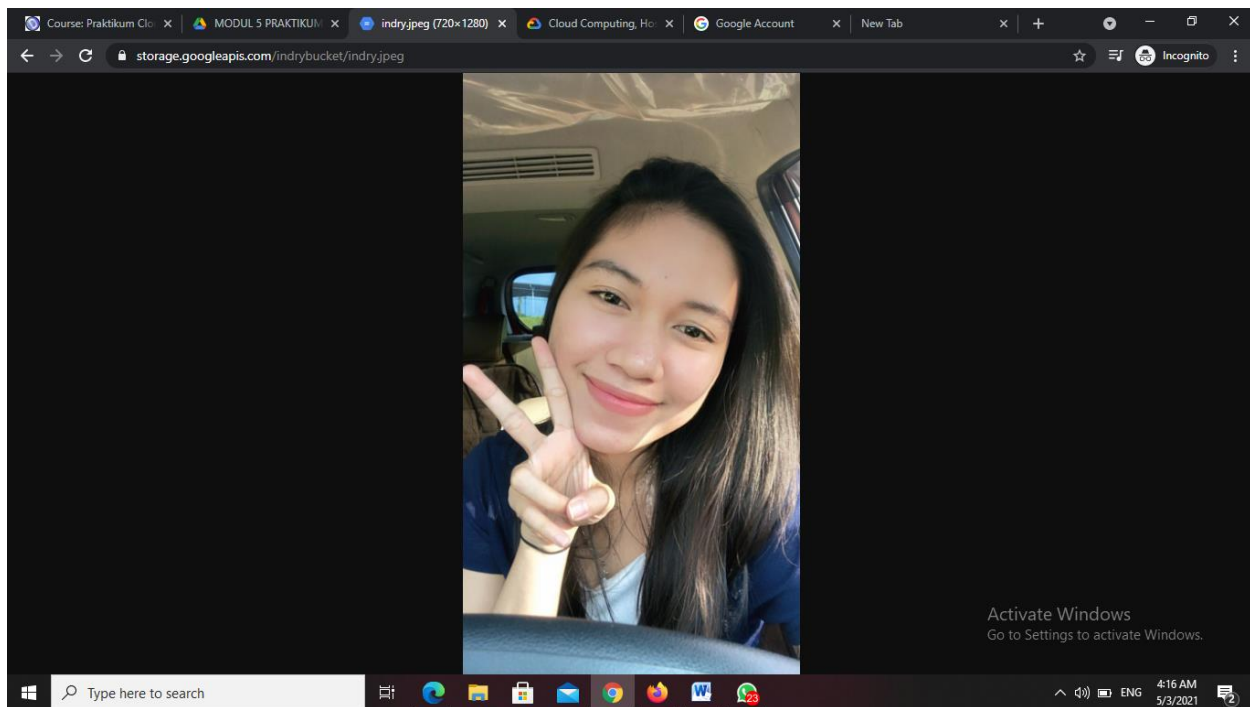
```
beatriceindry162000@cloudshell:~ (belajargcs) $ gsutil cp indry.jpeg gs://indrybucket
Copying file://indry.jpeg [Content-Type=image/jpeg]...
/ [1 files][ 93.0 KiB/ 93.0 KiB]
Operation completed over 1 objects/93.0 KiB.
beatriceindry162000@cloudshell:~ (belajargcs) $
```

```
beatriceindry162000@cloudshell:~ (belajargcs) $ gsutil ls gs://indrybucket
gs://indrybucket/indry.jpeg
beatriceindry162000@cloudshell:~ (belajargcs) $
```

```
beatriceindry162000@cloudshell:~ (belajargcs) $ gsutil acl ch -u AllUsers:R gs://indrybucket/indry.jpeg
Updated ACL on gs://indrybucket/indry.jpeg
beatriceindry162000@cloudshell:~ (belajargcs) $
```

Course: Praktikum Clo X MODUL 5 PRAKTIKUM X indry.jpeg (720x1280) X

https://storage.googleapis.com/indrybucket/indry.jpeg



```
beatriceindry162000@cloudshell:~ (belajargcs)$ gsutil versioning set on gs://indrybucket
Enabling versioning for gs://indrybucket/...
beatriceindry162000@cloudshell:~ (belajargcs)$
```

```
beatriceindry162000@cloudshell:~ (belajargcs)$ gsutil versioning get gs://indrybucket
gs://indrybucket: Enabled
beatriceindry162000@cloudshell:~ (belajargcs)$
```

```
beatriceindry162000@cloudshell:~ (belajargcs)$ gsutil ls -a gs://indrybucket
gs://indrybucket/indry.jpeg#1620040328472172
beatriceindry162000@cloudshell:~ (belajargcs)$
```

## LATIHAN 2

File Edit View History Bookmarks Tools Help

Create a bucket - Cloud Storage

https://console.cloud.google.com/storage/create-bucket?authuser=1&cloudshell=false&project=belajargcs

Google Cloud Platform belajargcs Search products and resources

Cloud Storage

Browser

Monitoring

Settings

Release Notes

◀

✔ **Name your bucket**

Pick a globally unique, permanent name. [Naming guidelines](#)

indrybucket2

Tip: Don't include any sensitive information

CONTINUE

✔ **Choose where to store your data**

- Choose a default storage class for your data
- Choose how to control access to objects
- Advanced settings (optional)

CREATE CANCEL

**Monthly cost estimate**

Enter values below to check this bucket's monthly cost. For guidance only. [Pricing details](#)

**Storage and retrieval**

Storage size GB

\$0.023 per GB-month

Data retrieval size GB

Free

**Operations**

Class A operations per-month

\$0.005 per 1,000 ops

Class B operations per-month

\$0.0004 per 1,000 ops

Go to Settings to activate Windows.

Availability SLA: 99.9%

Type here to search

4:30 AM 5/3/2021

File Edit View History Bookmarks Tools Help

Create a bucket - Cloud Storage

https://console.cloud.google.com/storage/create-bucket?authuser=1&cloudshell=false&project=belajargcs

Google Cloud Platform belajargcs Search products and resources

Cloud Storage

Browser

Monitoring

Settings

Release Notes

◀

✔ **Name your bucket**

• **Choose where to store your data**

This permanent choice defines the geographic placement of your data and affects cost, performance, and availability. [Learn more](#)

**Location type**

☐ Multi-region  
Highest availability across largest area

☐ Dual-region  
High availability and low latency across 2 regions

☒ Region  
Lowest latency within a single region

**Location**

asia-northeast1 (Tokyo)

CONTINUE

• **Choose a default storage class for your data**

**Monthly cost estimate**

Enter values below to check this bucket's monthly cost. For guidance only. [Pricing details](#)

**Storage and retrieval**

Storage size GB

\$0.023 per GB-month

Data retrieval size GB

Free

**Operations**

Class A operations per-month

\$0.005 per 1,000 ops

Class B operations per-month

\$0.0004 per 1,000 ops

Go to Settings to activate Windows.

Availability SLA: 99.9%

Type here to search

4:30 AM 5/3/2021

File Edit View History Bookmarks Tools Help

Create a bucket - Cloud Storage X

https://console.cloud.google.com/storage/create-bucket?authuser=1&cloudshell=false&project=belajargcs

Google Cloud Platform belajargcs Search products and resources

Cloud Storage

Browser Monitoring Settings

Create a bucket

- Choose a default storage class for your data

A storage class sets costs for storage, retrieval, and operations. Pick a default storage class based on how long you plan to store your data and how often it will be accessed. [Learn more](#)

☒ Standard ?  
Best for short-term storage and frequently accessed data

☐ Nearline  
Best for backups and data accessed less than once a month

☐ Coldline  
Best for disaster recovery and data accessed less than once a quarter

☐ Archive  
Best for long-term digital preservation of data accessed less than once a year

CONTINUE
- Choose how to control access to objects
- Advanced settings (optional)

CREATE CANCEL

Monthly cost estimate

Enter values below to check this bucket's monthly cost. For guidance only. [Pricing details](#)

Storage and retrieval

Storage size GB

\$0.023 per GB-month

Data retrieval size GB

Free

Operations ?

Class A operations per-month

\$0.005 per 1,000 ops

Class B operations per-month

\$0.0004 per 1,000 ops

Go to Settings to activate Windows.

Availability SLA: 99.9%

File Edit View History Bookmarks Tools Help

Create a bucket - Cloud Storage X Uniform bucket-level access X

https://console.cloud.google.com/storage/create-bucket?authuser=1&cloudshell=false&project=belajargcs

Google Cloud Platform belajargcs Search products and resources

Cloud Storage

Browser Monitoring Settings

Create a bucket

- Choose where to store your data
- Choose a default storage class for your data
- Choose how to control access to objects

Access control

☒ Uniform  
Ensure uniform access to all objects in the bucket by using only bucket-level permissions (IAM). This option becomes permanent after 90 days. [Learn more](#)

☐ Fine-grained  
Specify access to individual objects by using object-level permissions (ACLs) in addition to your bucket-level permissions (IAM). [Learn more](#)

CONTINUE
- Advanced settings (optional)

CREATE CANCEL

Monthly cost estimate

Enter values below to check this bucket's monthly cost. For guidance only. [Pricing details](#)

Storage and retrieval

Storage size GB

\$0.023 per GB-month

Data retrieval size GB

Free

Operations ?

Class A operations per-month

\$0.005 per 1,000 ops

Class B operations per-month

\$0.0004 per 1,000 ops

Go to Settings to activate Windows.

Availability SLA: 99.9%

File Edit View History Bookmarks Tools Help

Create a bucket - Cloud Storage X Uniform bucket-level access X +

https://console.cloud.google.com/storage/create-bucket?authuser=1&cloudshell=false&project=belajargcs

Google Cloud Platform belajargcs Search products and resources

Cloud Storage

Browser Monitoring Settings

Create a bucket

Choose how to control access to objects

Advanced settings (optional)

Encryption

☒ Google-managed encryption key  
No configuration required

☐ Customer-managed encryption key (CMEK)  
Manage via Google Cloud Key Management Service

Retention policy

Set a retention policy to specify the minimum duration that this bucket's objects must be protected from deletion or modification after they're uploaded. You might set a policy to address industry-specific retention challenges. [Learn more](#)

☐ Set a retention policy

Labels

Labels are key:value pairs that allow you to group related buckets together or with other Cloud Platform resources. [Learn more](#)

+ ADD LABEL

Monthly cost estimate

Enter values below to check this bucket's monthly cost. For guidance only. [Pricing details](#)

Storage and retrieval

Storage size GB  
\$0.023 per GB-month

Data retrieval size GB  
Free

Operations

Class A operations per-month  
\$0.005 per 1,000 ops

Class B operations per-month  
\$0.0004 per 1,000 ops

Availability SLA: 99.9%

Type here to search

4:39 AM 5/3/2021

File Edit View History Bookmarks Tools Help

indrybucket2 - Bucket details X +

https://console.cloud.google.com/storage/browser/indrybucket2?tab=objects?authuser=1&cloudshell=false&project=belajargcs

Google Cloud Platform belajargcs Search products and resources

Cloud Storage

Browser Monitoring Settings

Bucket details

indrybucket2

OBJECTS CONFIGURATION PERMISSIONS RETENTION LIFECYCLE

Buckets > indrybucket2

UPLOAD FILES UPLOAD FOLDER CREATE FOLDER MANAGE HOLDS DOWNLOAD DELETE

Filter by name prefix only Filter objects and folders

Name	Size	Type	Created time	Storage class	Last modified	Public access	Encryption
No rows to display							

Recommended for you

Control access to data

Learn how to manage and maintain data access and prevent unintended exposure.

Access control

Make data public

Set up your objects to be publicly readable by anyone on the internet with the link.

Access control

Manage object lifecycles

Save costs by setting rules to move objects to cooler Cloud Storage classes over time.

Tutorials

You might also like

Tutorials

Walkthroughs and guides

Active Windows

Go to Settings to activate Windows.

Not seeing what you need? Give feedback

Type here to search

4:33 AM 5/3/2021

File Edit View History Bookmarks Tools Help

indrybucket2 - Bucket details - X

https://console.cloud.google.com/storage/browser/indrybucket2?tab=objects?authuser=1&cloudshell=false&pr...

Google Cloud Platform belajarGCS Search products and resources

Cloud Storage

Browser Monitoring Settings

Bucket details REFRESH

indrybucket2

OBJECTS CONFIGURATION PERMISSIONS RETENTION LIFECYCLE

Buckets > indrybucket2

UPLOAD FILES UPLOAD FOLDER CREATE FOLDER MANAGE HOLDS DOWNLOAD DELETE

Filter by name prefix only Filter objects and folders

<input type="checkbox"/>	Name	Size	Type	Created time	Storage class	Last m
<input type="checkbox"/>	indry.jpeg	92.9 KB	image/jpeg	May 3, 2021, 4...	Standard	May 3...

Uploading 1 item

indry.jpeg Complete

Recommended for you

Control access to data

Learn how to manage and maintain data access and prevent unintended exposure.

Access control

Make data public

Set up your objects to be publicly readable by anyone on the internet with the link.

Access control

Manage object lifecycles

Save costs by setting rules to move objects to cooler Cloud Storage classes over time.

Tutorials

You might also like

Tutorials Walkthroughs and guides

Activate Windows

Go to Settings to activate Windows.

Not seeing what you need? Give feedback

Type here to search

4:33 AM 5/3/2021

File Edit View History Bookmarks Tools Help

indrybucket2 - Bucket details - X

https://console.cloud.google.com/storage/browser/indrybucket2?tab=objects?authuser=1&cloudshell=false&pr...

Google Cloud Platform belajarGCS Search products and resources

Cloud Storage

Browser Monitoring Settings

Bucket details REFRESH

indrybucket2

OBJECTS CONFIGURATION PERMISSIONS RETENTION LIFECYCLE

Buckets > indrybucket2

UPLOAD FILES UPLOAD FOLDER CREATE FOLDER MANAGE HOLDS DOWNLOAD DELETE

Filter by name prefix only Filter objects and folders

<input type="checkbox"/>	Name	Size	Type	Created time	Storage class	Last modified
<input type="checkbox"/>	indry.jpeg	92.9 KB	image/jpeg	May 3, 2021, 4...	Standard	May 3, 202...

Download

Edit metadata

Edit permissions

Copy

Move

Rename

Export to Cloud Pub/Sub

Scan with Cloud Data Loss Prevention

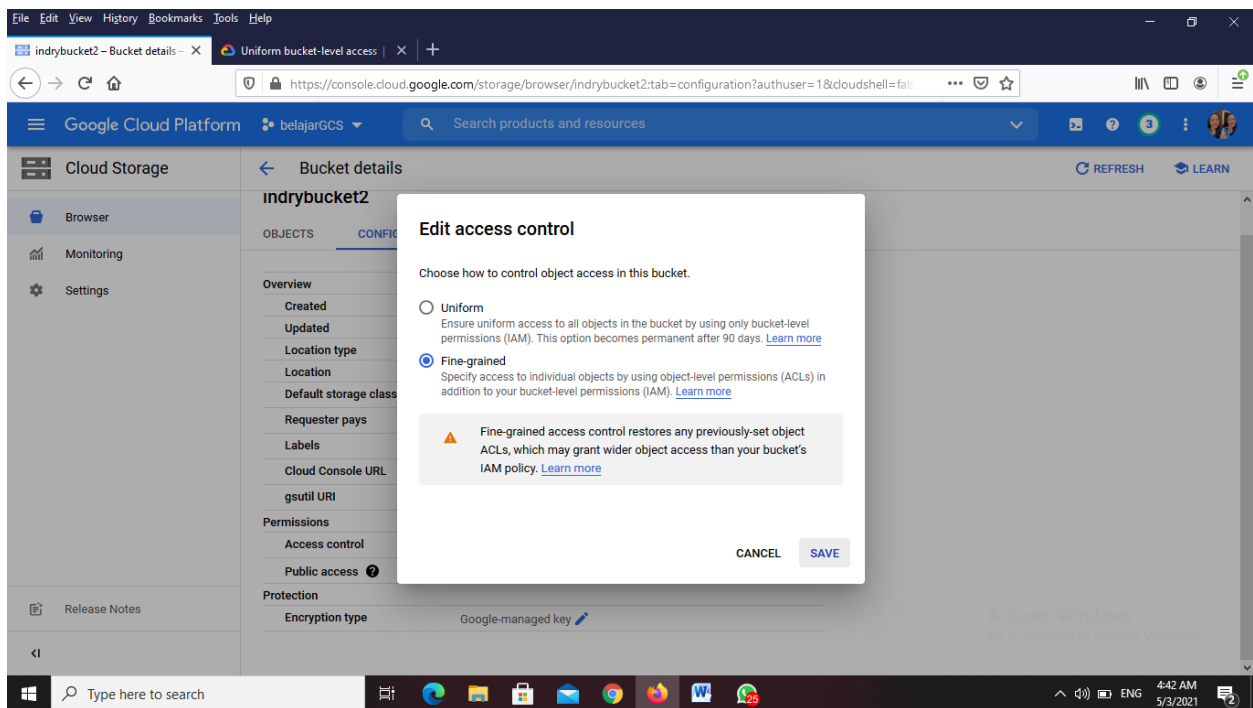
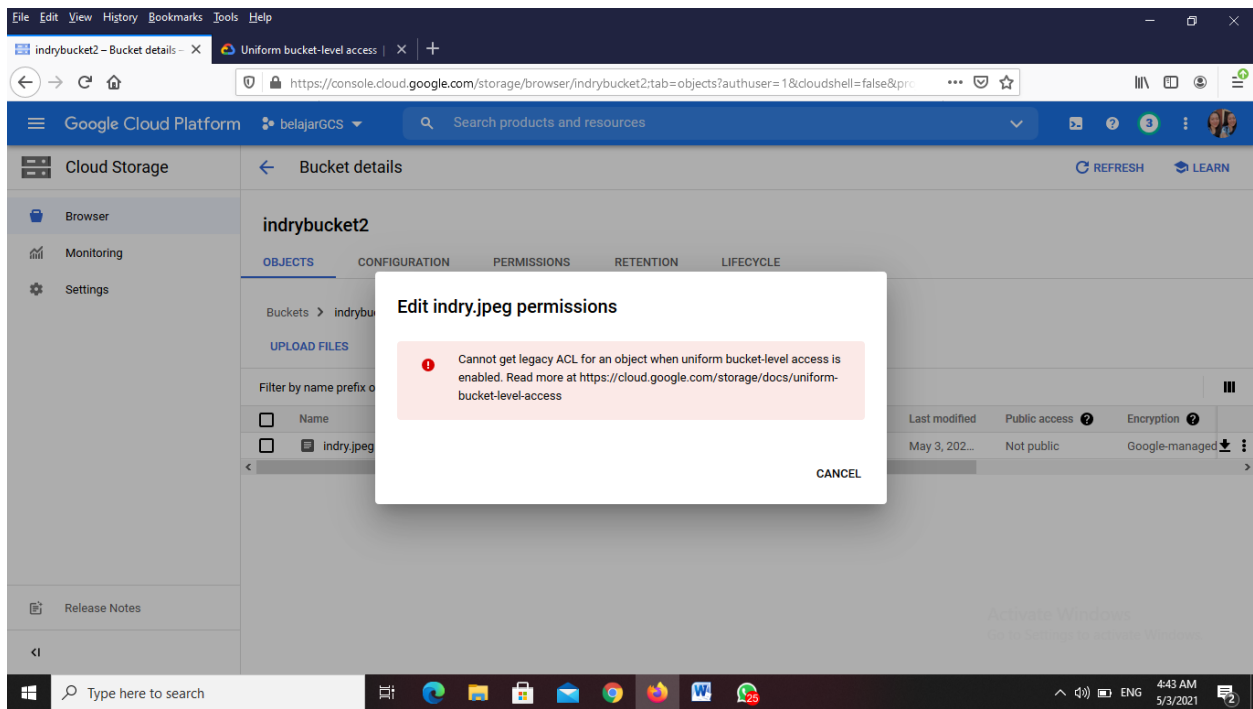
Not public Google-managed

Activate Windows

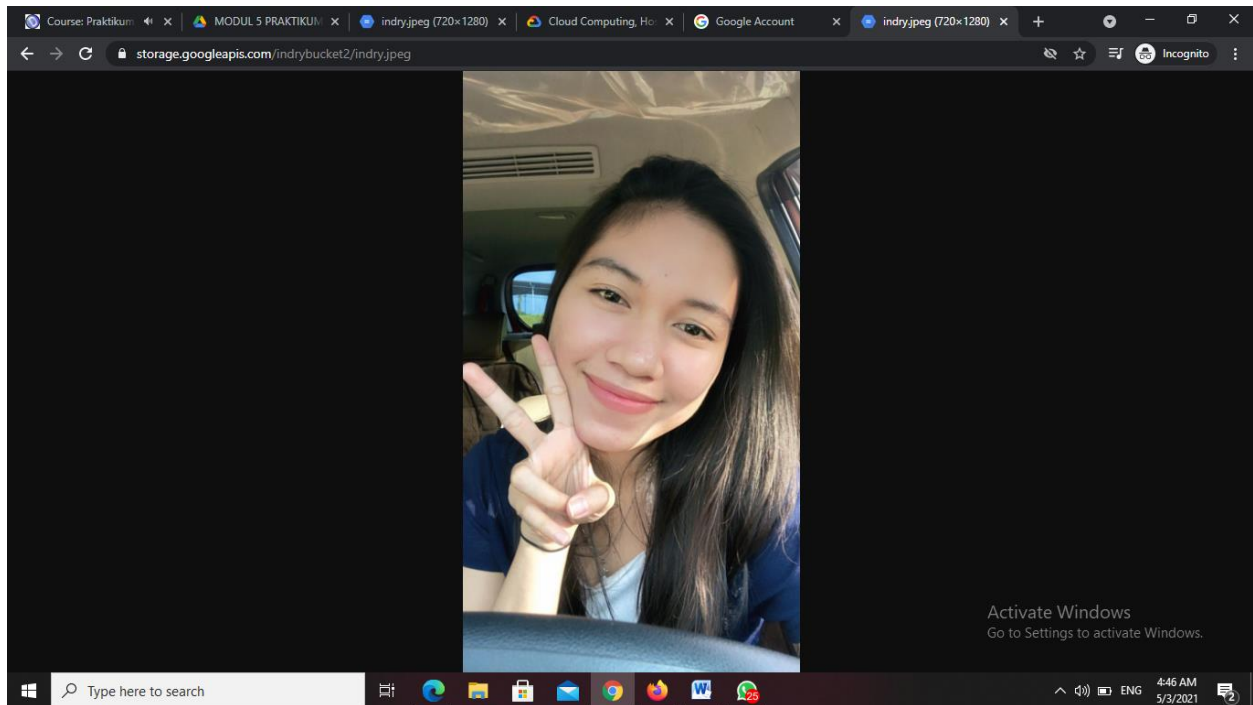
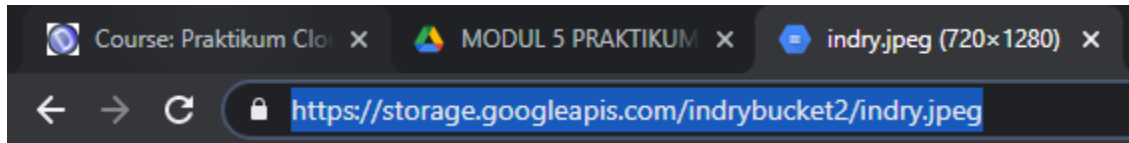
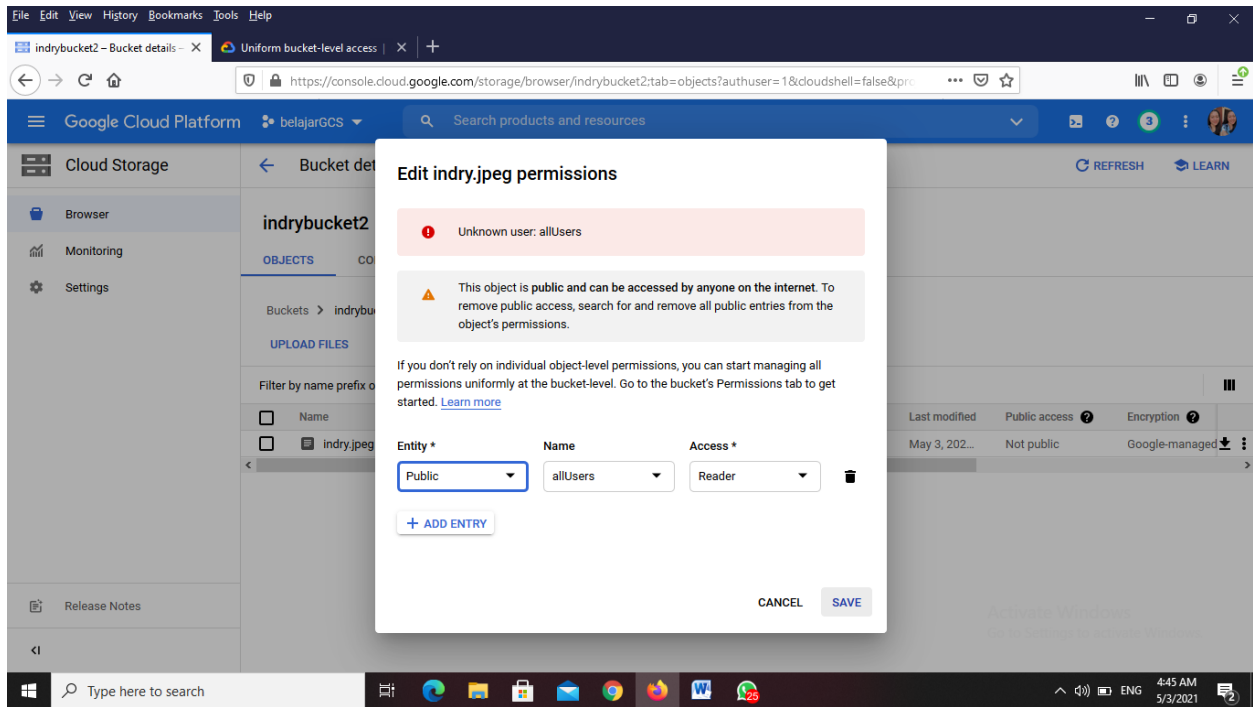
Go to Settings to activate Windows.

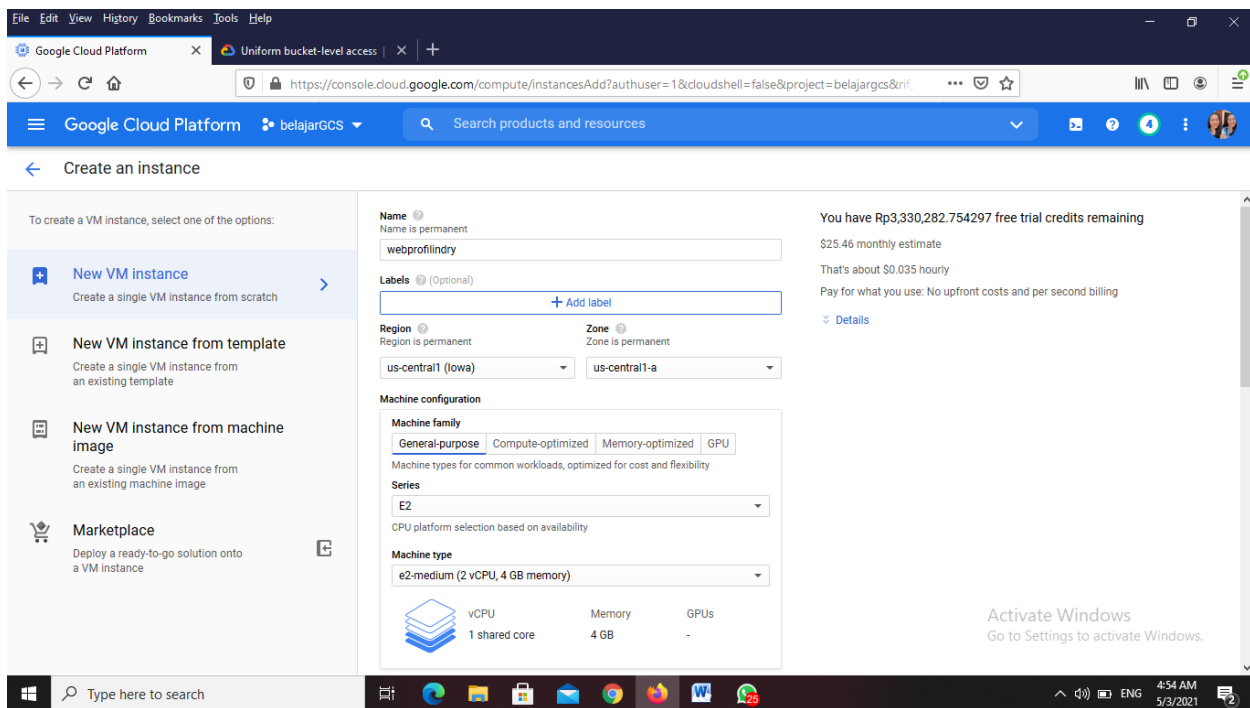
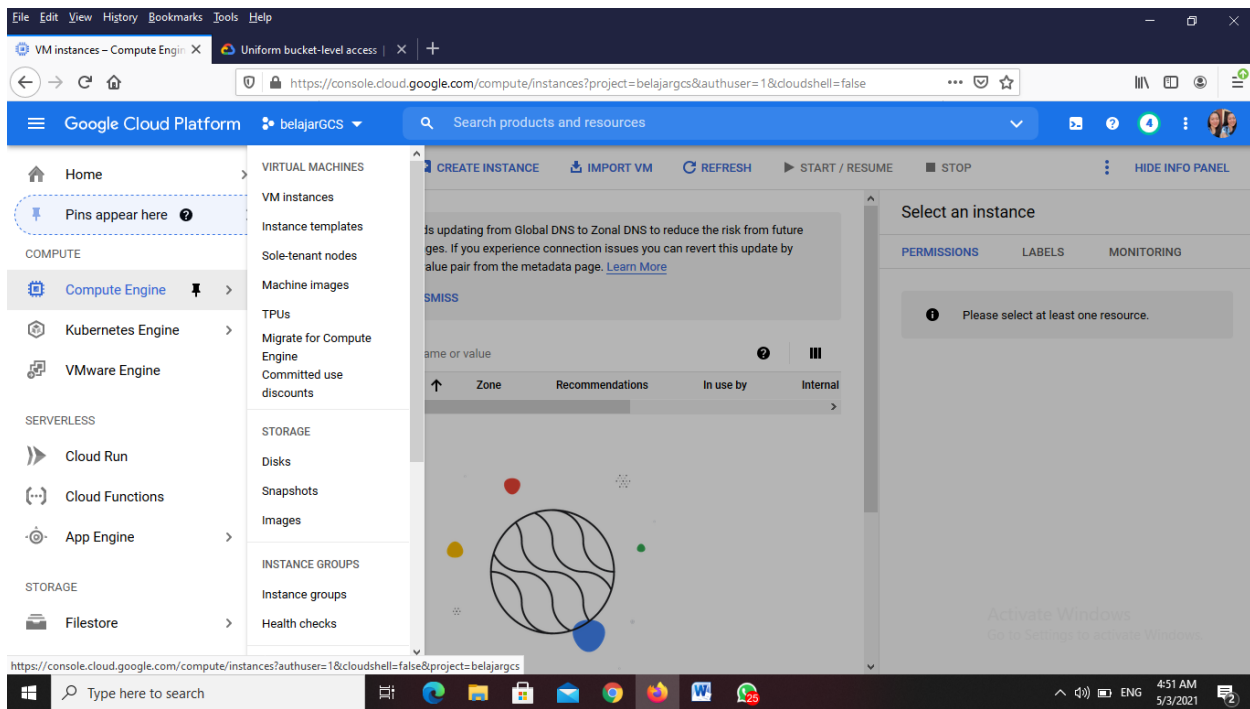
Type here to search

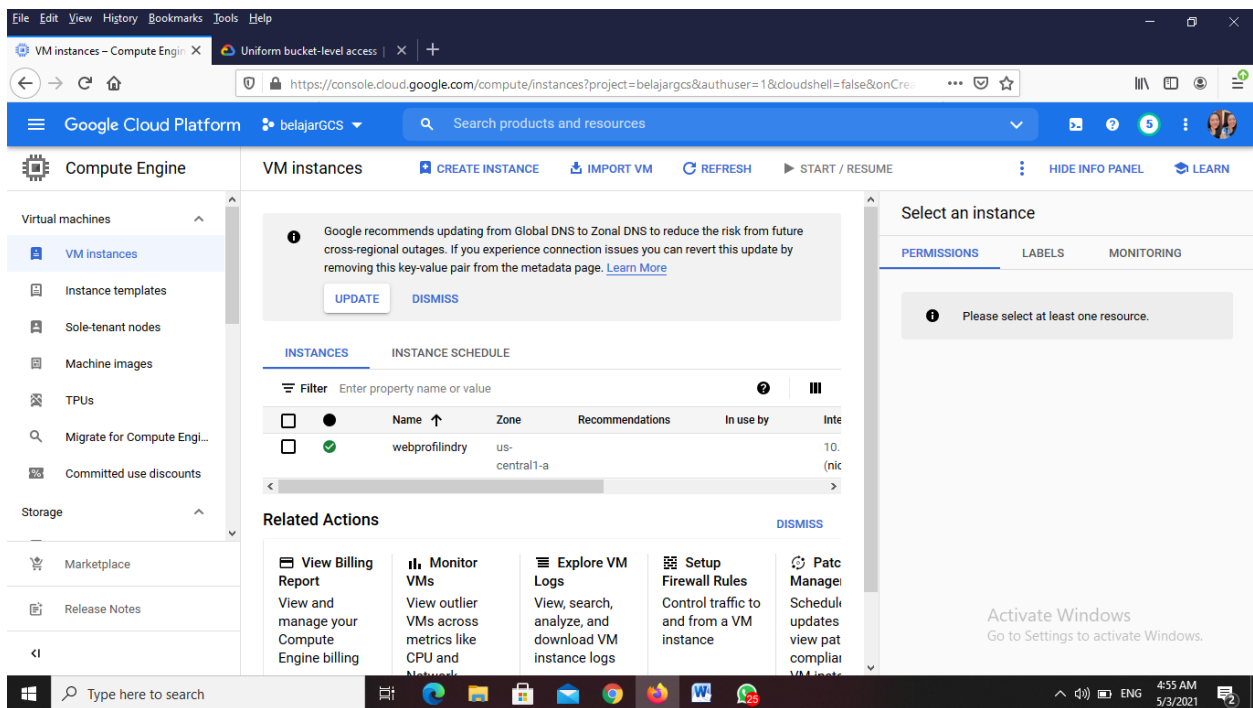
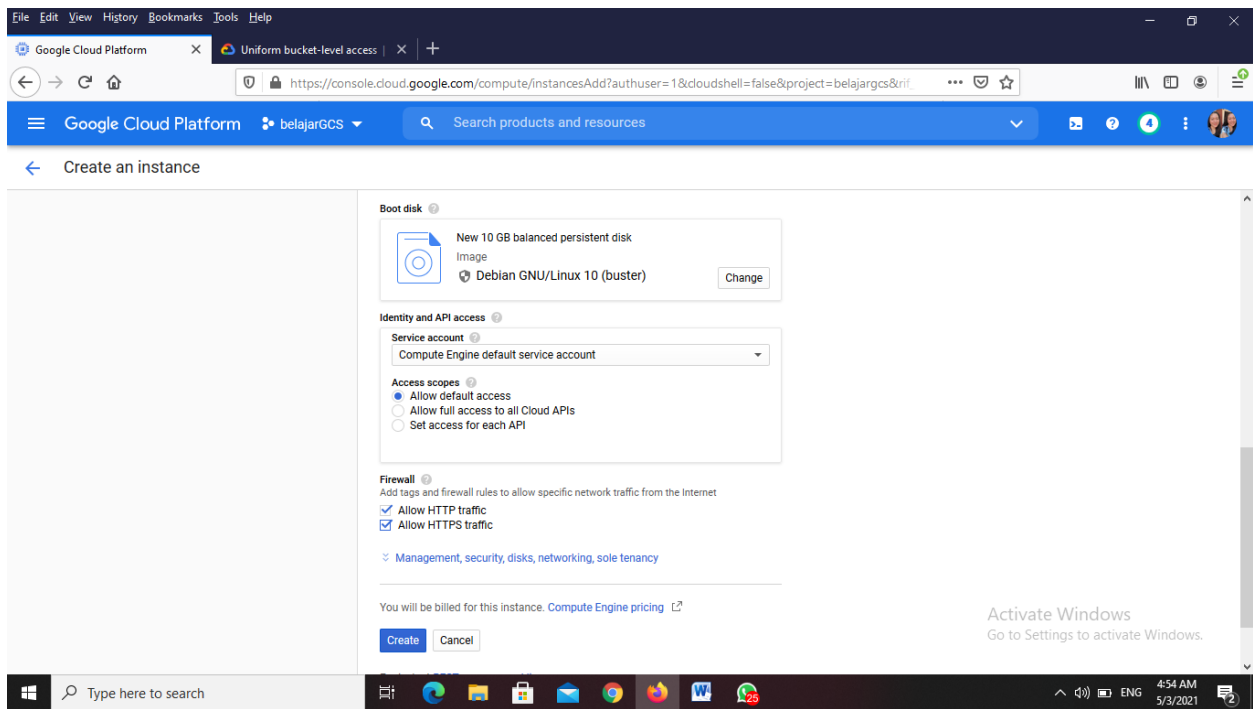
4:34 AM 5/3/2021











File Edit View History Bookmarks Tools Help

VM instances - Compute Engine | Uniform bucket-level access | +

https://console.cloud.google.com/compute/instances?project=belajargcs&authuser=1&dcloudshell=false&onCre...

Google Cloud Platform | belajarGCS | Search products and resources

Compute Engine | VM instances | CREATE INSTANCE | IMPORT VM | REFRESH | START / RESUME | HIDE INFO PANEL | LEARN

Virtual machines

- VM instances
- Instance templates
- Sole-tenant nodes
- Machine images
- TPUs
- Migrate for Compute Engi...
- Committed use discounts

Storage

- Marketplace
- Release Notes

Google recommends updating from Global DNS to Zonal DNS to reduce the risk from future cross-regional outages. If you experience connection issues you can revert this update by removing this key-value pair from the metadata page. [Learn More](#)

UPDATE DISMISS

INSTANCES INSTANCE SCHEDULE

Filter Enter property name or value

Recommendations	In use by	Internal IP	External IP	Connect
		10.128.0.2 (nic0)	35.238.93.35	SSH

Related Actions DISMISS

- View Billing Report: View and manage your Compute Engine billing
- Monitor VMs: View outlier VMs across metrics like CPU and Network
- Explore VM Logs: View, search, analyze, and download VM instance logs
- Setup Firewall Rules: Control traffic to and from a VM instance
- Patc Manager: Schedule updates view pat complia VM inst

Select an instance

PERMISSIONS LABELS MONITORING

Please select at least one resource.

Activate Windows  
Go to Settings to activate Windows.

Type here to search

4:55 AM 5/3/2021

```
Connected, host fingerprint: ssh-rsa 0 CB:7E:E4:B7:9E:06:AA:E1:23:E9:E4:91:E3:0A
:FC:BD:1A:40:35:8C:85:3F:24:78:F5:64:1D:D9:F8:2E:7A:14
Linux webprofilindry 4.19.0-16-cloud-amd64 #1 SMP Debian 4.19.181-1 (2021-03-19)
x86_64

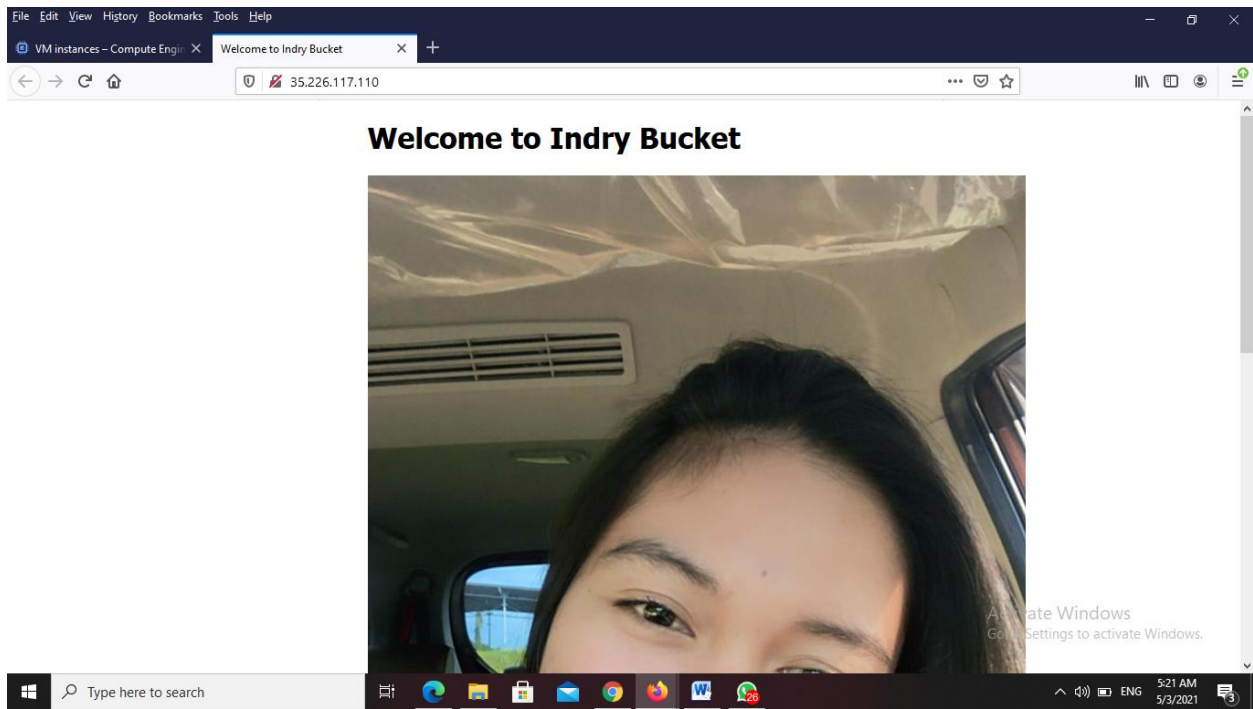
The programs included with the Debian GNU/Linux system are free software;
the exact distribution terms for each program are described in the
individual files in /usr/share/doc/*/copyright.

Debian GNU/Linux comes with ABSOLUTELY NO WARRANTY, to the extent
permitted by applicable law.
beatriceindry162000@webprofilindry:~$ sudo apt-get install nginx
```

```
beatriceindy162000@profilindry: ~ - Mozilla Firefox
https://ssh.cloud.google.com/projects/belajargcs/zones/us-central1-a/instances/profilindry?authuser=1&hl=en_US&projectNumber=778432451740&useAdminProxy=true
GNU nano 3.2 /var/www/html/index.nginx-debian.html

<!DOCTYPE html>
<html>
<head>
<title>Welcome to Indry Bucket</title>
<style>
  body {
    width: 35em;
    margin: 0 auto;
    font-family: Tahoma, Verdana, Arial, sans-serif;
  }
</style>
</head>
<body>
<h1>Welcome to Indry Bucket</h1>

</body>
</html>
```





# Welcome to nginx!

If you see this page, the nginx web server is successfully installed and working. Further configuration is required.

For online documentation and support please refer to [nginx.org](https://nginx.org).  
Commercial support is available at [nginx.com](https://nginx.com).

*Thank you for using nginx.*

Activate Windows  
Go to Settings to activate Windows.

