

# Dynamic Auto Churn Scoring

Select decision threshold

0,30

Number of clients

23,09K

Average cancellation score

0,079

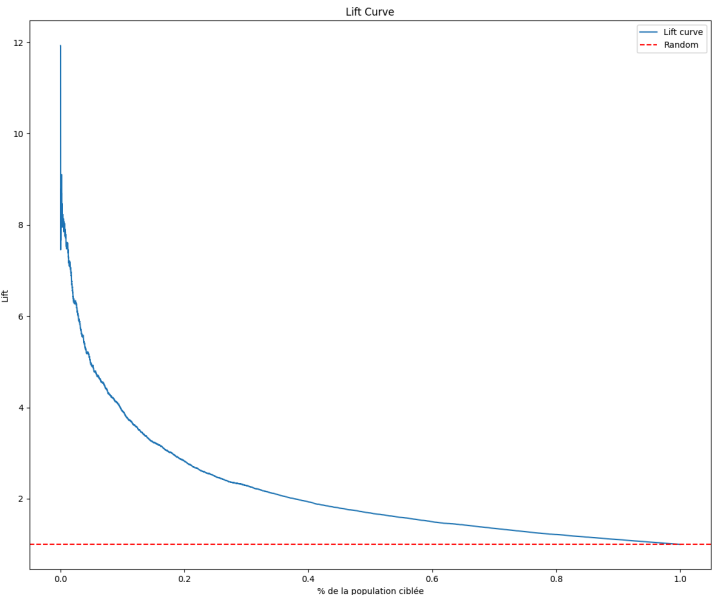
Average cancellation rate (%)

0,084

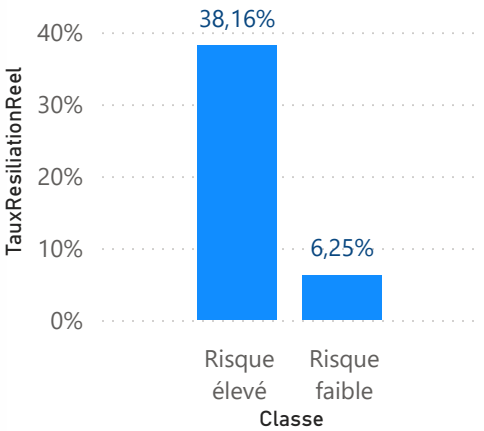
Confusion matrix

Observé		0		1
0		20206		953
1		1347		588

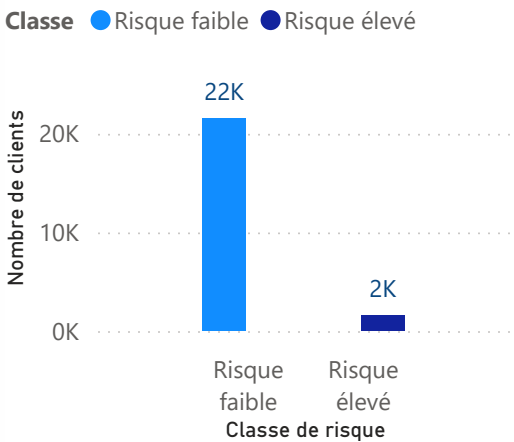
Lift curve



Actual churn rate by risk segment



Number of clients by risk class



Risk profile table

Variable	ValeurProfil
ECH_CON	fin_an, deb_an,
CDMARVEH	CITROEN, PEUGEOT, RENAULT
CD_FML	C, S, T
NOTAREFF	BL050, BL064, BL100
NIVBM	95, 50, 100
CD_CSP	7, , 5
CDUSGAUT	613, 611, 601
RN_VL_VH	6, 5, 7
MTPAATTC	[316,82 ; 29473,72]
DTOBTPDC	[2008, ; 13409,]
ANCCLI	[11688, ; 14664,]
DTPMRMCI	[10166, ; 13758,]
COEFPFLT	[0,85 ; 1,03]
DI	8,00
RESMH	6,00
RESDI	5,00
MH	4,00
SA	4,00

Percentage of clients by risk class

