

Math 139:  
Plane Analytic Geometry  
Notes and Problems

Nicholas Long

SFASU

## Introduction: "Learn to enjoy being stuck. It means you are about to learn something."

In this course you will learn about geometry by solving a carefully designed sequence of problems. It is important that you understand every problem. As hard as it is to imagine, you will occasionally want to have more questions to work on in order to fully understand the ideas in this class. Feel free to ask me about additional problems to consider when you are stuck. The notes and problems will refer back to previous parts, so I suggest you keep a binder with the notes and your work together and bring all of these materials to class and any office hours.

Unlike mathematics courses you have had in the past, solving a problem in this course will **always** have two components:

- Find a solution
- Explain how you know that your solution is correct.

This will help prepare you to use mathematics in the future, when there will not be someone to tell you if your solution is correct or not. That is also why it will be primarily up to you (the students) to assess the correctness of work done and presented in class. Let me say that again: If you are not convinced why something works, then there is a good chance that something is wrong in the work. This means that using the proper language (both written and spoken) and specificity are keys to effective communication. This class will teach you about the specificity and precision of mathematical language, so it is important that you practice and work on this. In order for you to understand the ideas in this class, you will need to evaluate other people's ideas, as well as your own, for correctness. These are probably the two most important skills you can get from this course.

The work in this class is *not about getting an answer* but rather **making sense** of the process and ideas involved in the problems. For this reason, justification in your work and ideas is very important. Why you did or tried something is just as important as what you did or what result you got. In

fact, clearly articulating your thought process will make you a more efficient thinker.

You are **NOT** alone in this course. The role of the instructor is to guide the discussion and make sure you have the resources to be successful. This usually means that I will introduce topics and ideas but we will work on the initial problems together. This will allow me to give you individual feedback and help ensure that everyone is able to get started on each sections work. I will collect homework and give you feedback on your work as well as a grade (see the syllabus for how this will work). If you don't have much of an explanation to your work, then I can't give you much in terms of meaningful feedback.

While this new learning environment can be a bit unsettling for students at first, you will get comfortable as you do more problems and get feedback from other students and the instructor. I am also here to help you outside of class time and expect you to find a way to get the help you need, whether face to face or over email. You will find that once you have thought about a problem for a little while, it will only take a little push to get unstuck.

Some Notation:

- $\mathbb{N} = \{0, 1, 2, 3, \dots\}$  is the set of natural numbers.
- $\mathbb{Z} = \{\dots - 3, -2, -1, 0, 1, 2, 3, \dots\}$  is the set of integers.
- $\mathbb{R}$  is the set of real numbers.
- $\mathbb{R}^2$  is the cartesian plane.
- $\mathbb{C} = \{a + bi | a, b \in \mathbb{R}\}$  is the set of complex numbers.
- DNMS is an acronym for 'Does not make sense'.
- DNE is an acronym for 'Does not exist'.
- #pf describes productive failure

Definitions will be bolded for some terms and others will have their own heading and number.

Many students use Desmos as a graphing tool and we will occasionally use Desmos in class. You can set up an account and download Desmos at <https://www.desmos.com/> .

# Chapter 1

## Algebra and Geometry

**First Day Assignment:** Please write a 1 page, typed Math Autobiography. You are encouraged to write candidly about your math experiences from elementary school until now. This assignment will be graded for effort only. I have put this assignment up on [d2l.sfasu.edu](http://d2l.sfasu.edu) so you can submit your work there if you don't want to have to print out your work.

Big Ideas:

- The symbols on the page mean something. Make sure you know what that meaning is.
- You can move the symbols in some ways to get an equivalent object (and hopefully more useful).

### 1.1 Algebra Problems

You have probably had several algebra classes (for some of you, it was last semester) where you learned a bunch of rules about how you were allowed to move symbols on a page. Algebra is a whole lot more useful than just memorizing how to do a bunch a problems. One of the most useful ways we will use algebra, especially in this course, is to trade the problem we have for one that is more familiar or similar to a problem we have already solved. In this way, it is as important to know what you are allowed to do in a symbolic setting as it is to understand how your problem relates to the algebra. Something we will emphasize this semester is that it should make sense **why** you are doing the algebra. In particular, you need to have a goal in mind before you start doing algebra.

Sometimes we will be using notation that is familiar to you and other times we will be using notation that you have not seen before. Since this

varies **greatly** from student to student, it is important for **you** to make sure you know what the symbols on the page mean. In the same way you wouldn't want to try to understand the plot of a story written in French until you could read French, you don't want to try to understand why we are doing some math without knowing what the symbols on the page mean. We will talk more about each of these ideas throughout the semester.

For our first set of problems, we will look at some basic ideas of how to transform English sentence descriptions of math into an equation and viceversa. We say that an equation makes a true statement if the right-hand side of the equation is equal to the left-hand side of the equation. For instance, the equation  $2 = 1 + 1$  is true and the equation  $2 = 3 \div 1$  is false.

**Question 1.** *Write an equation that describes the following sentence (Make sure to consider which side of the equation each expression should go on):*

*The sum of the squares of two numbers is the square of the sum of the two numbers.*

**Question 2.** a) *Give values for two numbers that shows an example of when the statement in Question 1 is false.*

b) *Give values for two numbers that shows an example of when the statement in Question 1 is true.*

**Question 3.** *Write an equation that describes the following sentence (Make sure to consider which side of the equation each expression should go on):*

*The difference of the squares of two numbers is the square of the differences of the two numbers.*

**Question 4.** a) *Give values for two numbers that shows an example of when the statement in Question 3 is false.*

b) *Give values for two numbers that shows an example of when the statement in Question 3 is true.*

Part of what make equations and algebra useful is that they can help us understand under what conditions a statement is true and when that statement is false. The previous questions shows how for different values of variables in our equations, the equation may be true or false. Equations that are true no matter what values are used are called identities (remember things like  $2a = a + a$  or  $\sin(\theta)^2 + \cos(\theta)^2 = 1$ ). While identities can be very useful, you spend a lot more of your mathematical career dealing with equations that are only true for some variable values. A collection of variable values that makes an equation true is called a **solution** to the equation.

**Question 5.** For each of the following equations, state how many variable values are needed to give a solution (you do not need to give a solution). In other words, how many variables would you need to give the value of in order to see if the right hand side equals the left hand side?

a)  $3x + 1 = 0$

b)  $3x + 1 = y$

c)  $x^2 + y^2 = 1$

d)  $\clubsuit - 2\heartsuit - 4 = 3\heartsuit + \spadesuit$

For the next several problems, we will be looking at equations that are not identities (they are not always true). In fact, the following equations are based off of common algebraic errors.

**Question 6.** For each of the following equations, give a set of variable values that is not a solution, i.e. give values for  $a$ ,  $b$ ,  $c$ , and,  $d$  such that each of the following statements are false. Your choices may be different for each part and you may want to do some algebra to simplify the expressions to make it easier to choose your variable values.

a)  $a(b + c) = ab + c$

b)  $a(b + c)^2 = (ab + ac)^2$

c)  $\frac{a}{b} + \frac{c}{d} = \frac{a+c}{b+d}$

d)  $\frac{a}{b} + \frac{c}{b} = \frac{a+c}{b}$

e)  $\frac{a+b}{c+b} = \frac{a}{c}$

f)  $\sqrt{a^2 + b^2} = a + b$

g)  $c\sqrt{a+b} = \sqrt{ca+cb}$

**Question 7.** For each of the following equations, give a set of variable values that is a solution, i.e. give values for  $a$ ,  $b$ ,  $c$ , and,  $d$  such that each of the following statements are true.

a)  $a(b + c) = ab + c$

b)  $a(b + c)^2 = (ab + ac)^2$

c)  $\frac{a}{b} + \frac{c}{d} = \frac{a+c}{b+d}$

d)  $\frac{a}{b} + \frac{c}{b} = \frac{a+c}{b}$

$$e) \frac{a+b}{c+b} = \frac{a}{c}$$

$$f) \sqrt{a^2 + b^2} = a + b$$

$$g) c\sqrt{a+b} = \sqrt{ca+cb}$$

**Information 8.** Sets are collections of objects, which you can think of as a way to describe what is in the collection and what is not in the collection. While we call a collection of objects a set, we call the things in the collection elements. Elements of a set can be numbers, letters, or just about anything.

You have probably seen sets before in math classes but we will go over a couple of ways to write them. You know you are working with a set when you see the brace that looks like  $\{$  or  $\}$ . The natural numbers can be written as  $\mathbb{N} = \{0, 1, 2, 3, \dots\}$ . Notice that you don't write out all of the numbers in  $\mathbb{N}$  since that would take too long. Similarly, you may have seen the integers written as  $\mathbb{Z} = \{\dots, -3, -2, -1, 0, 1, 2, 3, \dots\}$ . Basically you are writing out enough of the set in a patterned way that someone else would be able to say what is in the set and what is not. The symbol  $\in$  stands for "is an element of the set". For instance,  $2 \in \mathbb{N}$  would be read as "the number two is an element of the set of natural numbers" or more simply "two is in the natural numbers."

**Question 9.** The set  $A = \{2, 4, B, q, \heartsuit, \diamondsuit\}$ .

a) Is  $5 \in A$ ?

b) Is  $4 \in A$ ?

c) Is  $Q \in A$ ?

d) Is  $\diamondsuit \in A$ ?

**Question 10.** State whether each statement is true or false:

a)  $0 \in \mathbb{Z}$

b)  $-2 \in \mathbb{N}$

c)  $-9 \in \mathbb{Z}$

d)  $4 - 3 \in \mathbb{N}$

e)  $\frac{1}{2} \in \mathbb{Z}$

f)  $\sqrt{4} \in \mathbb{N}$

**Information 11.** *Set builder notation* is a very convenient way to describe sets since it does not rely on listing out all of the elements of the set, which usually can't be done. In general set builder notation looks like:

$\{ \text{the kinds of objects that are in the set} \mid \text{restrictions on the description} \}$

For instance,  $A = \{(x, y) \in \mathbb{R}^2 \mid x = y\}$  would be read as "A is the set of ordered pairs of real numbers  $(x, y)$  such that  $x$  is equal to  $y$ ". The set  $A$  can be written much more simply as  $\{(a, a) \mid a \in \mathbb{R}\}$  and can be described as "the set of points that have the same horizontal and vertical coordinate." You can already see that there is not just one way to write sets but they should all describe the sets as a collection of some objects (elements). Note that the first part of set builder notation tells what kind of objects are in the set and the second part tells us any restrictions. A couple of other common sets we will deal with are the rational numbers ( $\mathbb{Q} = \{\frac{m}{n} \mid m, n \in \mathbb{Z} \text{ \& } n \neq 0\}$ ) and the real numbers ( $\mathbb{R}$  is the set of numbers that have a decimal expansion).

The set of numbers in a certain range comes up so often that we have a specific notation for them. **Intervals** can be written as  $(a, b)$ ,  $(a, b]$ ,  $[a, b)$ , or  $[a, b]$  depending on whether the end points are included. For instance, the interval  $[-1, 3)$  is the set of real numbers between  $-1$  and  $3$  and includes  $-1$ , but does not include  $3$ . Unfortunately, the interval notation can cause confusion with the notation for things like points or vectors, so you usually have to use the context of the problem to know the difference between points and interval notation.

**Question 12.** a) If  $A = \{x \in \mathbb{R} \mid x \leq 1.23\}$ , is  $3 \in A$ ?

b) If  $A = \{x \in \mathbb{R} \mid x \leq 1.23\}$ , is  $0 \in A$ ?

c) If  $A = \{x \in \mathbb{R} \mid x \leq 1.23\}$ , is  $1.23 \in A$ ?

d) Write the interval  $(-2.1, 4]$  as a set using set builder notation.

e) Write the set of points in the plane where the  $x$ -coordinate is four times larger than the  $y$ -coordinate using set builder notation.

f) Write the set of points in the plane that are on the graph of  $y = 3x^2 + 1$  using set builder notation.

g) If the set  $B$  is the interval  $[2.1, 5)$ , write the set of real numbers that are **not** in  $B$  using set builder notation.

**Superstar Bonus Question:** Use set builder notation to give the solution sets for each of the following equations. In other words, for what values of  $a$ ,  $b$ ,  $c$ , and  $d$  are each of the following statements true. Be sure to give **all** possible values. It will be very helpful to simplify these equations with valid algebraic steps.



- a)  $a(b + c) = ab + c$
- b)  $a(b + c)^2 = (ab + ac)^2$
- c)  $\frac{a}{b} + \frac{c}{d} = \frac{a+c}{b+d}$
- d)  $\frac{a}{b} + \frac{c}{b} = \frac{a+c}{b}$
- e)  $\frac{a+b}{c+b} = \frac{a}{c}$
- f)  $\sqrt{a^2 + b^2} = a + b$
- g)  $c\sqrt{a+b} = \sqrt{ca+cb}$
- h)  $a^2 + b^2 = (a+b)^2$
- i)  $(a-b)^2 = a^2 - b^2$

**Information 13.** As we said earlier, algebra is extremely useful in transforming problems into a more familiar setting while keeping the same solution sets or obtaining a more familiar form. For instance, I wouldn't expect you to know what the graph of

$$\sqrt{(x-1)^2 + (y-2)^2} = \sqrt{(x+1)^2 + (y-0)^2}$$

looks like but you could algebraically simplify to the more familiar

$$y = -x + 1$$

You have a lot of training in how to do this but we will practice this throughout this course. We will start looking at how to make our expression fit a particular form, a skill that will be immensely helpful in this course.

**Question 14.** a) Make  $(y-3) = \left(\frac{5-3}{-1-2}\right)(x-2)$  fit the form  $y = mx + b$ . What are the values of  $m$  and  $b$ ?

b) Make  $(y-3) = \left(\frac{5-3}{-1-2}\right)(x-2)$  fit the form  $\frac{x}{a} + \frac{y}{b} = 1$ . What are the values of  $a$  and  $b$ ?

**Question 15.** a) For what values of  $A$  and  $q$  can the expression  $3x + 2$  be written in the form  $A(x + q)$ ?

b) For what values of  $A$  and  $q$  can the expression  $3 + 2x$  be written in the form  $A(x - q)$ ?

**Question 16.** a) Expand  $(x - a)^2$

b) What value should  $\star$  be so that  $x^2 - 4x + \star$  is of the form  $(x - \alpha)^2$ ? What is  $\alpha$  for your expression?

- c) What about for  $x^2 + 9x + \underline{\star}$ ?
- d) Or  $2x^2 - \frac{2}{3}x + \underline{\star}$ ?
- e) For what value of  $\star$  will  $2x^2 - \frac{2}{3}x + \underline{\star}$  be of the form  $\beta(x - \alpha)^2$ ?

## 1.2 Coordinates and Points

Big Idea:

- We will look at the ideas of points and their coordinates as well as their uses in both one-dimension (the number line) and two-dimensions (the Cartesian Plane).

**Question 17.** Draw and label a number line in the space below.

*Describe the process you did to draw your number line and put a coordinate system to it. There should be three steps:*

- a)
- b)
- c)

**Information 18.** A **point** is a location, usually denoted by a capital letter like  $P$  or  $Q$ . A point is usually described by some measurement (or measurements) called a coordinate (which depends on a coordinate system). We will talk about different ways to give coordinates several times in this course but for now we will use the typical (rectangular) coordinate ideas. In other words, the way we will describe a point (a location) is by giving its signed (positive or negative) distance from the origin of our coordinate system.

*It would not make sense to say that my house is 1.8 miles. It would make sense to say that my house is 1.8 miles away from my office or that my house is .4 miles away from the high school. While the location of my house does not change, the way we describe the location is relative to where we begin measuring. This is the difference between distance and coordinates.*

**Question 19.** Draw and label a number line. Label the following points (we will use these points through Question 22:

$$P_1 = (2)$$

$$P_2 = (-3)$$

$$P_3 = (4)$$

Why are the parentheses needed?

**Question 20.** Using the points from Question 19, answer the following questions.

- a) How far is  $P_1$  from  $P_2$ ?
- b) How far is  $P_2$  from  $P_1$ ?
- c) What about  $P_3$  and  $P_1$ ?
- d) In general, if a point  $P$  has coordinate  $a$  (written as  $P = (a)$ ) and point  $Q$  has coordinate  $b$  (written as  $Q = (b)$ ), how far is  $P$  from  $Q$ ? Check your answer using the values from previous three parts.

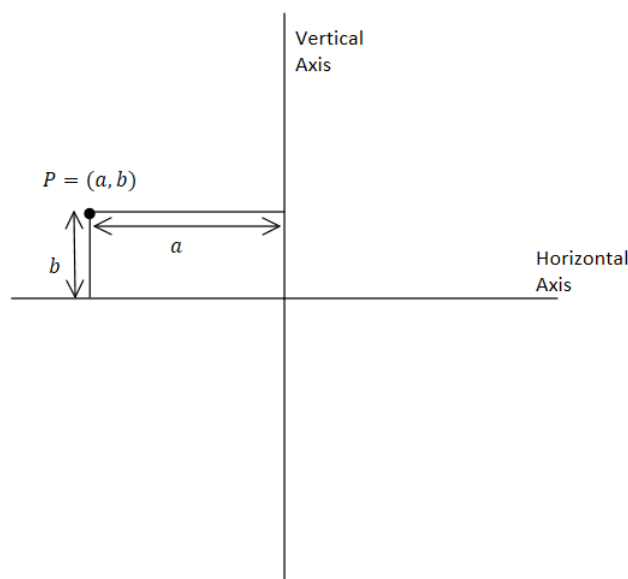
**Question 21.** When describing a change, be sure to tell how much of a change occurred and what direction the change was in. Using the points from Question 19, answer the following questions.

- a) Use a sentence to describe the change that occurs going from  $P_1$  to  $P_2$ ?
- b) Use a sentence to describe the change that occurs going from  $P_1$  to  $P_3$ ?
- c) Use a sentence to describe the change that occurs going from  $P_2$  to  $P_1$ ?

**Question 22.** We said earlier that the coordinate of a point can change depending on the coordinate system used. Remember that a point (a location) does not change if we switch coordinate systems but the way we describe the location (called the coordinate or coordinates) will change.

- a) If you put your origin at  $P_1$ , how could you write the new coordinate, which we will call  $\hat{x}$ , in terms of the old coordinate  $x$ ?
- b) Using your answer, give the coordinates of  $P_1$ ,  $P_2$ , and  $P_3$  in both coordinate systems. Hint: draw two overlapping coordinate systems for both  $x$  and  $\hat{x}$ .

**Information 23.** In two dimensions, we have two axes since we measure locations with two measurements. We usually measure the two coordinates as signed distances from the vertical axis (called the horizontal coordinate) and the horizontal axis (called the vertical coordinate). Coordinates are usually given as an ordered pair of the form (horizontal coordinate, vertical coordinate).



**Question 24.** Draw a two dimensional coordinate system. (Did you have the same three steps as in Question 17?). Make sure you draw large graphs (about a quarter page) so that you (and I) will be able to see and label all of your work.

Draw and label the following points or collections of points with the corresponding letter:

- a) the origin
- b) the point that is 5 units above the horizontal axis and 3 units to the left of the vertical axis
- c) the set of points with horizontal coordinate 1. Be sure to plot and label all points that satisfy this description.
- d) the set of points with the same value for the horizontal and vertical coordinate. Be sure to plot and label all points that satisfy this description.

- e) *the set of points with horizontal coordinate equal to the square of the vertical coordinate. Be sure to plot and label all points that satisfy this description.*

**Question 25.** a) *Describe what the coordinates of points in the first quadrant have in common.*

b) *What about the second quadrant?*

c) *What about the vertical axis?*

d) *What about the fourth quadrant?*

### 1.2.1 Applications of Coordinates

**Question 26.** a) *Look at a map of Manhattan (NY not KS). Where should the axes be placed so that the street numbers make sense as coordinates? In other words, where should the axes be placed so that the points on 5th Street or 5th Avenue have a coordinate of 5. (The coordinate axes do not need to go on a street and some of the distances may not be exactly the same but do the best you can.)*

b) *What is at the origin?*

c) *What are the coordinates of Carnegie Deli?*

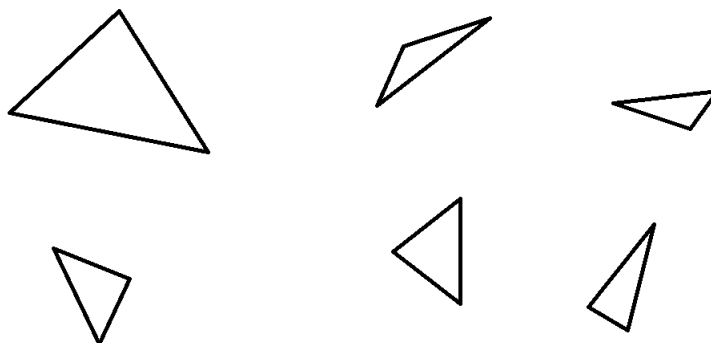
**Question 27.** a) *Look at a map of Washington DC. Where are the axes placed so that the street numbers (and letters) make sense as coordinates?*

b) *What are the coordinates of the International Spy Museum?*

**Question 28.** a) *Look at a map of Lincoln NE. Where are the axes placed so that the street numbers (and letters) make sense as coordinates?*

b) *What are the coordinates of the Nebraska State Capitol Building?*

**Question 29.** *Draw a set of axes on each triangle such that each of the vertices is on an axis. Hint: All the sides of the triangles do not need to be on the axes.*



**Question 30.** *Given any triangle, can you always draw axes such that each triangle has all of its vertices (corners) on the axes? If so, describe how to draw the axes. If not, give an example of a triangle which cannot have its vertices on some set of axes.*

### 1.2.2 Changes in Coordinates

Big Ideas:

- Using changes in coordinates to measure distance between points.
- Using changes in coordinates to find intermediate points.

**Information 31.** *The line segment between points  $P$  and  $Q$  is denoted  $\overline{PQ}$ . Remember that when describing change, you need to give both the amount of change and the direction.*

**Question 32.** *Let  $P_1 = (3, -1)$  and  $P_2 = (-2, 1)$ .*

- What is the horizontal change (sometimes called  $\Delta x$ ) that occurs in going from  $P_1$  to  $P_2$ ?*
- What is the vertical change (sometimes called  $\Delta y$ ) that occurs in going from  $P_1$  to  $P_2$ ?*
- Draw a graph with  $P_1$ ,  $P_2$ , and  $\overline{P_1P_2}$ . Now label  $\Delta x$  and  $\Delta y$  on your graph.*
- Using your picture, how long is  $\overline{P_1P_2}$  in terms of  $\Delta x$  and  $\Delta y$ ?*

**Information 33.** *If  $P = (a, b)$  and  $Q = (c, d)$ , then the length of  $\overline{PQ}$  is given by  $\sqrt{(c-a)^2 + (d-b)^2}$ . This is known as the **distance formula between two points**. Hopefully your picture from the previous problem shows you why  $(\text{length of } \overline{PQ})^2 = (\Delta x)^2 + (\Delta y)^2$ .*

**Question 34.** On a new set of coordinate axes, label the following points:

$$P_1 = (1, 0), P_2 = (0, 1), P_3 = (-2, 2), P_4 = (1, -2), \text{ and } P_5 = (-3, -1)$$

- a) Draw the following line segments:  $\overline{P_1P_2}$ ,  $\overline{P_4P_2}$ ,  $\overline{P_2P_1}$ , and  $\overline{P_5P_3}$
- b) What is the length of  $\overline{P_1P_2}$ ?
- c) What is the length of  $\overline{P_4P_2}$ ?
- d) What is the length of  $\overline{P_2P_1}$ ?
- e) What is the length of  $\overline{P_5P_3}$ ?

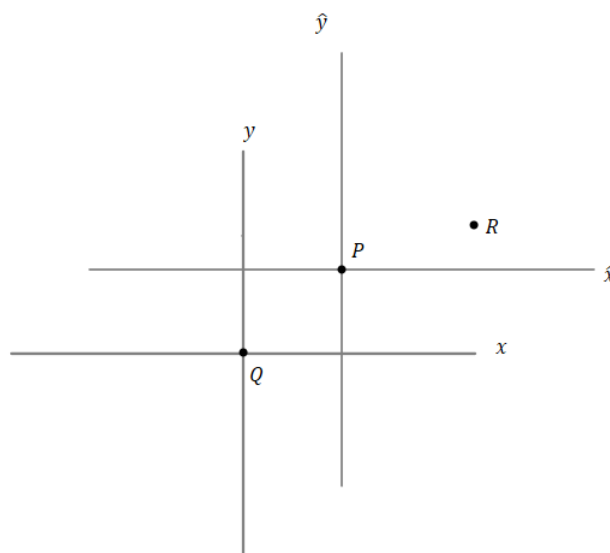
**Question 35.** a) On a new set of coordinate axes, label the following points:

$$P_1 = (1, 0), P_2 = (0, 1), P_3 = (-2, 2), P_4 = (1, -2), \text{ and } P_5 = (-3, -1)$$

- b) With a different color, draw a new set of axes with its origin at  $P_3$ . We will call these new coordinates  $(\hat{x}, \hat{y})$ .
- c) Give the  $\hat{x}\hat{y}$ -coordinates of the following points. Note that the other points are still in the same location relative to  $P_3$  but their coordinates have changed because the location of the axes has changed.
  - (a)  $P_1 =$
  - (b)  $P_2 =$
  - (c)  $P_3 =$
  - (d)  $P_4 =$
  - (e)  $P_5 =$

**Question 36.** Given the graph below, answer the following questions:

- a) What are the  $xy$ -coordinates of point  $Q$ ?
- b) What are the  $\hat{x}\hat{y}$ -coordinates of the point  $P$ ?
- c) If the point  $P$  has  $xy$ -coordinates of  $(h, k)$ , give the  $\hat{x}\hat{y}$ -coordinates of the point  $Q$ ? Hint: Think about what change there would be to go from  $Q$  to  $P$ . Then consider  $P$  to  $Q$ .
- d) If the point  $R$  has  $xy$ -coordinates of  $(a, b)$ , give the  $\hat{x}\hat{y}$ -coordinates of the point  $R$ ?



**Question 37.** a) Using your work from Question 36, how could you write the  $xy$ -coordinates of a point in terms of the  $\hat{x}\hat{y}$ -coordinates? In other words, write  $x = \underline{\hspace{2cm}}$  and  $y = \underline{\hspace{2cm}}$  in terms of  $\hat{x}$ ,  $\hat{y}$ ,  $h$ , and  $k$ .

b) Using your work from Question 36, how could you write the  $\hat{x}\hat{y}$ -coordinates of a point in terms of the  $xy$ -coordinates? In other words, write  $\hat{x} = \underline{\hspace{2cm}}$  and  $\hat{y} = \underline{\hspace{2cm}}$  in terms of  $x$ ,  $y$ ,  $h$ , and  $k$ .

**Question 38.** What point is one third of the way from the origin to  $(0, 7)$ ? Draw a picture to make sure your answer makes sense.

**Question 39.** What point is one third of the way from the origin to  $(-3, 0)$ ? Draw a picture to make sure your answer makes sense.

**Question 40.** What point is one third of the way from the origin to  $(-3, 7)$ ? Draw a picture to make sure your answer makes sense.

**Question 41.** What point is one third of the way from  $(-3, 7)$  to the origin? This answer should be different than the previous problem. Draw a picture to make sure your answer makes sense.

**Question 42.** Using the ideas from the previous problems, namely that change can be measured in each coordinate separately, what point is one third of the way from  $(x_1, y_1)$  to  $(x_2, y_2)$ ? Be sure to state your answer in terms of  $x_1$ ,  $y_1$ ,  $x_2$ , and  $y_2$ .

**Question 43.** What point is the fraction  $t$  of the way from  $(x_1, y_1)$  to  $(x_2, y_2)$ ? Be sure to state your answer in terms of  $x_1$ ,  $y_1$ ,  $x_2$ , and  $y_2$ . The fraction  $t$  was  $\frac{1}{3}$  in the previous problems.



**Question 44.** Use your answer to the previous question to find the following:

- The point that is two fifths of the way from  $(-1, 3)$  to  $(6, -5)$ . Draw a picture to make sure your answer makes sense.
- The point that is one quarter of the the way from  $(4, -2)$  to  $(9, 0)$ . Draw a picture to make sure your answer makes sense.
- The point on the line through  $(4, -7)$  and  $(3, 0)$  that is twice as far from  $(4, -7)$  as it is from  $(3, 0)$ . Draw a picture to make sure your answer makes sense.
- Find a second point that satisfies the previous statement. Draw a picture to make sure your answer makes sense.

### 1.3 Change and Vectors

We have already seen several places where measuring a change is useful. In this section, we will talk about vectors and how they are a great computational tool for describing change and computing various properties.

Big Ideas:

- Vectors as a measure of change from one point to another.
- How to draw vectors and manipulate combinations of vectors geometrically.
- How to compute with vector components.

**Question 45.** a) On a new set of coordinate axes, label the following points:

$$P_1 = (1, 0), P_2 = (0, 1), P_3 = (-2, 2), P_4 = (1, -2), \text{ and } P_5 = (-3, -1)$$

- Use a sentence to describe the change that occurs going from  $P_1$  to  $P_2$ ? Be sure to describe the directions in which the change occurs and how much of a change occurs in each direction.
- What about from  $P_1$  to  $P_3$ ?
- What about from  $P_4$  to  $P_5$ ?

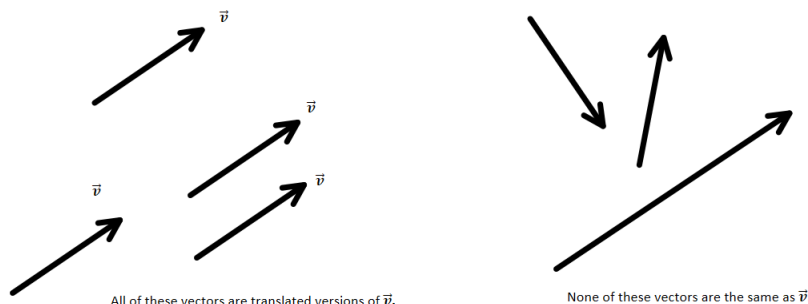
**Information 46.** The **directed line segment** from  $P$  to  $Q$  is denoted by  $\overrightarrow{PQ}$  and measures the change in coordinates that occurs going from  $P$  to  $Q$ . Directed line segments  $\overrightarrow{AB}$  and  $\overrightarrow{CD}$  are **equivalent** if they represent the same change (in both length and direction).

**Question 47.** If  $P_1 = (1, 2)$ ,  $P_2 = (-1, 4)$ , and  $Q_1 = (2, -3)$ , for what point  $Q_2$  will the directed line segments  $\overrightarrow{P_1P_2}$  and  $\overrightarrow{Q_1Q_2}$  be equivalent? Draw a picture to make sure your answer makes sense.

**Question 48.** If  $P_1 = (-2, 3)$  and the midpoint of  $\overrightarrow{P_1P_2}$  is  $(1, 0)$ , what are the coordinates of  $P_2$ ?

**Question 49.** If  $P_2 = (4, 3)$  and the midpoint of  $\overrightarrow{P_1P_2}$  is  $(-1, 2)$ , what are the coordinates of  $P_1$ ?

**Information 50.** A **vector** is an equivalence class of directed line segments (a set of directed line segments that all measure the same change). A vector is a way of measuring change that doesn't have a fixed starting or ending point. Because of this property, vectors can be translated (moved up, down, left, or right) and will remain the same vector. Stretching or rotating a vector will give a different vector though.



Directed line segments are said to be a representative of a vector. Vectors are denoted by bold face lower case letters (usually  $\mathbf{u}$ ,  $\mathbf{v}$ , and  $\mathbf{w}$ ). Since we can't write in bold font with handwriting, vectors can also be written as  $\vec{u}$ ,  $\vec{v}$ , and  $\vec{w}$ .

Vectors are specified by their components which are the changes in the horizontal and vertical coordinates. For instance, the vector  $\vec{v} = \langle \alpha, \beta \rangle$  corresponds to a change of  $\alpha$  in the horizontal coordinate and  $\beta$  in the vertical coordinate.

**Question 51.** a) If  $\vec{v}$  is represented by the change from  $(0, 1)$  to  $(3, -2)$ , what are the components of  $\vec{v}$ ?

b) What is the length of  $\vec{v}$ ? Draw a picture to help yourself out here.

**Question 52.** If  $\vec{u}$  is represented by the change from  $(2, 0)$  to  $(-1, 1)$ , what angle does  $\vec{u}$  make with the positive horizontal axis? Give an exact answer, by this I mean don't use a calculator at all. Exact answers can include square roots or inverse trig functions. For example,  $\sqrt{2}$ ,  $\sin(1/2)$ ,

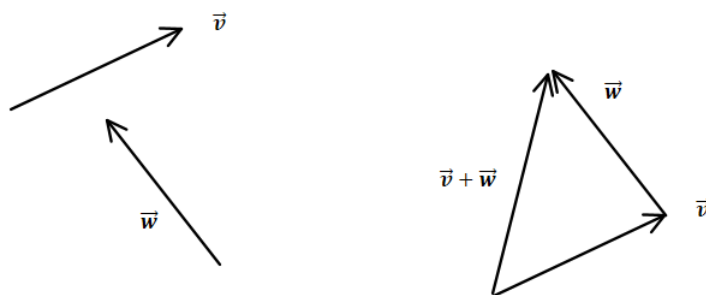
and  $\tan^{-1}(2) + \pi$  are examples of exact answers. Remember that angles are measured counterclockwise.

**Question 53.** If  $\vec{v} = \langle -2, 2 \rangle$  with initial point  $(9, -3)$ , what is the endpoint? What is the length of  $\vec{v}$ ?

**Question 54.** If  $\vec{v} = \langle a, b \rangle$ , what is the length of  $\vec{v}$ ? The length of  $\vec{v}$  is denoted  $|\vec{v}|$ .

**Information 55.** Vectors are represented visually by an arrow with the proper change in the horizontal and vertical coordinates given by their components. A vector in **standard position** is a vector that has initial point at the origin. Two vectors are equal if they have the same components.

The sum of two vectors is computed as the sum of their components. Graphically, vectors are added using the tip to tail rule. If you are adding vector  $\vec{v}$  to  $\vec{w}$ , then you would translate  $\vec{w}$  so that the start of  $\vec{w}$  (the tail) is at the same point as the end of  $\vec{v}$  (the tip). In other words, you need to start  $\vec{w}$  exactly where  $\vec{v}$  ends. The sum of  $\vec{v}$  and  $\vec{w}$  corresponds to the change from the tail of  $\vec{v}$  to the tip of  $\vec{w}$ .



The scalar multiplication of  $\vec{v}$  by a number  $c$  is given by  $c\vec{v} = c\langle a, b \rangle = \langle ca, cb \rangle$ . The zero vector,  $\vec{0}$ , represents no change.

**Question 56.** What are the components of  $\vec{0}$ ?

**Question 57.** Let  $\vec{u} = \langle 3, 2 \rangle$ ,  $\vec{v} = \langle -2, 1 \rangle$  and  $\vec{w} = \langle 1, -2 \rangle$ .

a)  $\vec{u} + \vec{v} =$

b) Draw a graph showing the tip to tail addition of  $\vec{u} + \vec{v}$ . Make sure you start  $\vec{v}$  where  $\vec{u}$  ends.

c)  $\vec{v} + \vec{u} =$

d) Draw a graph showing the tip to tail addition of  $\vec{v} + \vec{u}$ . Make sure you start  $\vec{u}$  where  $\vec{v}$  ends.

e) Compute the following:

(a)  $3\vec{w} =$

(b)  $2\vec{u} =$

(c)  $3\vec{w} + 2\vec{u} =$

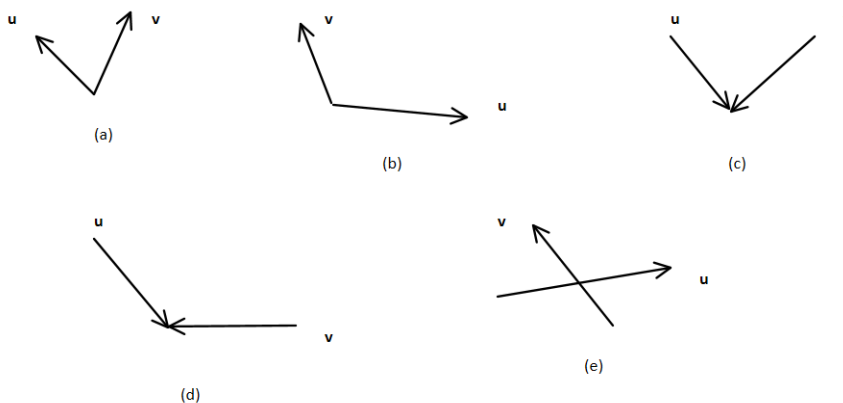
f) Graph the three vectors using the proper tip to tail to verify you have the correct answer.

**Question 58.** a) What vector would you need to add to  $\langle 3, 4 \rangle$  to get  $\langle -2, 7 \rangle$ ?

b) What vector would you need to add to  $\langle -2, 7 \rangle$  to get  $\langle 3, 4 \rangle$ ?

**Question 59.** If Homer's house is at  $(1, 0)$ , the nuclear plant is at  $(4, -1)$ , and Moe's Tavern is at  $(6, -4)$ , draw the vectors that represent Homer going from his house to the nuclear plant and from the nuclear plant to Moe's. What vector is the net result of Homer's travels (what is the total change that has occurred)? Draw a graph to illustrate your answer and give the components of each the vectors.

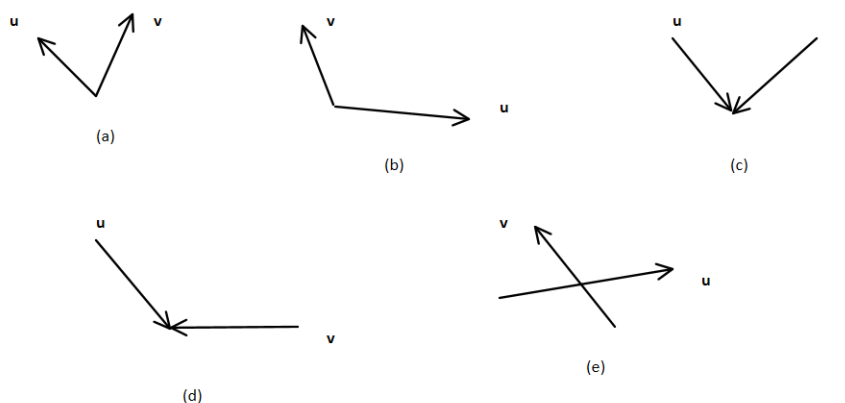
**Question 60.** Given the vectors below, draw  $\vec{v} + \vec{u}$ . Remember you can translate vectors to start or end where ever you want, but you can not rotate or stretch them.



**Question 61.** Given the vectors below, draw the vector  $\vec{x}$ , where  $\vec{x}$  is what you need to add to  $\vec{u}$  to get  $\vec{v}$ . Algebraically, this corresponds to

$$\underline{\hspace{2cm}} + \vec{x} = \underline{\hspace{2cm}}$$

Remember you can translate vectors to start or end where ever you want, but you can not rotate or stretch them.



**Question 62.** Make sure you give all possible answers for the following questions. If  $\vec{v} = \langle -3, 1 \rangle$ ,

- what vector(s) has twice the length of  $\vec{v}$  and the same direction as  $\vec{v}$ ?
- what vector(s) has the same length of  $\vec{v}$  but is in the opposite direction of  $\vec{v}$ ?
- what vector(s) have the same length as  $\vec{v}$  but is in a perpendicular direction to  $\vec{v}$ ?
- what vector(s) do you need to add to  $\vec{v}$  to get  $\langle 2, 2 \rangle$ ?
- what vector(s) is in the same direction as  $\vec{v}$  but has length 1?

**Information 63.** The vector  $\vec{u} - \vec{v}$  is the vector needed to add to  $\vec{v}$  in order to get  $\vec{u}$ . Algebraically, this looks like  $\vec{v} + (\vec{u} - \vec{v}) = \vec{u}$ .

**Question 64.** If  $\vec{u} = \langle 3, -2 \rangle$  and  $\vec{v} = \langle 2, 1 \rangle$ , draw the following vectors and give their components:

- $\vec{u} + \vec{v}$
- $2\vec{v} + 3\vec{u}$
- $\vec{u} - \vec{v}$
- $\vec{v} - \vec{u}$
- $3\vec{u} - 2\vec{v}$

**Information 65.** Note here that all of the calculations for vectors have been very easy in terms of components since vector addition, vector subtraction, and scalar multiplication all work componentwise.

Vectors  $\vec{u}$  and  $\vec{v}$  are parallel if  $\vec{u} = c\vec{v}$  for some real number  $c$ .

**Question 66.** Give a vector that is parallel to  $\vec{v}$  (but not  $\vec{v}$ ):

- a)  $\vec{v} = \langle 1, 2 \rangle$
- b)  $\vec{v} = \langle -3, 0 \rangle$
- c)  $\vec{v} = \langle -2, 7 \rangle$
- d)  $\vec{v} = \langle 0, 0 \rangle$

**Question 67.** If  $\vec{u} = \langle 3, -2 \rangle$  and  $\vec{v} = \langle \clubsuit, 1 \rangle$ , for what value(s) of  $\clubsuit$  will  $\vec{v}$  and  $\vec{u}$  be parallel? Draw a picture to make sense of your answer.

**Question 68.** If  $\vec{u} = \langle 3, 0 \rangle$  and  $\vec{v} = \langle \clubsuit, 1 \rangle$ , for what value(s) of  $\clubsuit$  will  $\vec{v}$  and  $\vec{u}$  be parallel? Draw a picture to make sense of your answer.

**Question 69.** Are parallel vectors always in the same direction? Give examples to show why or why not.

### 1.3.1 The Dot Product

Big Ideas:

- Compute the dot product of two vectors
- Understand the relationship between the dot product, vector lengths, and angles between vectors.
- Compute projections and orthogonal complements both algebraically and geometrically.

**Information 70.** The dot product of  $\vec{u}$  and  $\vec{v}$  is given by

$$\vec{u} \cdot \vec{v} = \langle a_1, b_1 \rangle \cdot \langle a_2, b_2 \rangle = a_1 a_2 + b_1 b_2$$

Notice that the dot product of two vectors gives you a scalar (a number), not a vector. In the next problem, we will practice computing the dot product and try to figure out what the dot product measures.

**Question 71.** Let  $\vec{v}_1 = \langle 2, 1 \rangle$ ,  $\vec{v}_2 = \langle 3, 1 \rangle$ ,  $\vec{v}_3 = \langle -1, 2 \rangle$ , and  $\vec{v}_4 = \langle 4, 2 \rangle$ . Answer the following:

- a)  $\vec{v}_1 \cdot \vec{v}_1 =$
- b)  $\vec{v}_2 \cdot \vec{v}_2 =$
- c) In general, how is  $\vec{w} \cdot \vec{w}$  related to the length of  $\vec{w}$ ?

d)  $\vec{v}_1 \cdot \vec{v}_2 =$

e)  $\vec{v}_2 \cdot \vec{v}_1 =$

f) How is  $\vec{w} \cdot \vec{u}$  related to  $\vec{u} \cdot \vec{w}$ ?

g)  $\vec{v}_4 \cdot \vec{v}_2 =$

h) Since  $\vec{v}_4 = 2(\vec{v}_1)$ , how is  $\vec{u} \cdot \vec{w}$  related to  $(2\vec{u} \cdot \vec{w})$ ?

i)  $\vec{v}_1 \cdot \vec{v}_4 =$

j) If  $\vec{w}$  and  $\vec{u}$  are parallel, how is  $\vec{w} \cdot \vec{u}$  related to the lengths of  $\vec{w}$  and  $\vec{u}$ ?

k)  $\vec{v}_1 \cdot \vec{v}_3$

l)  $\vec{v}_4 \cdot \vec{v}_3$

m) Draw a graph of  $\vec{v}_1$ ,  $\vec{v}_3$ , and  $\vec{v}_4$  in standard position.

n) What is the angle between  $\vec{v}_1$  and  $\vec{v}_3$ ?

**Information 72.** The following formula gives the geometric relationship between the dot product of two vectors and the length and angle of the vectors. Note that the lengths of vectors cannot be negative.

$$\vec{u} \cdot \vec{v} = |\vec{u}||\vec{v}|\cos(\theta)$$

where  $\theta$  is the angle between  $\vec{u}$  and  $\vec{v}$ .

**Question 73.** a) Based on the formula above, what geometric relationship between  $\vec{u}$  and  $\vec{v}$  will make  $\vec{u} \cdot \vec{v}$  be positive?

b) Based on the formula above, what geometric relationship between  $\vec{u}$  and  $\vec{v}$  will make  $\vec{u} \cdot \vec{v}$  be negative?

c) Based on the formula above, what geometric relationship between  $\vec{u}$  and  $\vec{v}$  will make  $\vec{u} \cdot \vec{v}$  be zero?

**Question 74.** What angle do  $\vec{u} = \langle 2, 1 \rangle$  and  $\vec{v} = \langle 3, -1 \rangle$  make? Give both an exact answer and the approximation to 2 decimal places. Be sure to draw a picture to make sense of your answer.

**Question 75.** What angle do  $\vec{u} = \langle 2, 6 \rangle$  and  $\vec{v} = \langle 3, -1 \rangle$  make? Give both an exact answer and the approximation to 2 decimal places. Be sure to draw a picture to make sense of your answer.

**Information 76.** Vectors  $\vec{u}$  and  $\vec{v}$  are orthogonal if  $\vec{u} \cdot \vec{v} = 0$ . Orthogonal vectors move in perpendicular directions.

The horizontal unit vector is denoted by  $\vec{i} = \hat{i} = \mathbf{i} = \langle 1, 0 \rangle$  and the vertical unit vector is given by  $\vec{j} = \hat{j} = \mathbf{j} = \langle 0, 1 \rangle$

**Question 77.** If  $\vec{u} = \langle 3, -2 \rangle$  and  $\vec{v} = \langle \xi, 1 \rangle$ , for what value(s) of  $\xi$  will  $\vec{v}$  and  $\vec{u}$  be orthogonal?

**Question 78.** If  $\vec{u} = \langle 3, -2 \rangle$  and  $\vec{v} = \langle \xi, 0 \rangle$ , for what value(s) of  $\xi$  will  $\vec{v}$  and  $\vec{u}$  be orthogonal?

**Question 79.** If  $\vec{u} = \langle 3, -2 \rangle$  and  $\vec{v} = \langle \xi, 1 \rangle$ , for what value(s) of  $\xi$  will  $\vec{v}$  and  $\vec{u}$  be at an angle of  $\frac{3\pi}{4}$  from each other? Draw a graph of your answers. Do your answers make sense? Why or why not?

**Question 80.** a) Draw  $\vec{v} = \langle 3, -1 \rangle$ ,  $\mathbf{i}$ , and  $\mathbf{j}$  in standard position on the same set of axes.

b) How much does  $\vec{v} = \langle 3, -1 \rangle$  move in the same direction as  $\mathbf{i}$ ? In other words, how much does  $\vec{v}$  move horizontally?

c) How much does  $\vec{v} = \langle 3, -1 \rangle$  move in the same direction as  $\mathbf{j}$ ?

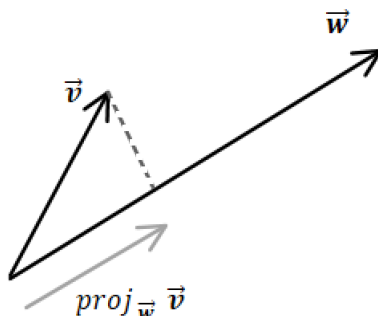
d) How can you write  $\vec{v}$  as a linear combination of  $\mathbf{i}$  and  $\mathbf{j}$ ? What would  $a$  and  $b$  be in the equation  $\vec{v} = a\mathbf{i} + b\mathbf{j}$ ?

**Information 81.** The previous problem shows how the components of  $\vec{v}$  are really just how much  $\vec{v}$  moves in the direction of  $\mathbf{i}$  (horizontally) and  $\mathbf{j}$  (vertically). It will often be useful to know how much a vector moves in a particular direction that is not just up/down, or left/right.

The projection of  $\vec{v}$  onto  $\vec{w}$  is given by

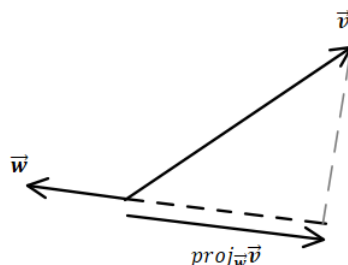
$$\text{proj}_{\vec{w}} \vec{v} = \left( \frac{\vec{v} \cdot \vec{w}}{\vec{w} \cdot \vec{w}} \right) \vec{w}$$

The vector  $\text{proj}_{\vec{w}} \vec{v}$  is the piece of  $\vec{v}$  that is parallel to  $\vec{w}$ . In fact, it is possible that  $\text{proj}_{\vec{w}} \vec{v}$  is in the opposite (but still parallel) direction of  $\vec{w}$ . Also notice that  $\vec{v} \cdot \vec{w}$  will be a scalar measuring how much  $\vec{v}$  and  $\vec{w}$  move together, but  $\text{proj}_{\vec{w}} \vec{v}$  is the largest vector piece of  $\vec{v}$  that is parallel to  $\vec{w}$ .





The projection of  $\vec{v}$  onto  $\vec{w}$  can be in the opposite direction of  $\vec{w}$  as in the example below.



**Question 82.** a) Use the projection formula above to find the projection of  $\vec{v} = \langle 3, -1 \rangle$  onto  $\vec{i}$ ?

b) Use the projection formula above to find the projection of  $\vec{v} = \langle 3, -1 \rangle$  onto  $\vec{j}$ ?

c) How do your answers to part a) and b) compare to your answer to Question 80?

**Question 83.** Compute the projection of  $\langle 2, 3 \rangle$  onto  $\langle 4, -1 \rangle$ . Draw all these vectors in standard position to see if your work makes sense.

**Question 84.** Compute the projection of  $\langle 4, -1 \rangle$  onto  $\langle 2, 3 \rangle$ . Draw all these vectors in standard position to see if your work makes sense.

**Question 85.** Compute the projection of  $\langle 6, 2 \rangle$  onto  $\langle -3, -1 \rangle$ . Draw all these vectors in standard position to see if your work makes sense.

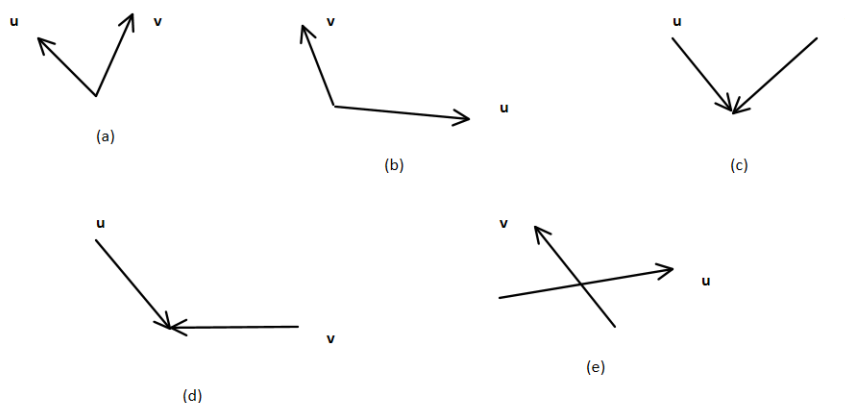
**Question 86.** Compute the projection of  $\langle 2, -1 \rangle$  onto  $\langle 4, 8 \rangle$ . Draw all these vectors in standard position to see if your work makes sense.

**Question 87.** How much of  $\langle 2, -1 \rangle$  is orthogonal to  $\langle 4, 8 \rangle$ ? Explain.

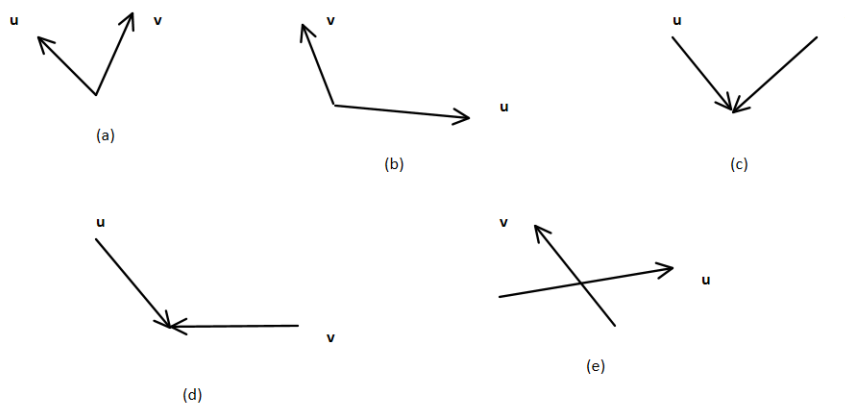
**Question 88.** How much of  $\langle 2, 3 \rangle$  is orthogonal to  $\langle 4, -1 \rangle$ ? Explain.

**Question 89.** In general, how do you find the piece of  $\vec{w}$  that is orthogonal to  $\vec{v}$ ? You can give your answer as a formula in terms of  $\vec{w}$  and  $\vec{v}$

**Question 90.** Given the vectors below, draw the vector  $\text{proj}_{\vec{u}} \vec{v}$ . Remember you can translate vectors to start or end where ever you want, but you can not rotate or stretch them.

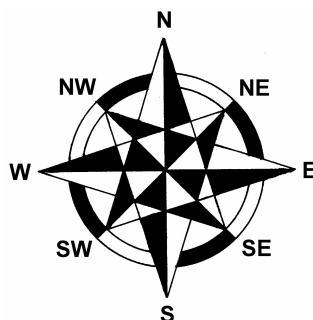


**Question 91.** Given the vectors below, draw the vector  $\text{proj}_{\vec{v}} \vec{u}$ . Remember you can translate vectors to start or end where ever you want, but you can not rotate or stretch them.



**Information 92.** Vectors are very useful in physics because they can represent many different quantities like velocity, force, or electric fields. When the forces on an object are balanced (add to  $\vec{0}$ ), the object is said to be in equilibrium.

Directions can be given in terms of vectors or in terms of angles or directions. **Bearing** refers to the angle a direction makes clockwise from north. The direction given by East-Southeast (abbreviated ESE) is half way between East and Southeast. On maps, the directions are shown by a fancy symbol called a compass rose.



- Question 93.** a) What is the bearing of the east direction?
- b) What is the bearing of the southeast direction?
- c) What is the bearing of ESE?
- d) What direction has bearing of  $292.5^\circ$ ?
- e) What directions are halfway between NE and W?
- f) What are the components of a vector in the SE direction?

The remaining application problems are based on knowing information about some set of vectors in terms of their magnitude and direction, where as our calculations for all of the previous problems have been based on knowing the components of the vectors. In the next set of problems, we will talk about how to go from magnitude and direction to components. Each of the following problems uses a different meaning of a vector (force, displacement, and velocity) but the rules of vectors still apply to each, which shows how versatile vectors are in physical situations.

- Question 94.** a) Jimbo Jones pushes on the statue of Jebediah Springfield in the NE direction with 10 pounds of force. What are the components of Jimbo's force vector? Draw a picture to help see how to split this force vector into its up/down and left/right components.
- b) Kearney Zyzwicz pushes on the statue of Jebediah Springfield in the S direction with 20 pounds of force. What are the components of Kearney's force vector?
- c) Dolph Starbeam pushes on the statue of Jebediah Springfield in the WSW direction with 15 pounds of force. What are the components of Dolph's force vector?
- d) What is resulting force (of all three bullies) on the statue? Hint: What is the sum of the force vectors?

- e) How much of the resulting force is in the SE direction? Hint: look at the projection of your answer to the part d) onto a vector in the SE direction.
- f) What additional force should be put on the statue of Jebediah Springfield to make sure the statue is at equilibrium?

**Question 95.** a) If you are driving 50 mph at a direction 30 degrees north of east and stop to eat lunch after 3 hours, what vector represents your displacement before lunch. Be sure to draw a picture to see if your answer makes sense.

b) You begin driving again at 60 mph due north for 2 hours, what would the after-lunch displacement vector be? Be sure to draw a picture to see if your answer makes sense.

c) What is the total displacement vector? Be sure to draw a picture to see if your answer makes sense.

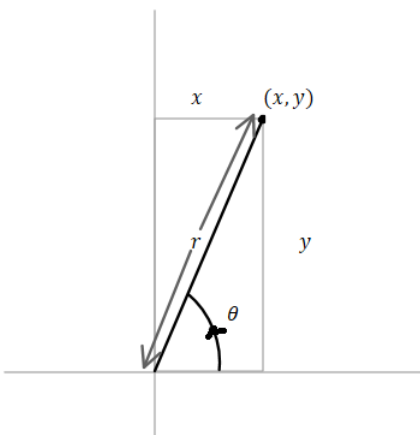
**Question 96.** A boat is traveling at 30 mph at a bearing of 35 degrees. The river current is flowing 5 mph at a bearing of 115 degrees. What will the overall velocity of the boat be?

## 1.4 Polar Coordinates: Another Way to Measure Location

Big Ideas:

- Convert points from rectangular to polar coordinates and viceversa.
- Convert equations from rectangular to polar coordinates and viceversa.
- Understanding polar axes and graphing a polar equation.

**Information 97.** Previously, we specified the location of a point in the plane using the signed distance to the vertical and horizontal axes (giving the horizontal and vertical coordinates respectively). This is not the only way to use two measurements to specify location. **Polar coordinates** use two different measurements to specify the location of a point. Specifically the polar coordinates of a point  $P$  are given by  $(r, \theta)$  where  $r$  is the distance from  $P$  to the origin and  $\theta$  is the angle (measured counterclockwise) from the positive horizontal axis to the segment between  $P$  and the origin.



**Question 98.** Plot the following points and give their rectangular coordinates:

- a)  $P_1 : (r, \theta) = (1, 0)$
- b)  $P_2 : (r, \theta) = (3, \pi)$
- c)  $P_3 : (r, \theta) = (2, \frac{\pi}{2})$
- d)  $P_4 : (r, \theta) = (4, \frac{4\pi}{3})$
- e)  $P_5 : (r, \theta) = (-2, \frac{3\pi}{4})$

**Question 99.** Draw the following points on the same set of axes and give polar coordinates for each point. Remember to leave your answer in exact form.

- a)  $P_1 : (x, y) = (1, 1)$
- b)  $P_2 : (x, y) = (0, -2)$
- c)  $P_3 : (x, y) = (\sqrt{3}, -1)$
- d)  $P_4 : (x, y) = (-5, -1)$
- e)  $P_5 : (x, y) = (2, 4)$

**Question 100.** In general, we use the following equations as a way to convert between polar and rectangular coordinates:

$$x = \underline{\hspace{2cm}}$$

$$y = \underline{\hspace{2cm}}$$

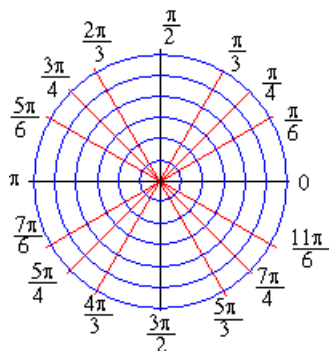
$$r^2 = \underline{\hspace{2cm}}$$

$$\tan(\theta) = \underline{\hspace{2cm}}$$

**Question 101.** Write a couple of sentences to explain why you need to state the above expressions in terms of  $r^2$  and  $\tan(\theta)$  instead of  $r$  and  $\theta$ ?

In the same way that we can transform points from rectangular  $(x, y)$  coordinates to polar  $(r, \theta)$  coordinates and viceversa, we can convert equations in  $x$  and  $y$  to equations in  $r$  and  $\theta$  such that if a point  $(x, y)$  satisfies the rectangular equation then the polar form of the point will satisfy the polar equation. In fact, we use the same substitutions in converting equations as we do in converting points. Just as you saw above, converting points from polar to rectangular was easy, converting rectangular equations to polar equations tends to be easier.

Below is an example of a set of axes and a "grid" of polar coordinates.



- Question 102.**
- Graph  $y + x = 0$  on rectangular axes and label 5 different points on your graph.
  - Give the polar coordinates of the 5 points you labeled on your graph in part a). What do the polar coordinates of your points have in common? Remember that points have more than one way to be written in terms of polar coordinates.
  - Substitute your expressions above for  $x$  and  $y$  into  $y + x = 0$  to get an equation in just  $r$  and  $\theta$ .
  - Solve your above equation in  $r$  and  $\theta$  for  $\theta$ .
  - Graph your answer to part d) on a set of polar axes. You can see an example of polar axes below.

**Question 103.** a) Graph  $x^2 = y$  on rectangular axes and label 5 different points on your graph.

b) Give the polar coordinates of the 5 points you labeled on your graph in part a).

c) Substitute your expressions above for  $x$  and  $y$  into  $x^2 = y$  to get an equation in just  $r$  and  $\theta$ .

d) Solve your above polar equation for  $r$ .

e) Graph your answer to part d) on a set of polar axes. You can see an example of polar axes below.

f) Show that the polar coordinates of your points for part a) and b) satisfy the polar equation you get from part d).

**Question 104.** a) Graph  $r = 2$  on polar axes and label 5 different points on your graph.

b) Give the rectangular coordinates of the 5 points you labeled on your graph in part a).

c) Substitute your expressions above to get an equation in just  $x$  and  $y$  that is equivalent to  $r = 2$ .

d) Graph your answer to part c) on a set of rectangular axes.

**Question 105.** Convert  $\theta = \frac{\pi}{4}$  to rectangular coordinates. Simplify your answer and explain what the graph will look like.

**Question 106.** Convert  $r = 2\cos(\theta)$  to rectangular coordinates. Simplify your answer and explain what the graph will look like.

**Question 107.** Convert  $r = 2 + \sin(\theta)$  to rectangular coordinates.

**Information 108.** The graph of an equation is a plot of all points whose coordinates make the equation a true statement (i.e. the left hand side equals the right hand side).

**Question 109.** Graph the set of points in the plane that satisfy each of the following polar equations. A blank polar grid is given on the next page.

a)  $r = 3$ .

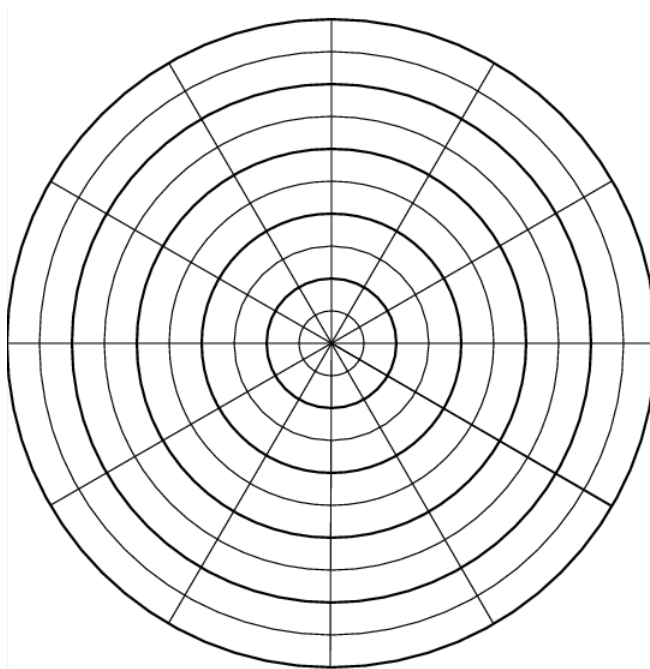
b)  $\theta = \frac{\pi}{3}$

**Question 110.** It may be helpful to plot a few points that should be on your graph and then connect them with the proper behavior. A blank polar grid is given below.

- a) Plot  $y = 2\cos(x)$  on the  $xy$ -plane (not in the polar plane).
- b) Use your graph from the previous part to plot  $r = 2\cos(\theta)$  on a polar grid.

**Question 111.** Graph the following polar equations on a polar grid.

- a)  $r = 2\sin(\theta) - 1$
- b)  $r = 3\cos(2\theta)$
- c)  $r = \cos(\theta) - 2$
- d)  $r = 2\sin(3\theta) - 1$





## Chapter 2

### Lines, Polynomials, and Rational Polynomials

In this chapter we will be talking about graphing and the relationship between algebra and geometry for several types of objects that you may have seen before.

#### 2.1 Equations and their Graphs

Big Ideas:

- Understand the correspondence between equations and the points that make up their graph.
- Learn how to convert sentences describing the geometry of the graph to an equation.

**Information 112.** *The graph of an equation is a plot of all points whose coordinates make the equation a true statement (i.e. the left hand side equals the right hand side).*

**Question 113.** Which of the following points are on the graph of  $2xy + 3x = 4y^2 - x^2 + 2$ :  $(0, 0)$ ,  $(1, 1)$ ,  $(-1, 1)$ ,  $(\frac{3}{2}, 2)$

**Question 114.** What are the  $x$ -intercepts for the graph of  $2xy + 3x = 4y^2 - x^2 + 2$ ?

**Question 115.** What are the  $y$ -intercepts for the graph of  $2xy + 3x = 4y^2 - x^2 + 2$ ?

**Question 116.** Find two other points on the graph of  $2xy + 3x = 4y^2 - x^2 + 2$ .

**Question 117.** Plot the graphs of each equation on a separate set of axes:

a)  $x = 2$

b)  $3x - 5y = 15$

c)  $x^2 + y^2 = 10$

d)  $y = 1/x$

**Question 118.** *At what point(s) do  $3x - 5y = 15$  and  $y = 1/x$  intersect? Be sure to give exact answers. Draw both graphs on the same axes to check if your answer makes sense (you may want to look a decimal approximation to make sure your answer is in the same place as your graph suggests).*

**Question 119.** a) *What is the distance from  $(x, y)$  to  $(2, 1)$ ?*

b) *What is the distance from  $(x, y)$  to  $(-4, 5)$ ?*

c) *Give an equation for the set of points  $(x, y)$  that are equidistant from  $(2, 1)$  and  $(-4, 5)$ .*

d) *Simplify your answer for the previous part as much as possible.*

e) *Graph your simplified equation and describe why the graph makes sense as an answer to part c).*

**Question 120.** *Give an equation for the set of points that satisfy the following statements. Simplify the equation as much as possible (expand and combine like terms, etc.). Hint: Make sure you can write out what distances you are comparing. It may help to write out the problem just as we did in the previous question.*

a) *the set of points  $(x, y)$  whose distance from  $(0, 0)$  is three times its distance from  $(0, 5)$ .*

b) *the set of points  $(x, y)$  whose distance to the  $x$ -axis is twice the distance to  $(2, 5)$ .*

c) *the set of points  $(x, y)$  whose sum of distances to  $(3, 0)$  and  $(-2, 1)$  is 12.*

d) *the set of points  $(x, y)$  that are twice as far from  $(1, 1)$  as they are from  $(4, -2)$ .*

## 2.2 Lines in the Plane

Big Idea:

- Understand how to use the many algebraic forms of a line including exceptions to each form.

In the next set of problems, we will come up with several different ways to give the equation for the set of points on a line. It is important for you to understand when each of the forms works and when it does not work.

**Information 121.** Given any two points, a **line** is the set of points through which the segment between the points can be extended. Recalling your work on Questions 38-44, the point that is the fraction  $t$  of the way from  $(x_1, y_1)$  to  $(x_2, y_2)$  is  $(x_1 + t(x_2 - x_1), y_1 + t(y_2 - y_1))$ . This is exactly what we have defined a line to be but is not the familiar way you have dealt with lines before. The following form is called the **Parametric Form of a Line** through  $(x_1, y_1)$  and  $(x_2, y_2)$ .

$$(x, y) = (x_1 + t(x_2 - x_1), y_1 + t(y_2 - y_1))$$

The term parametric comes from the use of the parameter  $t$ , which tells us where we are on the line relative to  $(x_1, y_1)$  and  $(x_2, y_2)$ , but is not part of the  $(x, y)$  points on the graph.

**Question 122.** Using  $(x_1, y_1) = (1, -2)$  and  $(x_2, y_2) = (5, 4)$ , compute the point on the line when:

- a)  $t = 0$
- b)  $t = 1$
- c)  $t = 1/3$
- d)  $t = 2$
- e)  $t = -1$
- f)  $t = 10/3$
- g)  $t = -5/2$

**Question 123.** Confirm your answers for the previous problem by graphing all of those points on the same axes. Does this parametric form make sense as the line through  $(x_1, y_1) = (1, -2)$  and  $(x_2, y_2) = (5, 4)$ ?

**Question 124.** Give the parametric form of the line through each pair of points and simplify your answer.

- a)  $(3, -2)$  and  $(1, 1)$
- b)  $(4, 1)$  and  $(1, 1)$
- c)  $(1, -2)$  and  $(3, 2)$
- d)  $(4, 1)$  and  $(4, -5)$

**Question 125.** Are there any lines for which the parametric form of that line does not exist?

**Information 126.** The parametric form of a line can really be split into two coordinate equations, namely  $x = x_1 + t(x_2 - x_1)$  and  $y = y_1 + t(y_2 - y_1)$ .

**Question 127.** Let's try to get rid of that  $t$ .

- a) Solve the  $x$ -coordinate equation for  $t$ .
- b) Plug your expression for  $t$  into the  $y$ -coordinate equation.
- c) Solve your equation to get a relationship between  $x$  and  $y$  using just  $x_1$ ,  $x_2$ ,  $y_1$ , and  $y_2$ . This form is called the **Two Point Form of a Line**. Hint: Solve for an expression of the form  $(y - \text{---}) = (\text{---})(x - \text{---})$ .

**Question 128.** Does the Two Point Form of a line always exist? If not, then tell when the Two Point Form of a Line does not exist. In other words, for which kind of lines does the Two Point Form not exist?

**Question 129.** Give the Two Point Form of the line through  $(-2, 5)$  and  $(1, 1)$ .

**Information 130.** We commonly abbreviate the expression  $\frac{y_2 - y_1}{x_2 - x_1}$  as  $m$  and call it **slope**.

**Question 131.** State the Two Point Form using the slope. (This is called the **Point-Slope Form of a Line**). For what kind of lines does the Point-Slope Form of a Line not exist?

**Question 132.** Give the Point-Slope Form of the line through  $(0, 2)$  and  $(-7, 5)$ .

**Question 133.** State the Point-Slope Form of a Line using the  $y$ -intercept  $(0, b)$  and solve for  $y$ . (This is the **Slope-Intercept Form of a Line**). For which lines does the Slope-Intercept Form of a Line not exist?

**Question 134.** Give the Slope-Intercept Form of the line through  $(1, 2)$  and  $(4, 0)$ .

**Question 135.** The **Intercept Form of a Line** is  $\frac{x}{a} + \frac{y}{b} = 1$  where  $(a, 0)$  and  $(0, b)$  are the  $x$ - and  $y$ -intercepts of the line. When does the Intercept Form of a Line not exist?

**Question 136.** Give the Intercept Form of the line through  $(2, -5)$  and  $(1, 1)$ . Hint: What are the  $x$ - and  $y$ - intercepts of the line through  $(-2, 5)$  and  $(1, 1)$ ?

**Question 137.** Give a form for horizontal lines.

**Question 138.** Give a form for vertical lines.

**Information 139.** All of the forms we have talked about can be rewritten in some way as  $Ax + By + C = 0$ . This is called the **General Form of a Line**. It turns out that anything written in the form  $Ax + By + C = 0$  will have a graph as a line and the equation of any line can be expressed in the form  $Ax + By + C = 0$ .

**Question 140.** Give the equation of the line through  $(x_1, y_1) = (1, -2)$  and  $(x_2, y_2) = (5, 4)$  in General Form.

**Question 141.** Give the equation of a line with slope 5 through  $(3, -7)$  in General Form.

**Question 142.** For each of the following equations of a line, write an equivalent equation in General Form.

a)  $y = 5x - 2$

b)  $\frac{x}{2} + \frac{y}{5} = 3$

c)  $y = 2$

d)  $x = -100000$

e)  $5(x - 2y) + x = 1$

We now have many forms of a line. In general, you should use the most convenient form to solve your problem, unless the problem says to use a specific form. For instance, if you know the slope of a line and a point on the line, you should probably start with Point-Slope Form and go from there.

### 2.2.1 Slope and Inclination

*Big Idea:*

- Develop and understand the correspondence between the slope of a line and the angle the line makes with the horizontal axis.

**Question 143.** What are the slopes of the following lines?

a)  $x + y + 1 = 0$

b)  $4x - 2y + 6 = 0$

c)  $-3x + 5y - 4 = 0$

d)  $-3x + 5y + 2 = 0$

e)  $x - 4 = 0$

f)  $y + 1 = 0$

**Question 144.** What angle do the following lines make with the horizontal axis?

a)  $x + y + 1 = 0$

b)  $4x - 2y + 6 = 0$

c)  $-3x + 5y - 4 = 0$

d)  $-3x + 5y + 2 = 0$

e)  $x - 4 = 0$

f)  $y + 1 = 0$

**Information 145.** The inclination of a line is the angle (measured counter-clockwise) from the positive horizontal axis to the line. A horizontal line has inclination of 0. Inclinations are given as an angle between 0 and  $\pi$  radians.

**Question 146.** Give the inclination of the following lines. This may be different than what you measured on the previous problem.

a)  $x + y + 1 = 0$

b)  $4x - 2y + 6 = 0$

c)  $-3x + 5y - 4 = 0$

d)  $-3x + 5y + 2 = 0$

e)  $x - 4 = 0$

f)  $y + 1 = 0$

**Question 147.** Using your previous work as a guide, what is the relationship between slope ( $m$ ) and inclination ( $\theta$ )?

**Question 148.** a) For what lines does slope not exist?

b) For what lines does inclination not exist?

**Information 149.** Two lines are **parallel** if they do not intersect. Two lines are **perpendicular** if they meet at a right angle. The **perpendicular bisector** of two points  $P$  and  $Q$  is the perpendicular line through the midpoint of  $\overline{PQ}$ .

**Question 150.** *How are the inclinations of two parallel lines related? How are the inclinations of two perpendicular lines related?*

**Question 151.** *How are the slopes of two parallel lines related? How are the slopes of two perpendicular lines related?*

**Question 152.** *Give the slope of a line that is perpendicular to the line through  $(3, 2)$  and  $(-5, 1)$*

**Question 153.** *Find the perpendicular bisector of  $(5, 2)$  and  $(-1, 7)$ . Give your answer in General Form with integer coefficients.*

### 2.2.2 Sets of Lines

*Big Ideas:*

- *Understand and use set notation.*
- *Convert sets to precise, correct sentence descriptions and viceversa.*

*Remember how set builder notation works and look back at our work on Question 12. In general set builder notation looks like:*

*$\{ \text{the kinds of objects that are in the set} \mid \text{restrictions on the description} \}$*

*The set of points in the plane that have the same horizontal and vertical coordinate can be written several ways. Two possible ways are  $\{(x, y) \in \mathbb{R}^2 \mid x = y\}$  and  $\{(a, a) \mid a \in \mathbb{R}\}$ . Note that the first part of set builder notation tells what kind of objects are in the set and the second part tells us any restrictions.*

**Question 154.** *Set Builder Practice: For each of the sets below, tell which kind of object (scalar, vector, line, point, letter, etc.) each set contains:*

- a)  $\{x \in \mathbb{R} \mid x > 0\}$
- b)  $\{(x, 2x) \mid x \in (0, 1]\}$
- c)  $\{(a, 2a) \mid a \in \mathbb{R}\}$
- d)  $\{3x + By + C = 0 \mid B, C \in \mathbb{R}\}$
- e)  $\{3 + B + C \mid B, C \in \mathbb{R}\}$
- f)  $\{y = Ax^2 + C \mid A, C \in \mathbb{R}\}$

**Question 155.** *For each set of lines given, give four different lines in the set.*

- a)  $\{y = 2x + b \mid b \in \mathbb{R}\}$
- b)  $\{Ax - By - (2A - 3B) = 0 \mid A, B \in \mathbb{R}\}$
- c)  $\{x + y + C = 0 \mid C \in \mathbb{R}\}$
- d)  $\{x + C = 0 \mid C \in \mathbb{R}\}$
- e)  $\{(2x + y - 1 + k(3x - y + 5) = 0 \mid k \in \mathbb{R}\}$

**Question 156.** a) Let  $D_1$  be the set  $\{y = mx + 4 \mid m \in \mathbb{R}\}$ . Are there any lines through the point  $(0, 4)$  that are not in  $A$ ?

b) Let  $D_2$  be the set  $\{Ax + By - 4B = 0 \mid A, B \in \mathbb{R}\}$ . Are there any lines through the point  $(0, 4)$  that are not in  $A$ ?

When writing a set of lines, two questions should guide how you write the set using set builder notation:

- a) What do the lines have in common?
- b) Do all the lines in the set have the property?

**Question 157.** a) What geometric property do all of the lines in  $\{y = 2x + b \mid b \in \mathbb{R}\}$  have in common?

b) Are there any lines with that property not included in  $\{y = 2x + b \mid b \in \mathbb{R}\}$ ?

c) Write a sentence that describes the following set of lines:  $\{y = 2x + b \mid b \in \mathbb{R}\}$ .

The set  $\{y = 2x + b \mid b \in \mathbb{R}\}$  contains lines with \_\_\_\_\_.

**Question 158.** Write a sentence that describes the following set of lines:  $\{x - 2y + C = 0 \mid C \in \mathbb{R}\}$ .

**Question 159.** a) Write out four different lines that are perpendicular to the line through  $(3, 2)$  and  $(-5, 1)$ .

b) What form should lines that are perpendicular to the line through  $(3, 2)$  and  $(-5, 1)$  have?

c) Give the set of lines that are perpendicular to the line through  $(3, 2)$  and  $(-5, 1)$ .

d) Which element of the set is the perpendicular bisector of  $(3, 2)$  and  $(-5, 1)$ ?



**Question 160.** Give the set of lines that are parallel to the line through  $(3, 2)$  and  $(-5, 1)$ .

**Question 161.** Give the equation (in General Form) of the line that contains  $(-2, -2)$  and is parallel to the line through  $(3, 2)$  and  $(-5, 1)$ .

**Question 162.** Write a sentence that describes the following set of lines:  
 $\{y - 2 = m(x - 3) \mid m \in \mathbb{R}\}$

**Question 163.** Write a sentence that describes the following set of lines:  
 $\{y - 2 = m(x - 3) \mid m \in \mathbb{R}\} \cup \{x = 3\}$ .

**Question 164.** Give the set of lines through the origin in General Form.

**Question 165.** Write a sentence that describes the following set of lines:  
 $\{x + C = 0 \mid C \in \mathbb{R}\}$ .

**Question 166.** Write a sentence that describes the following set of lines:  
 $\{Ax - By - (2A - 3B) = 0 \mid A, B \in \mathbb{R}\}$ .

### 2.2.3 The Distance from a Point to a Line

**Question 167.** a) What is the equation of the line that makes up the vertical axis?

b) Draw the point  $(3, -4)$  a set of axes.

c) Use your graph to answer the following questions:

How far is  $(3, -4)$  from the vertical axis?

How far is  $(3, -4)$  from the horizontal axis?

**Question 168.** a) Draw the line given by  $x + y + 1 = 0$  with your  $x$ -values going from  $-2$  to  $2$ .

b) Label the origin on your graph as well.

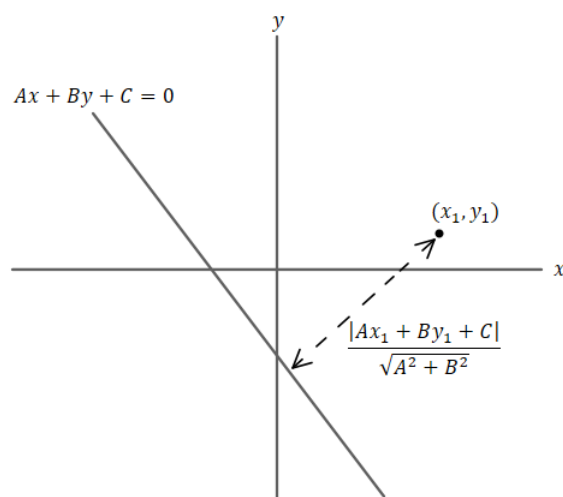
c) On your graph, draw a line segment that shows the **shortest** distance from the origin to the line  $x + y + 1 = 0$ .

d) What point does your segment intersect the line  $x + y + 1 = 0$ ?

e) How far is the line  $x + y + 1 = 0$  from the origin? Hint: Use some of the right triangle techniques from trig.

**Information 169.** The distance from a **line** given by  $Ax + By + C = 0$  to the **point**  $(x_1, y_1)$  is

$$\frac{|A(x_1) + B(y_1) + C|}{\sqrt{A^2 + B^2}}$$



**Question 170.** Use the above formula to answer the following questions:

- How far is the point  $(3, -4)$  from the line given by the vertical axis?
- How far is the line  $x + y + 1 = 0$  from the origin?
- How far is the point  $(7, -8)$  from the line through  $(5, 2)$  with slope  $-1$ ?

**Question 171.** a) Going back to Question 27, what is the equation of Pennsylvania Avenue? Hint: Use the White House (16th St. NW and G St. NW) and the Capitol Building (the origin of your coordinate system) as points to determine the equation of the line corresponding to Pennsylvania Avenue.

- How far is the International Spy Museum from Pennsylvania Avenue? This should be the shortest possible distance (as the crow flies).
- How far is the center of Dupont Circle from Pennsylvania Avenue?
- How far is Ben's Chili Bowl from Pennsylvania Avenue?

**Question 172.** Using set builder notation, give the set of lines that are a distance 1 from the origin.

## 2.3 Polynomials and Their Graphs

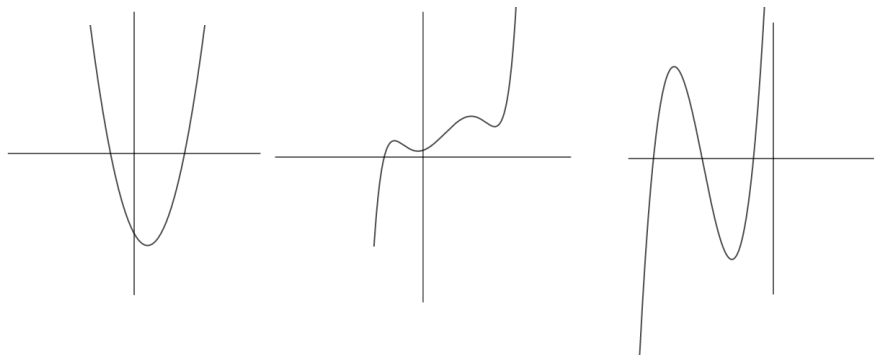
- Understand correspondence between algebra on the equation of polynomials and their associated graphs.

- Be able to draw a good graph of polynomials with the proper features from a minimal set of information.

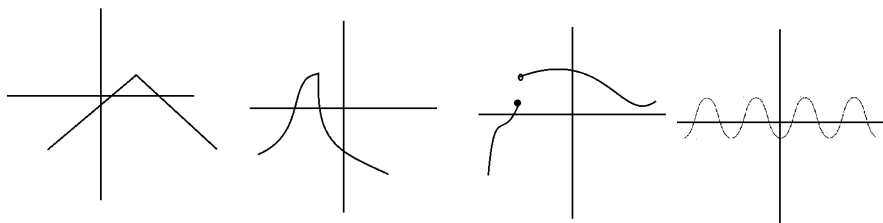
The goal for this section is to be able to draw a good graph of polynomials with the proper features from a minimal set of information. We have already done this same kind of idea when we found that in order to draw any line, you need two points on the line. We will spend some time looking at what features polynomials have and how to find them from the algebraic form of a polynomial.

Polynomials are of the form  $y = a_n x^n + a_{n-1} x^{n-1} + \dots + a_1 x + a_0$  and the degree of a polynomial is the largest exponent of  $x$ . The highest degree term of a polynomial is **not** always the first term written. For instance,  $y = 3x^2 - 5 + 4x^5$  has degree 5, highest degree term of  $4x^5$ , and thus has a coefficient of the highest degree term of 4.

Remember that the graphs of polynomials will be smooth, they will not have cusps, sharp turns, missing points, or jumps. The following graphs are examples of polynomials.



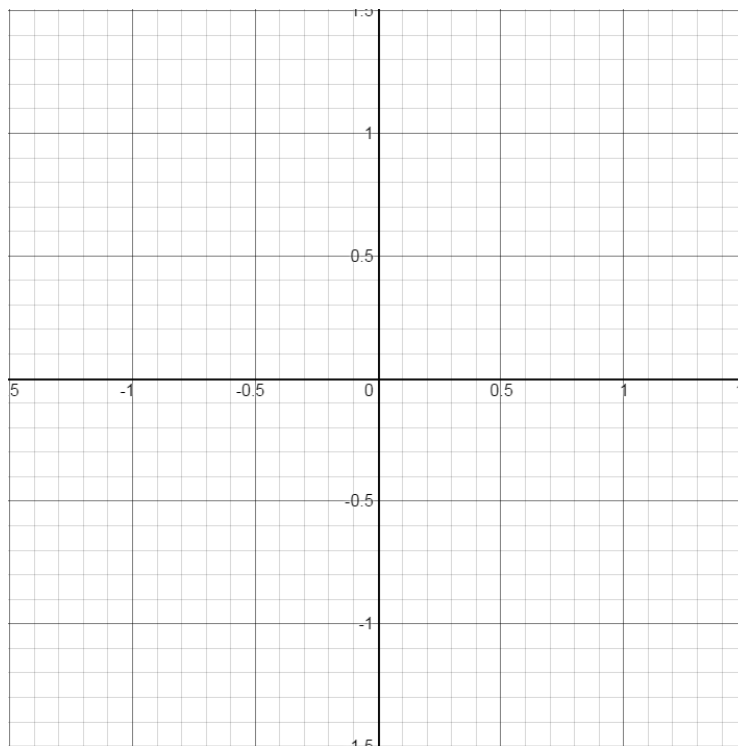
The following graphs are not examples of polynomials.



**Question 173.** Draw the graphs for the following monomials (one-term) on the same set of axes below. If you don't remember these graphs, use

*Desmos.*

$$y = x, y = x^2, y = x^3, y = x^4, y = x^5$$



**Question 174.** For each polynomial, graph (using Desmos) the polynomial *and* its highest degree term.

- a)  $y = 4x^2 - 3x^3$
- b)  $y = 4x - 10$
- c)  $y = 6x + 10x^2 - 4x^3 + 8x^4$

How do the graphs for the polynomial compare to the graphs of the highest degree term at the right and left hand sides of the graph?

**Question 175.** Without graphing, state the right hand behavior and the left hand behavior of the following monomials? Remember that the end behavior of polynomials is either up or down.

- a)  $y = x^3$
- b)  $y = 2x^3$
- c)  $y = -3x^3$

d)  $y = -7x^6$

e)  $y = 3x$

f)  $y = 4x^4$

g)  $y = 2$

**Information 176.** *The end behavior of the highest degree term determines the end behavior of a polynomial. So knowing each different monomial's end behavior will allow you to figure out what the end behavior of any polynomial is.*

**Question 177.** *What would you expect for the right end behavior (up or down) of the following polynomials?*

a)  $y = 8x - 2$

b)  $y = 3x^2 - 4$

c)  $y = -3x^2 + 4$

d)  $y = 3x - 4x^3 + 2$

e)  $y = -7x^5 + 3x + 100$

**Question 178.** *What would you expect for the left end behavior (up or down) of the following polynomials?*

a)  $y = 8x - 2$

b)  $y = 3x^2 - 4$

c)  $y = -3x^2 + 4$

d)  $y = 3x - 4x^3 + 2$

e)  $y = -7x^5 + 3x + 100$

**Question 179.** a) Graph  $y = x^3$

b) Graph  $y = (x - 1)^3$

c) Graph  $y = (x + 5)^3$

d) Write a sentence that will describe the graph of  $y = (x - a)^3$ .

**Information 180.** *An  $x$ -intercept coming from a factor of the form  $(x - a)^k$  is of multiplicity  $k$  and has local behavior like  $x^k$  does at the origin. A  $x$ -intercept with multiplicity 1 looks linear, multiplicity 2 looks parabolic, multiplicity 3 looks cubic, and so on.*

*The most efficient method of plotting polynomials by hand is to*

- a) plot intercepts (including the behavior at  $x$ -intercepts)
- b) plot end behaviors
- c) connect the pieces as simply as possible

**Question 181.** a) Factor  $x^2 - x - 2$ .

- b) What are the  $x$ -intercepts of  $y = x^2 - x - 2$ ? What are the multiplicities of each of these  $x$ -intercepts?
- c) What is the  $y$ -intercept of  $y = x^2 - x - 2$ ? (There is no multiplicity associated with  $y$ -intercepts.)
- d) What is the right end behavior of  $y = x^2 - x - 2$ ?
- e) What is the left end behavior of  $y = x^2 - x - 2$ ?
- f) Draw each of the pieces of information from the preceding parts on a set of axes and connect them in the simplest possible way.

**Question 182.** Repeat the previous question for the following polynomials. Make sure your graphs are at least a quarter page in order to label and see the details of the graph.

- a)  $y = x^3 - x^2$
- b)  $y = x^2 - x^4$
- c)  $y = (x + 1)^2(3 - 2x)(x - 4)^3$
- d)  $y = -3(x - 1)^2(x + 1)^2$

In the preceding problems, we used algebra to figure out the geometry. As it turns out, it is just as easy to go backwards once you understand where each piece comes from.

**Question 183.** a) Draw a graph of the simplest polynomial that has the following properties:

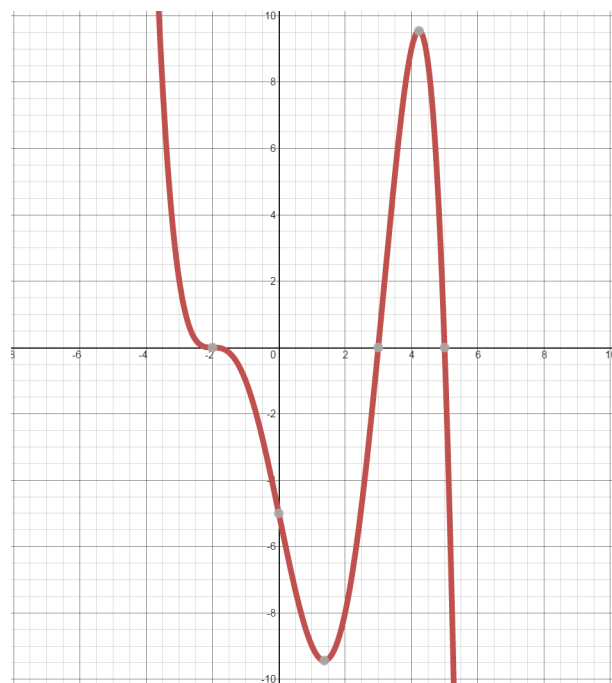
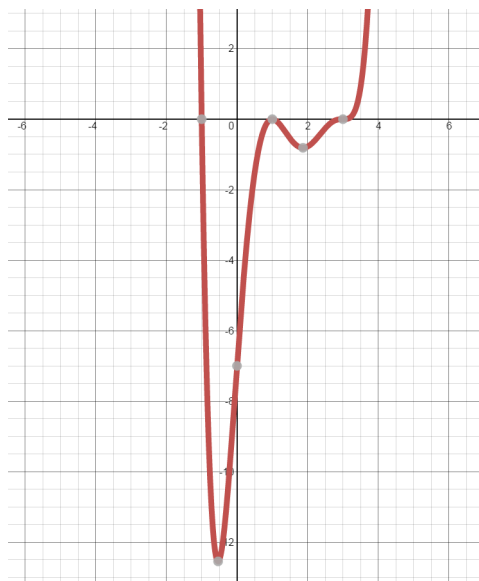
- $x$ -intercept of  $(2, 0)$  of multiplicity 2
- $y$ -intercept of  $(0, 2)$

- b) Give an equation for the polynomial graph from part a).

**Question 184.** For each polynomial shown below:

- a) Give all  $x$ -intercepts (and their multiplicities) and  $y$ -intercepts.
- b) Give the right and left end behaviors of each graph.

c) Use your answer to previous parts to give  $y$  as a polynomial in  $x$  that fits each of the graphs below.



## 2.4 Rational Polynomials and Their Graphs

*Big Ideas:*

- Understand the additional features that rational polynomials have
- Efficiently graph rational polynomials using:

*Intercepts (including the behavior at x-intercepts)*

*End behaviors (including horizontal and slant asymptotes)*

*Vertical asymptotes*

**Information 185.** Rational polynomial functions are of the form  $y = \frac{f(x)}{g(x)}$ , where  $f$  and  $g$  are polynomials in  $x$ . Rational comes from the same place as ratio, so rational polynomials are ratios of polynomials. Rational polynomials have many of the same behaviors as polynomials, such as  $x$ - and  $y$ -intercepts, right and left end behaviors, etc. One of the features that rational polynomials can have that do not occur in polynomials are asymptotes (vertical, horizontal, or slant).

**Question 186.** Give all intercepts for the following rational polynomials:

a)  $y = \frac{x^2-1}{x^2+1}$

b)  $y = \frac{1-x^2}{3x+1}$

c)  $y = \frac{x^3-125}{2x-1}$

d)  $y = \frac{5x}{(x-1)^2(3x+1)}$

e)  $y = \frac{x^2+4x+4}{(x-2)^2}$

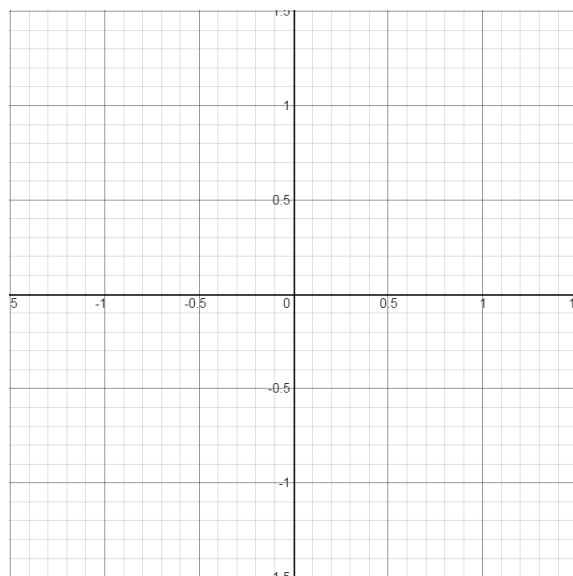
f)  $y = \frac{x^2+4x+4}{x-2}$

g)  $y = \frac{x-2}{x^2+4x+4}$

**Question 187.** Draw the graphs for the following basic rational polynomials on the same set of axes below:

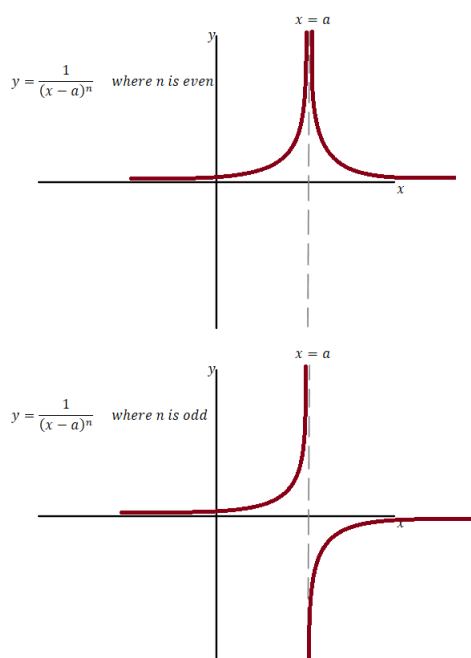
$$y = 1/x, y = 1/x^2, y = 1/x^3, y = 1/x^4$$





- a) What patterns do you see for the end behavior? Do even degrees still have the same behavior on both sides? Do odd degrees have opposite behaviors?
- b) What patterns do you see for the behavior around  $x = 0$ ? Do even degrees still have the same behavior on both sides? Do odd degrees have opposite behaviors?

**Information 188.** A rational polynomial of the form  $y = \frac{f(x)}{g(x)}$  will have a vertical asymptote at  $x = a$  if  $g(a) = 0$  and  $f(a) \neq 0$ . Vertical asymptotes have multiplicity the same way that  $x$ -intercepts do and you can determine the directions (same or opposite) in which the asymptote will be approached in the same way. In other words, a vertical asymptote  $x = a$  coming from a term of multiplicity  $k$  (the factor will look like  $(x - a)^k$ ) will behave like  $1/x^k$  does around  $x = 0$ . The graph of a rational polynomial should **NOT** intersect a vertical asymptote since the denominator of the rational polynomial is zero at the  $x$ -value given by the vertical asymptote.



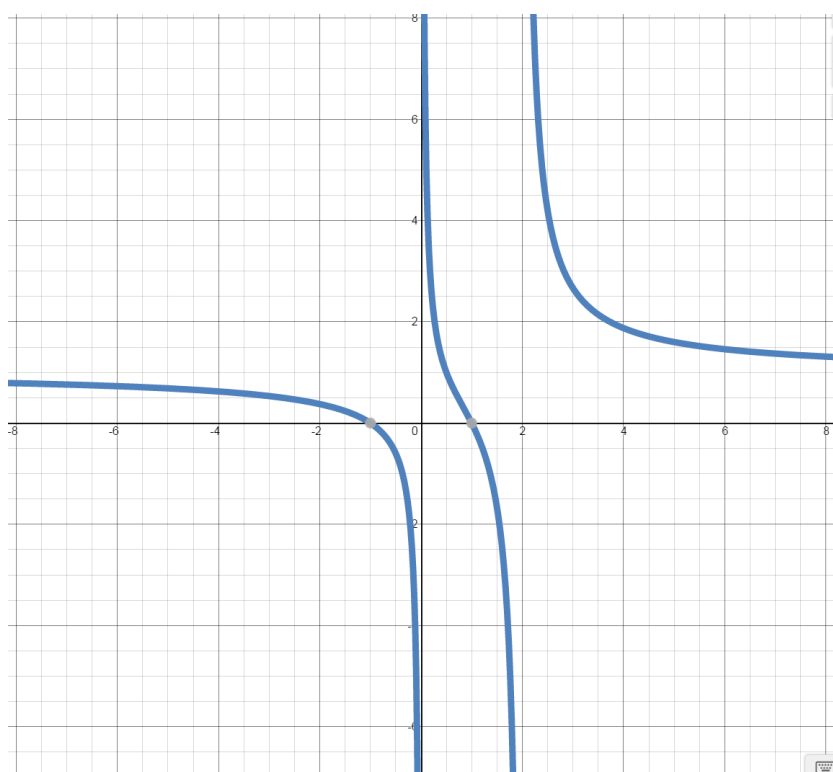
**Question 189.** Give all vertical asymptotes (and multiplicity) for the following rational polynomials:

- a)  $y = \frac{x^2-1}{x^2+1}$
- b)  $y = \frac{1-x^2}{3x+1}$
- c)  $y = \frac{x^3-125}{2x-1}$
- d)  $y = \frac{5x}{(x-1)^2(3x+1)}$
- e)  $y = \frac{x^2+4x+4}{(x-2)^2}$
- f)  $y = \frac{x^2+4x+4}{x-2}$
- g)  $y = \frac{x-2}{x^2+4x+4}$

**Information 190.** Horizontal and slant asymptotes describe some of the possible end behaviors of rational polynomials. Because we are trying to describe end behavior, we need to look at the highest degree terms, specifically the **ratio of the highest degree terms** in the numerator and denominator. The ratio of the highest degree terms is different than the ratio of the degree of the numerator to the degree of the denominator.

*Similar to a polynomial, a rational polynomial will have the same end behavior as the ratio of its highest degree terms. Horizontal asymptotes correspond to horizontal (or constant) behavior on the ends and slant asymptotes correspond to slanted (non-horizontal) linear behavior on the ends. If you find that the graph has a slant asymptote, then you need to perform polynomial division to find the slant asymptote.*

**Question 191.** Answer all of the questions based on the following graph of a rational polynomial.



- List out all vertical asymptotes of the rational polynomial and their multiplicities.
- Give all intercepts (both  $x$  and  $y$ ) for the rational polynomial.
- What line does this graph have as an end behavior? In other words, what line does this graph approach as you go off the ends of the graph. It may be helpful to cover up the middle part of the graph to look at the end behavior (from  $-4$  to  $4$  in  $x$ ).

As the previous problem shows, horizontal asymptotes can cross the graph of a rational polynomial because they only describe the behavior of

the graph on the right and left edges and do not tell us what is happening in the middle of the graph.

**Question 192.** Answer all of the questions based on the following graph of a rational polynomial.

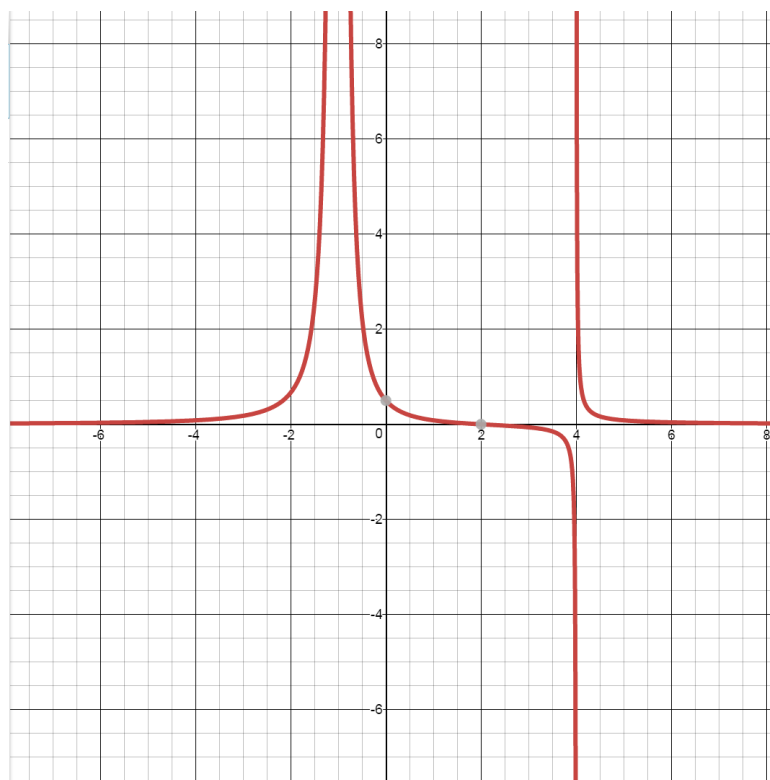


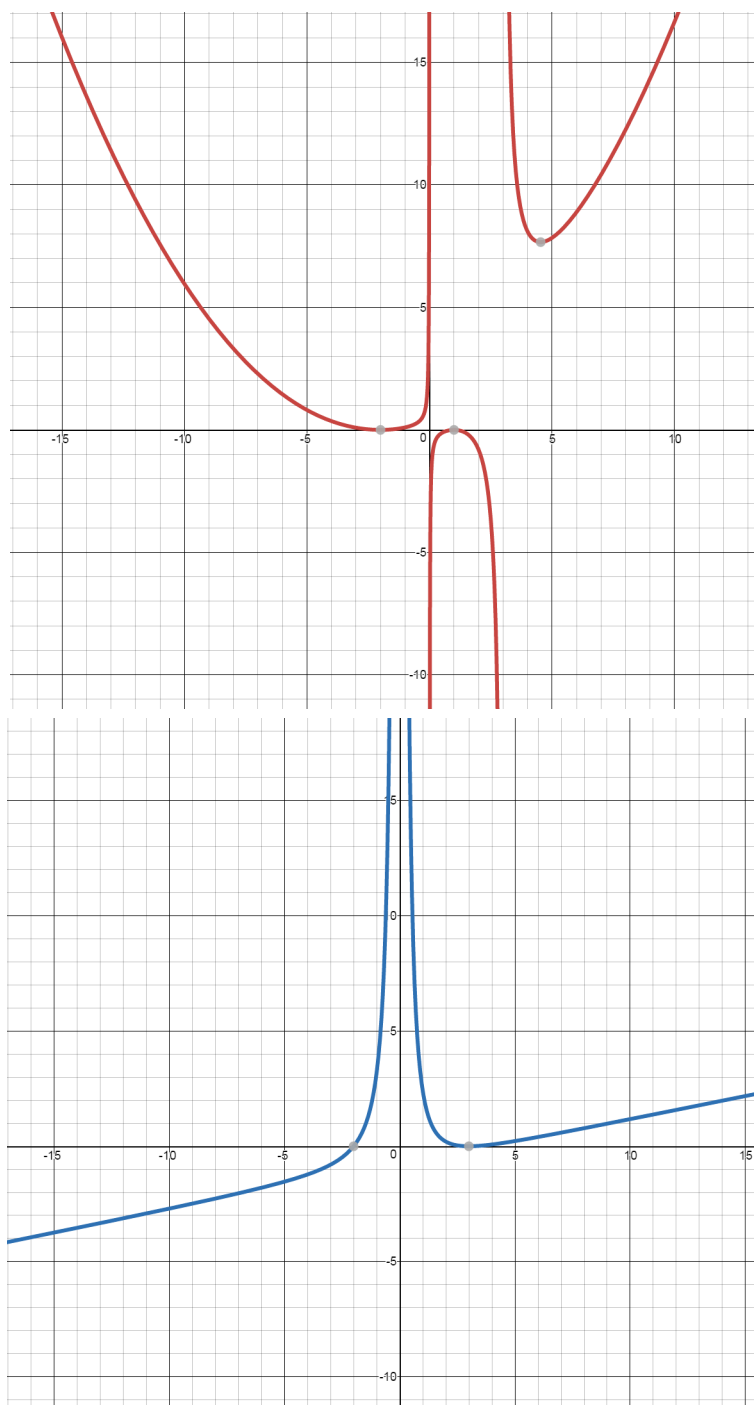
- List out all vertical asymptotes of the rational polynomial and their multiplicities.
- Give all intercepts (both  $x$  and  $y$ ) for the rational polynomial.
- What line does this graph have as an end behavior? In other words, what line does this graph approach as you go off the ends of the graph. It may be helpful to cover up the middle part of the graph to look at the end behavior (from  $-4$  to  $4$  in  $x$ ).

The previous problem shows how the end behavior of a rational polynomial can be a slanted line. As you will see over the next several problems, rational polynomials can have only one of the following possibilities: a horizontal asymptote, a slant asymptote, or neither.

**Question 193.** For each of the following graphs,

- a) State all vertical asymptotes and their multiplicities
- b) State all  $x$ - and  $y$ - intercepts (including multiplicities for  $x$ -intercepts).
- c) State if the graph has a horizontal asymptote, slant asymptote, or neither. Give the equation of the horizontal or slant asymptote, if they exist.





**Question 194.** a) What is the ratio of the highest degree terms for the following rational polynomials?

- b) Simplify the ratio of the highest degree terms. What will then end behavior of this simplified expression be?
- c) What is the right and left end behavior, in other words, what horizontal or slant asymptotes will the graph have? Remember that if you have a slant asymptote, you will need to perform polynomial long division on the rational polynomial to find the equation of the slant asymptote.

a)  $y = \frac{x^2-1}{x^2+1}$

b)  $y = \frac{1-x^2}{3x+1}$

c)  $y = \frac{x^3-125}{2x-1}$

d)  $y = \frac{5x}{(x-1)^2(3x+1)}$

e)  $y = \frac{x^2+4x+4}{(x-2)^2}$

f)  $y = \frac{x^2+4x+4}{x-2}$

g)  $y = \frac{x-2}{x^2+4x+4}$

**Question 195.** Using the information you computed in the questions of this section, draw the graphs of the following rational polynomials. Be sure to label **all** intercepts, asymptotes and other features of your graph.

a)  $y = \frac{x^2-1}{x^2+1}$

b)  $y = \frac{1-x^2}{3x+1}$

c)  $y = \frac{x^3-125}{2x-1}$

d)  $y = \frac{5x}{(x-1)^2(3x+1)}$

e)  $y = \frac{x^2+4x+4}{(x-2)^2}$

f)  $y = \frac{x^2+4x+4}{x-2}$

g)  $y = \frac{x-2}{x^2+4x+4}$

## Chapter 3

### The General Second Degree Equation and Conic Sections

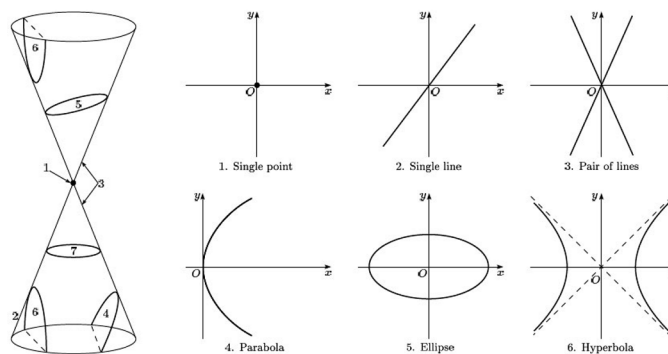
**Information 196.** Previously, we had the general form of a line as given by the general 1st degree equation:

$$Ax + By + C = 0$$

In the next several weeks we will be looking at the **general second degree equation**:

$$Ax^2 + Bxy + Cy^2 + Dx + Ey + F = 0$$

The possible graphs of the general second degree equation are called **conic sections**.



#### 3.1 Circles

*Big Ideas:*

- Identify the equation of a circle



- Identify the center and radius of a circle given the general form of a circle.

**Information 197.** A circle is the set of all points in a plane at a fixed distance (called the radius) from a fixed point (called the center).

- Question 198.**
- a) What is the distance from  $(x, y)$  to  $(-3, 7)$ ?
  - b) Let  $C_1$  be the circle with center  $(-3, 7)$  and radius 4. If  $(x, y)$  is on  $C_1$ , what should the distance from part a) equal?
  - c) Use your previous answer to give an equation of the circle  $C_1$ . Your answer should have a square root in it.
  - d) Simplify your answer to the previous part by getting rid of the square root but do not expand any other terms.
  - e) What would your simplified equation be if the center was  $(h, k)$  and radius was  $R$ ? This is the **Standard Form of a Circle**.

Given a general 2nd degree equation, we would like to tell when we have a circle or not before we graph it. Ideally, we want to identify the shape of the graph from a simple rule based on the equation you are given.

**Question 199.** Expand the Standard Form of a Circle into a general second degree equation of the form  $Ax^2 + Bxy + Cy^2 + Dx + Ey + F = 0$ . Be sure to combine all like terms so you can compare your expanded Standard Form of a Circle to the general second degree equation. Don't worry about how  $R$ ,  $h$ , and  $k$  are related to  $A$ ,  $B$ , etc. What pattern can you see in how a circle can be written in general 2nd degree form? What terms are missing?

**Question 200.** For each of the following general 2nd degree equations, state whether the graph can be a circle? Hint: Apply the patterns you saw in the last problem to decide whether the graph is a circle or not.

- a)  $3x^2 + 4xy + 3y^2 - 2x + 4y - 10 = 0$
- b)  $3x^2 + 3y^2 - 2x + 4y - 10 = 0$
- c)  $3x^2 - 3y^2 - 2x + 4y - 10 = 0$
- d)  $3x^2 - 2x + 4y - 10 = 0$
- e)  $4x + y^2 + 2x^2 - 2y = 0$

Remember our earlier discussion about how to complete the square from Chapter 1. Completing the square will be necessary to convert general 2nd degree equations to the standard form of a circle.

**Question 201.** What is the center and radius of the circle given by  $2x^2 + 2y^2 - 4x + 10y - 10 = 0$ ? Give a graph.

**Question 202.** What is the center and radius of the circle given by  $2x^2 + 2y^2 - 4x + 10y + 20 = 0$ ? Give a graph.

**Question 203.** What is the center and radius of the circle given by  $2x^2 + 2y^2 - 4x + 10y + \frac{29}{2} = 0$ ? Give a graph.

## 3.2 Parabolas

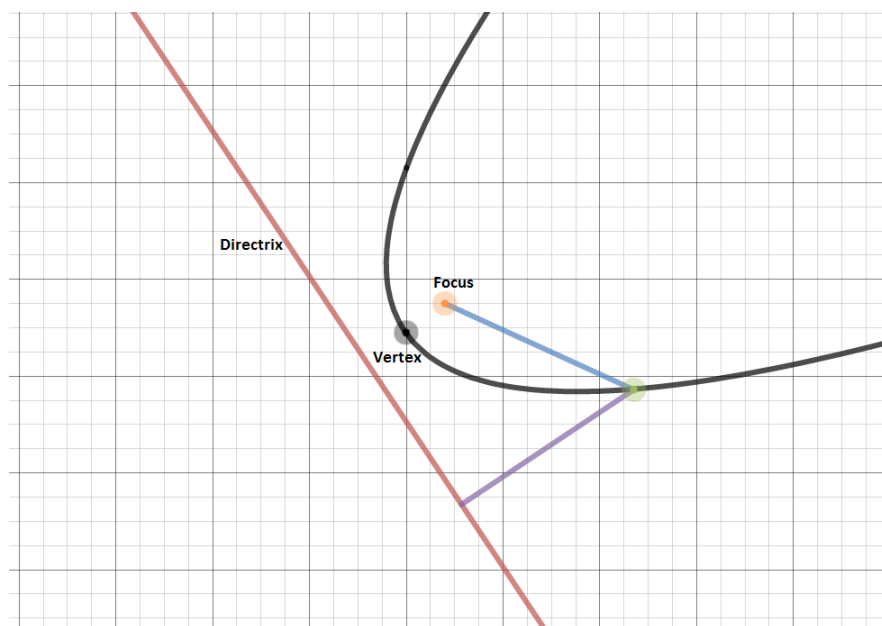
*Big Ideas:*

- Understand how the definition of a parabola gives the standard form of a parabola
- Identify and apply the standard form of a parabola to algebraic and word problems.
- Understand and be able to label the important graphical features of a parabola including the focus, the vertex, and the directrix.

Just like our previous shapes (lines, polynomials, rational polynomials, circles), we want to find some form that helps us figure out the graph or important points in the geometry.

**Information 204.** A *parabola* is the set of all points in a plane equidistant from a fixed point (called the focus) and a fixed line (called the directrix)

In other words, points on the parabola should be the same distance away from the directrix as they are from the focus.



In the next question we will use the definition of a parabola to get the standard form of a parabola.

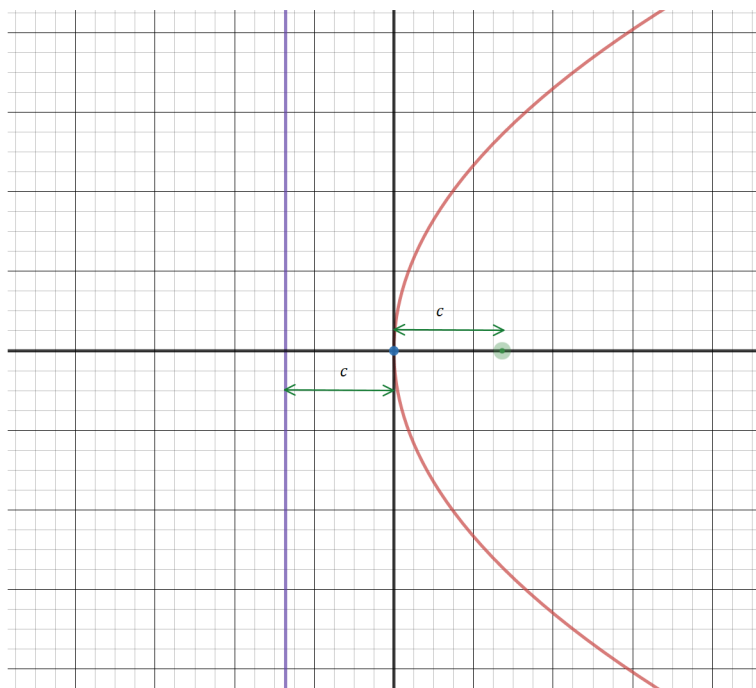
- Question 205.** a) On the same set of axes, graph the point  $(c,0)$  and  $x = -c$ .
- b) What is the distance from the point  $(x,y)$  to the point  $(c,0)$ ?
- c) What is the distance from the point  $(x,y)$  to the line  $x = -c$ ?
- d) Use your answer to the previous parts to give the equation of a parabola with focus  $(c,0)$  and directrix given by  $x = -c$ .
- e) Simplify the equation of the parabola as much as possible. This will require some algebra but we should have a nice form to use for parabolas of this type and we will not need to do this algebra again for a parabola. Hint: Solve for  $y^2$  at the end.
- f) Fill in your graph above with the graph of the parabola with focus  $(c,0)$  and directrix  $x = -c$ .

Notice that in the previous problem, the focus is on the  $x$  axis, the directrix is of the form  $x = a$  constant, the linear term in the standard form is  $x$ , and the parabola opens in the  $x$  direction (either right or left depending on the sign of  $c$ ).

**Question 206.** How would your equation change if the focus of a parabola is at the point  $(0,c)$  and the directrix is given by  $y = -c$ ?

**Information 207.** A conic section in **standard position** means that the focus (or foci) is on either the  $x$ - or  $y$ -axis and the center is at the origin.

For a parabola, the **vertex** and the **center** are the same point and  $c$  is the distance from the center to the focus. You should not think of  $c$  as being the coordinate of the focus since not every parabola we will deal with is in standard position. When plotting a parabola, you need to label the focus, the directrix, and the vertex.



Note that the forms you found in Questions 205 and 206 will work for negative values of  $c$  as well.

**Question 208.** a) What value of  $c$  will make  $y = x^2$  fit the forms you just found?

b) Graph  $y = x^2$ . Be sure to include the focus and directrix on your graph.

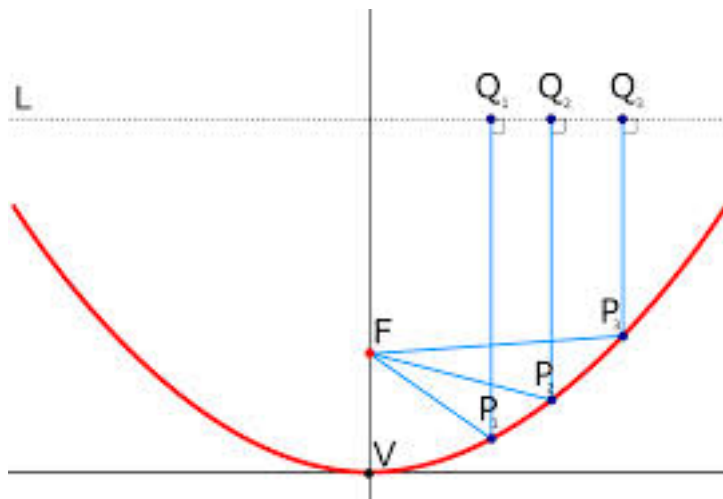
**Question 209.** Graph  $y^2 = -3x$ .

**Question 210.** What is the equation of the parabola in standard position with focus  $(0, -6)$ ? What is  $c$  for this problem?

**Question 211.** Give the equations of **all** parabolas in standard position that contain the point  $(2, 4)$ . Hint: There are two answers to this problem.

**Question 212.** Give the equations of all parabolas in standard position that contain the points  $(3, -4)$  and  $(-3, -4)$

**Information 213.** Parabolas have many uses including as reflectors, as bridge supports, and in celestial mechanics. For instance, parallel beams of incoming light or sound will be reflected by a parabolic mirror through the focus.



When solving application/word problems make sure you draw a good picture and label all of the information you have before you try to put coordinates to the problem or use an equation.

**Question 214.** While watching the Dallas Cowboys play the New England Patriots, you notice that the Patriots are using a parabolic reflector with a microphone at its focus to spy on Jerry Jones' drink orders. You notice that the microphone is in the same plane as the edge of the reflector and the reflector has a diameter of 3.5 feet. How far is the microphone from the vertex of the reflector?

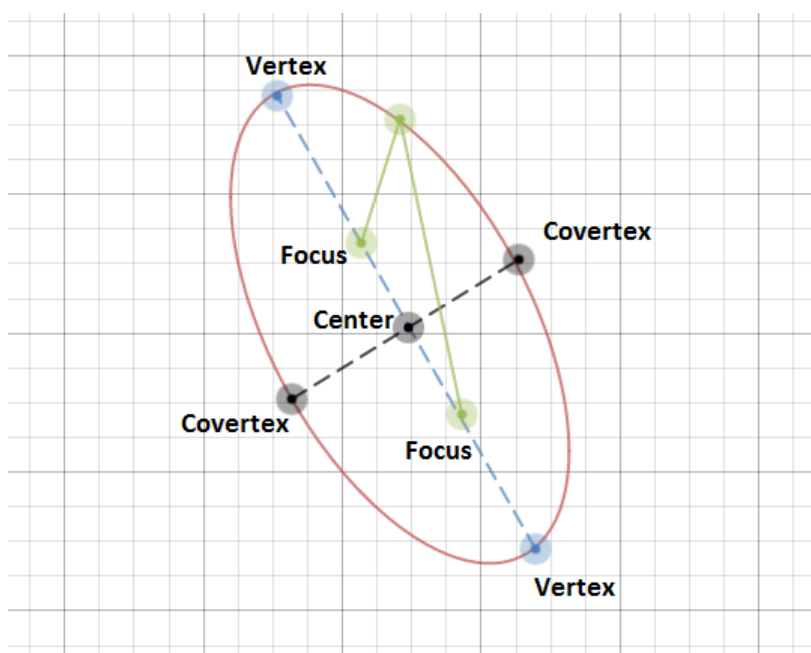
**Question 215.** Later in the game you see another parabolic reflector being used to spy on Tony Romo's wife but this time you can tell that the microphone is in the same plane as the edge of the reflector and that the microphone is 8 inches from the vertex of the reflector. How wide is this second listening device?

### 3.3 Ellipses

*Big Ideas:*

- Understand how the definition of an ellipse gives the standard form of an ellipse.
- Identify and apply the standard form of an ellipse to algebraic and word problems.
- Understand and be able to label the important graphical features of an ellipse including the center, the foci, the vertices, and the covertices.

**Information 216.** An **ellipse** is the set of all points such that the sum of the distances from the point  $(x,y)$  to a pair of distinct points (called foci) is a fixed constant. We will call this constant  $2a$ .



Remember: The “nice” conic sections we will deal with first are in standard position. Standard position means that the focus (or foci) is on either the  $x$ - or  $y$ -axis and the center is at the origin.

**Question 217.** Let  $C_1$  be the ellipse with foci  $F_1$  and  $F_2$ .

- If  $d_1$  is the distance from a point  $(x,y)$  to  $F_1$ ,  $d_2$  is the distance from a point  $(x,y)$  to  $F_2$ , and the point  $(x,y)$  is on  $C_1$ , how are  $d_1$ ,  $d_2$ , and  $a$  related?
- What is the distance from a point  $(x,y)$  to the point  $(c,0)$ ?
- What is the distance from a point  $(x,y)$  to the point  $(-c,0)$ ?

- d) Use your answer to the previous parts to give the equation of an ellipse with foci  $(c, 0)$  and  $(-c, 0)$ .
- e) Simplify your equation as much as possible. This will require some serious algebra but we should have a nice form to use for ellipses of this type and we will not need to do this algebra again for an ellipse. Near the end of this algebra you should substitute in  $b^2$  in where you see the factor  $a^2 - c^2$ . We will talk about what  $b$  means in the next couple of problems.
- f) What are the  $x$ - and  $y$ -intercepts for this ellipse?

**Question 218.** a) How does your equation change if the foci are  $(0, c)$  and  $(0, -c)$ ? Note that this is the same problem as before, just with the foci on the  $y$ -axis.

- b) What are the  $x$ - and  $y$ -intercepts for this ellipse?

**Information 219.** The points on the ellipse farthest from the center on the largest axis (called the major axis) are the **vertices** and the points on the shorter axis (called the minor axis) are the **covertices**. The vertices are a distance  $a$  from the center and the covertices are a distance  $b$  away from the center where  $a^2 = b^2 + c^2$ . Remember that  $c$  still measures the distance from the center to each focus.

Whenever you draw an ellipse, you need to label the center, foci, vertices, and covertices.

The **eccentricity** of an ellipse is  $\frac{c}{a}$ .

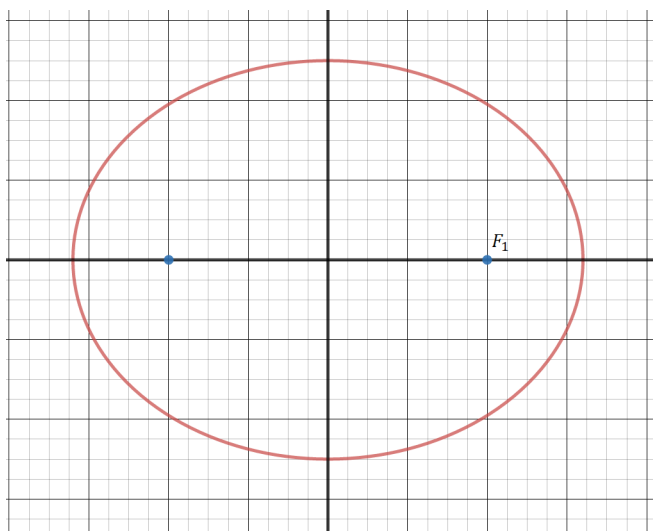
**Question 220.** Given that  $a^2 = b^2 + c^2$  for an ellipse, which of the vertices, covertices, or foci are farthest from the center?

**Question 221.** Sketch and label the graph of  $25x^2 + 16y^2 = 400$ . Think about how you can convert this equation into the standard form from the previous few problems.

**Question 222.** Find an equation of an ellipse with vertices  $(\pm 6, 0)$  and eccentricity  $3/5$ .

**Question 223.** Sketch and label the graph of  $9x^2 + y^2 = 36$ .

**Question 224.** Find an equation of an ellipse in standard position with vertex  $(5, 0)$  and contains the point  $(\sqrt{15}, 2)$



**Question 225.**

- a) What point on the ellipse above is closest to  $F_1$ ?
- b) What point on the ellipse above is farthest from  $F_1$ ?

**Information 226.** Ellipses are used as reflectors and are found in applications like planetary motion. For instance, the orbit of the Moon around Earth is an ellipse with the Earth at one of the foci and not at the center. Ellipses are useful as reflectors because any source of light or sound at one foci will be reflected directly at the other focus.

**Question 227.** A room is elliptic with vertical walls 6 feet high and an ellipsoid ceiling. If it is 40 feet long and 20 feet wide, where should two people stand (other than next to each other) so that they can whisper to each other without being heard by others in the room?

**Question 228.** If the orbit of the Moon around the Earth varies from 221,463 miles to 252,710 miles, find the eccentricity of the Moon's orbit and the lengths of the major and minor axes. Note that the distances given are not  $a$  and  $b$  (see Question 225).

**Question 229.** The ellipse in Washington DC is 3525 feet by 1265 feet. Give an equation for the edge of the ellipse if the axes are placed in the center with the y-axis as the major axis.

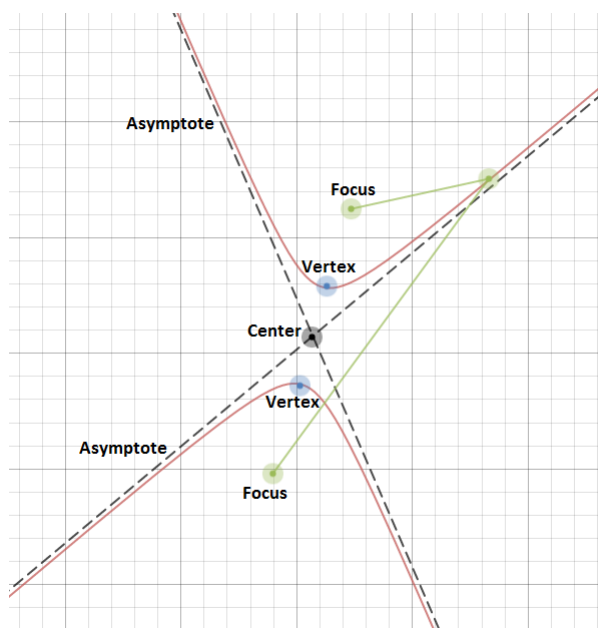
### 3.4 Hyperbolas

*Big Ideas:*



- Understand how the definition of a hyperbola gives the standard form of a hyperbola.
- Identify and apply the standard form of a hyperbola to algebraic and word problems.
- Understand and be able to label the important graphical features of a hyperbola including the center, the foci, the vertices, and the asymptotes.

**Information 230.** A **hyperbola** is the set of all points  $(x,y)$  in a plane such that the positive difference between the distances from  $(x,y)$  to a pair of distinct fixed points (called foci) is a fixed constant. Again, we will call this fixed constant  $2a$ . Remember: The “nice” conic sections we will deal with first are in standard position. Standard position means that the focus (or foci) is on either the  $x$ - or  $y$ -axis and the center is at the origin.



**Question 231.** Let  $C_1$  be the hyperbola with foci  $F_1$  and  $F_2$ .

- If  $d_1$  is the distance from a point  $(x,y)$  to  $F_1$ ,  $d_2$  is the distance from a point  $(x,y)$  to  $F_2$ , and the point  $(x,y)$  is on  $C_1$ , how are  $d_1$ ,  $d_2$ , and  $a$  related?
- What is the distance from a point  $(x,y)$  to the point  $(c,0)$ ?
- What is the distance from a point  $(x,y)$  to the point  $(-c,0)$ ?

- d) Use your answers from the previous parts to give the equation of a hyperbola with foci  $(c, 0)$  and  $(-c, 0)$ .
- e) Simplify your equation as much as possible. This will require some serious algebra but we should have a nice form to use for hyperbolas of this type and we will not need to do this algebra again. Near the end of this algebra you should substitute in  $b^2$  in where you see the factor  $c^2 - a^2$  (This is different than what we found for an ellipse). We will talk about what  $b$  means in the next couple of problems.
- f) What are the  $x$ - and  $y$ -intercepts for this hyperbola?

**Question 232.** a) How does your equation change if the foci are  $(0, c)$  and  $(0, -c)$ ?

b) What are the  $x$ - and  $y$ -intercepts for this hyperbola?

**Information 233.** The points on the hyperbola closest to the center (on the major axis) are the **vertices**. The vertices are a distance  $a$  from the center and the **asymptotes** are of the form  $y = \pm(\frac{a}{b})x$  (if foci are on the  $y$ -axis) or  $y = \pm(\frac{b}{a})x$  (if foci are on the  $x$ -axis) where  $a^2 + b^2 = c^2$ .

Whenever you draw a hyperbola, you need to label the center, foci, vertices, and asymptotes.

The **eccentricity** of a hyperbola is  $\frac{c}{a}$ .

**Question 234.** Sketch and label the graph of  $25x^2 - 16y^2 = 400$ .

**Question 235.** Give the equation of a hyperbola with vertices  $(0, \pm 3)$  and  $e = 5/3$

**Question 236.** Give the values of  $a$ ,  $b$ , and  $c$  for each of the following hyperbolas.

a)  $\frac{x^2}{16} - \frac{y^2}{25} = 1$

b)  $\frac{x^2}{25} - \frac{y^2}{16} = 1$

c)  $\frac{y^2}{16} - \frac{x^2}{25} = 1$

**Question 237.** Sketch and label the graph of  $9x^2 - y^2 = -36$ .

**Question 238.** A proton is launched along the line  $y = \frac{1}{2}x$  toward the nucleus of an atom at the origin. If the proton is deflected upwards toward the line  $y = -\frac{1}{2}x$  along a hyperbolic path, give the equation for the path of the proton.

**Question 239.** Repeat the previous problem if the proton is deflected downward toward the line  $y = -\frac{1}{2}x$  along a hyperbolic path.

**Question 240.** A person standing at a point  $Q = (x, y)$  hears the crack of a rifle at point  $P_1 = (1000, 0)$  and the sound of the bullet hitting the target at  $P_2 = (-1000, 0)$  at the same time. The bullet travels at 2000 ft/s and sound travels at 1100 ft/s. We want to find an equation relating  $x$  and  $y$ .

- a) Draw a graph with the points  $Q$ ,  $P_1$  and  $P_2$  labeled.
- b) Find  $t_1$ , the time it takes the bullet to go from the rifle to the target.
- c) Find  $t_2$ , the time it takes the sound of the gun to reach the person at  $Q$ .
- d) Find  $t_3$ , the time it takes the sound of the target being hit to reach the person at  $Q$ .
- e) How are  $t_1$ ,  $t_2$ , and  $t_3$  related?
- f) Use your answers to the previous questions to find an equation relating  $x$  and  $y$ .

### 3.5 Translated Conic Sections

*Big Ideas:*

- Review translation of coordinates
- Understand (geometrically and algebraically) when conic sections can be translated to standard position.

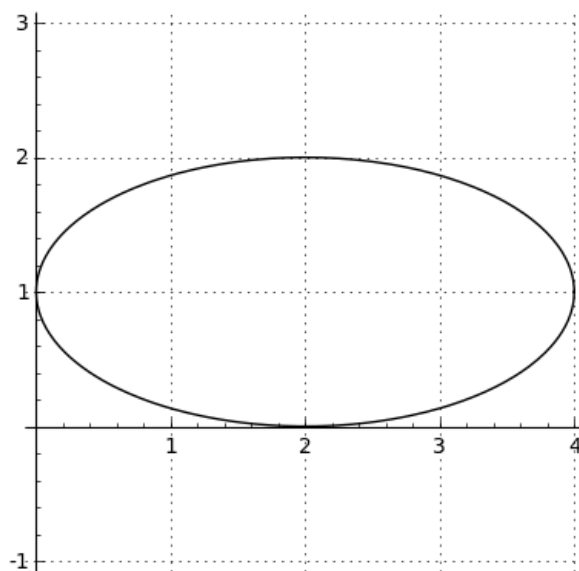
**Question 241.** a) Write out the forms of a parabola in standard position (there should be two). For each form, give the focus, the directrix, and the vertex.

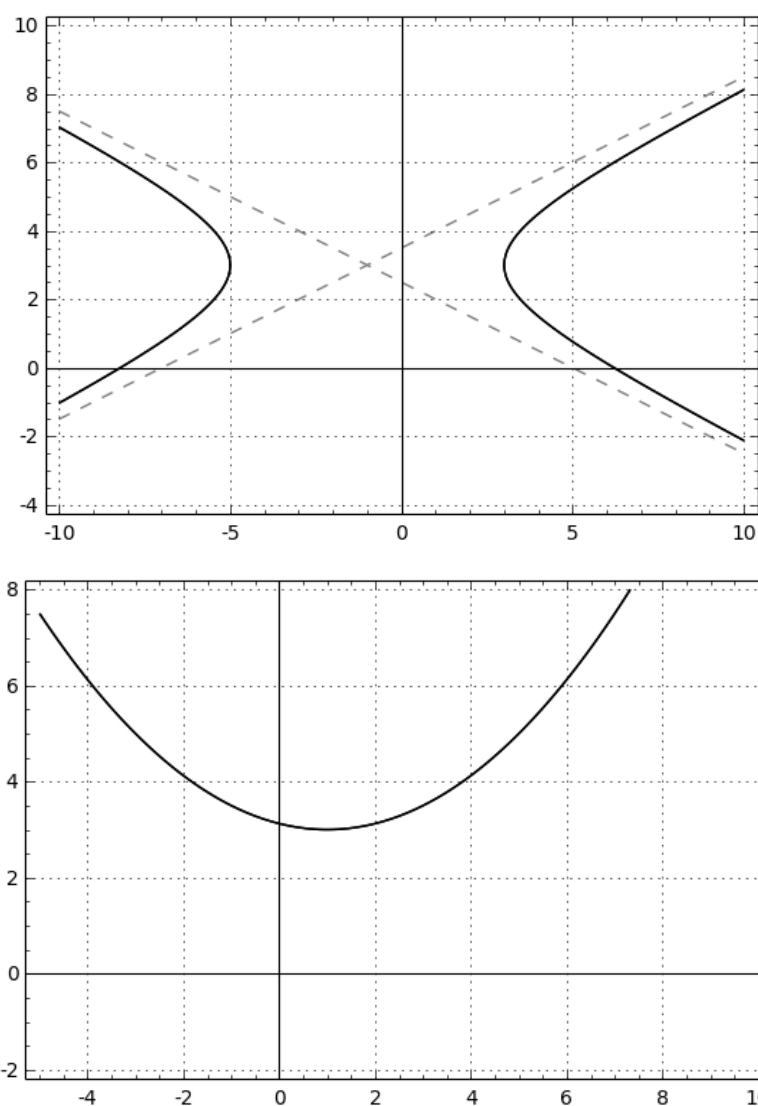
- b) Write a sentence that describes what  $c$  measures for a parabola.
- c) How far is the center from the vertex in a parabola?
- d) Write out the forms of an ellipse in standard position (there should be two). For each form, give the foci, the vertices, and the covertices.
- e) Write a sentence that describes what  $a$ ,  $b$ , and  $c$  measures for an ellipse.
- f) How are  $a$ ,  $b$ , and  $c$  related for an ellipse? Which is the largest?

- g) Write out the forms of a hyperbola in standard position (there should be two). For each form, give the foci, the vertices, and the asymptotes.
- h) Write a sentence that describes what  $a$ ,  $b$ , and  $c$  measures for a hyperbola.
- i) How are  $a$ ,  $b$ , and  $c$  related for a hyperbola? Which is the largest?

**Question 242.** For each of the shapes below:

- a) Find the center of the conic section.
- b) In a new color, draw a new set of axes through the **center** of the conic section and label them  $\hat{x}$  and  $\hat{y}$ .
- c) Write the equation of the conic section in terms of the  $\hat{x}$ - and  $\hat{y}$ -coordinates. Hint: In terms of  $\hat{x}$  and  $\hat{y}$  you have a conic section in standard position and can use your forms from Question 241.
- d) Recall from Questions 36 and 37 that if the origin of the  $\hat{x}\hat{y}$ -axes has coordinates  $(h, k)$  in terms of the  $xy$ -axes, then  $\hat{x} = x - h$  and  $\hat{y} = y - k$ . Use these ideas to write the equation of the conic section in terms of the  $x$ - and  $y$ -axes.





*In the next problem, we will write out all of the translated conic section forms.*

- Question 243.**    a) Write out the form of a parabola that has center  $(h, k)$  and opens left or right. Give the focus, the directrix, and the vertex.
- b) Write out the form of a parabola that has center  $(h, k)$  and opens up or down. Give the focus, the directrix, and the vertex.
- c) Write out the form of an ellipse that has center  $(h, k)$  and its major axis moves left/right. Give the foci, the vertices, and the covertices.

- d) Write out the form of an ellipse that has center  $(h, k)$  and its major axis moves up/down. Give the foci, the vertices, and the covertices.
- e) Write out the form of a hyperbola that has center  $(h, k)$  and opens left/right. Give the foci, vertices, and asymptotes.
- f) Write out the form of a hyperbola that has center  $(h, k)$  and opens up/down. Give the foci, vertices, and asymptotes.

**Question 244.** For each of the forms in the previous question, expand each of the forms and compare the results to the general second degree equation ( $Ax^2 + Bxy + Cy^2 + Dx + Ey + F = 0$ ). What kinds of terms do you notice? Which terms are missing? Which terms can have the same or opposite signs? Just like we talked about with circles, the goal of this exercise is to be given a general second degree equation of the form,  $Ax^2 + Bxy + Cy^2 + Dx + Ey + F = 0$ , and identify if the graph will be one of the translated conic sections.

For example, the form  $(y - k)^2 = 4c(x - h)$  will have a  $y^2$ -term but not  $x^2$  and  $xy$ -terms. In other words,  $A = B = 0$  and  $C \neq 0$ .

**Question 245.** For each of the following general second degree equations, identify what type of conic section is represented and complete the square or factor as necessary to obtain the translated form of the conic section. If it is not possible to identify the type of conic section, state why you can't identify the shape of the graph.

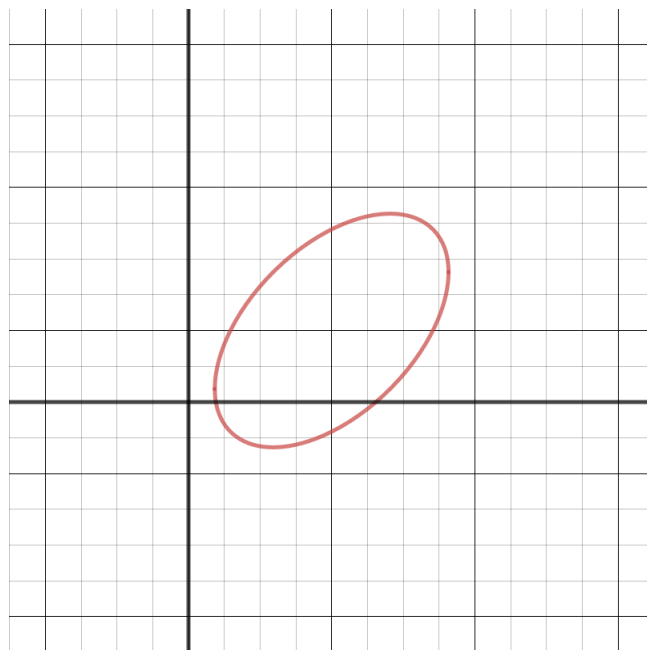
- a)  $x^2 - 8x - 8y + 8 = 0$
- b)  $x^2 - xy + y^2 - 2 = 0$
- c)  $4x^2 + y^2 + 24x - 2y + 21 = 0$
- d)  $9x^2 - 4y^2 + 90x + 32y + 125 = 0$
- e)  $x^2 + 4xy - 2y^2 - 6 = 0$

### 3.6 Rotated Conic Sections

*Big Ideas:*

- Identify both algebraically and geometrically, when rotation of coordinates are necessary
- Algebraically perform rotation of coordinates to get a conic section in standard position.

**Question 246.** Answer the following questions for the ellipse graphed below



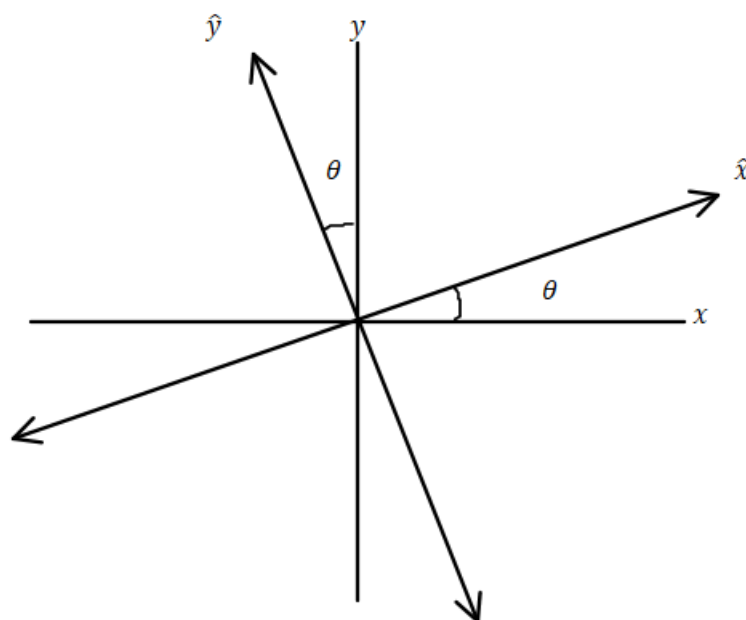
- Draw the major and minor axes on the graph of the ellipse.
- What is the center of the ellipse?
- Will translating coordinates put the ellipse into standard position? Why or why not?

**Information 247.** In our previous problems, we saw how translating our coordinate system to the center of our figure ( $\hat{x} = x - h$  and  $\hat{y} = y - k$ ) simplified our problem to standard position.

We still have to find equations and graph conics that are not oriented up/down or left/right. For this we will need to look at rotated coordinate systems. Specifically, if we would like to rotate our coordinate system counterclockwise by  $\theta$  around the origin, we use the substitution

$$x = \hat{x} \cos(\theta) - \hat{y} \sin(\theta)$$

$$y = \hat{x} \sin(\theta) + \hat{y} \cos(\theta)$$



**Question 248.** a) Draw a set of  $xy$ -axes and in another color draw  $\hat{x}\hat{y}$ -axes given by a rotation of  $\frac{\pi}{2}$ .

b) Plug  $\theta = \frac{\pi}{2}$  into the coordinate rotation equations given above and simplify.

c) Does your answer from part b) make sense with the geometric picture you drew in part a)?

**Question 249.** a) How far is  $y = x + 1$  from the origin?

b) Simplify the coordinate rotation equations for  $\theta = \frac{\pi}{4}$ .

c) Using your simplified coordinate rotation equations from part a), find a new representation of the line  $y = x + 1$  after rotating by an angle of  $\frac{\pi}{4}$ . In other words, find a new equation for  $y = x + 1$  be in terms of  $\hat{x}$  and  $\hat{y}$ .

d) Draw  $y = x + 1$  on the  $xy$ -axes.

e) Draw your answer to part c) on a separate plot using  $\hat{x}\hat{y}$ -axes.

f) Now draw a graph that contains both the  $xy$ -axes and  $\hat{x}\hat{y}$ -axes (how are they related?). What does the graph of  $y = x + 1$  look like on this new plot?



**Question 250.** Find a new representation of  $x^2 - xy + y^2 - 2 = 0$  after rotating by  $45^\circ$ . Is your new rotated conic section in standard position (relative to the  $\hat{x}$  and  $\hat{y}$  coordinates)? If so, graph the conic with both the original and rotated set of axes.

**Question 251.** Find a new representation for  $31x^2 + 21y^2 + 10\sqrt{3}xy = 144$  after rotating by  $\frac{\pi}{3}$ . Is your conic section in standard position? If so, graph the conic with both the original and rotated set of axes.

**Information 252.** Given a general second degree equation of the form  $Ax^2 + Bxy + Cy^2 + Dx + Ey + F = 0$ , rotation by an angle  $\theta$  that satisfies  $\tan(\theta) = \frac{(C-A) \pm \sqrt{(C-A)^2 + B^2}}{B}$  will give a representation without a  $xy$ -term.

**Question 253.** What angle of rotation is needed to eliminate the  $xy$ -term of  $x^2 - xy + y^2 - 2 = 0$ ?

**Question 254.** What angle of rotation is needed to eliminate the  $xy$ -term of  $31x^2 + 10\sqrt{3}xy + 21y^2 - 144 = 0$ ?

**Question 255.** What angle of rotation is needed to eliminate the  $xy$ -term of  $x^2 + 4xy - 2y^2 - 6 = 0$ ?

**Question 256.** Give the equation of the conic section given by  $31x^2 + 10\sqrt{3}xy + 21y^2 = 144$  after rotating to eliminate the  $xy$ -term. Graph the conic with both the original and rotated set of axes.

**Question 257.** Give the equation of the conic section given by  $x^2 + 4xy - 2y^2 - 6 = 0$  after rotating to eliminate the  $xy$ -term. Graph the conic with both the original and rotated set of axes.

**Information 258.** The shape of the conic section with equation  $Ax^2 + Bxy + Cy^2 + Dx + Ey + F = 0$  is given by the following table:

Conic Section	$B^2 - 4AC$
Hyperbola	Positive
Parabola	0
Ellipse	Negative

**Question 259.** What kind of conic section is:

- a)  $x^2 - xy + y^2 - 2 = 0$
- b)  $31x^2 + 10\sqrt{3}xy + 21y^2 - 144 = 0$
- c)  $x^2 + 4xy - 2y^2 - 6 = 0$ ?
- d)  $3x^2 - 8xy + y^2 - 9 = 0$

$$e) 4x^2 + 3xy - y^2 - 9 = 0$$

$$f) -2x^2 + 12xy - 18y^2 - 9 = 0$$

$$g) 9x^2 + 8xy - 6y^2 = 70$$

### 3.7 Other Parametric Forms

*Big Idea:*

- Develop parameterizations of other shapes, including polynomials and conic sections.

**Information 260.** Recall the equation  $(x, y) = (x_1 + t(x_2 - x_1), y_1 + t(y_2 - y_1))$  is the **Parametric Form of a Line** through  $(x_1, y_1)$  and  $(x_2, y_2)$ . We would like to try to describe other shapes using parametric equations. Parametric equations can be given as  $x(t)$  and  $y(t)$  or as a vector valued function  $\vec{v}(t) = \langle x(t), y(t) \rangle$ .

**Question 261.** Graph each of the following parametric equations. It will probably be helpful to calculate the  $(x, y)$  points to correspond to several  $t$  values like you did in Question 122.

$$a) (x, y) = (3t - 1, 4t + 2)$$

$$b) (x, y) = (t - 1, t + 1)$$

$$c) (x, y) = (t^2 - 1, t^2 + 1)$$

$$d) (x, y) = (t^2 - 2t, t)$$

$$e) (x, y) = (\cos(t), \tan(t))$$

Most parameterizations come from adapting a known shape. The next several problems move from a circle to a translated ellipse.

**Question 262.** Give parametric equations for the circle centered at the origin of radius 1. Be sure to give the bounds of your parameter  $t$ . Plot your parametric equations to confirm your answer.

**Question 263.** Give parametric equations for the circle centered at  $(h, k)$  of radius 1. Be sure to give the bounds of your parameter  $t$ . Plot your parametric equations to confirm your answer.

**Question 264.** Give parametric equations for  $\frac{x^2}{4} + \frac{y^2}{9} = 1$ . Be sure to give the bounds of your parameter  $t$ . Plot your parametric equations to confirm your answer.

**Question 265.** Give parametric equations for  $\frac{(x-h)^2}{a^2} + \frac{(y-k)^2}{b^2} = 1$ . Be sure to give the bounds of your parameter  $t$ . Plot your parametric equations to confirm your answer.

You could also use one of the variables ( $x$  or  $y$ ) as your parameter. After setting  $x$  or  $y$  equal to  $t$ , you can then solve for the other variable in terms of  $t$ .

**Question 266.** Give parametric equations for  $y = x^3 - x^2$ . Be sure to give the bounds of your parameter  $t$ . Plot your parametric equations to confirm your answer.

**Question 267.** Give parametric equations for  $y = x^2 - x^4$ . Be sure to give the bounds of your parameter  $t$ . Plot your parametric equations to confirm your answer.

**Question 268.** Give parametric equations for  $y^2 - 8x - 8y + 8 = 0$ . Be sure to give the bounds of your parameter  $t$ . Plot your parametric equations to confirm your answer.

**Question 269.** Give parametric equations for the positive branch of  $9x^2 - 4y^2 + 90x + 32y + 125 = 0$ . Be sure to give the bounds of your parameter  $t$ . Plot your parametric equations to confirm your answer.