

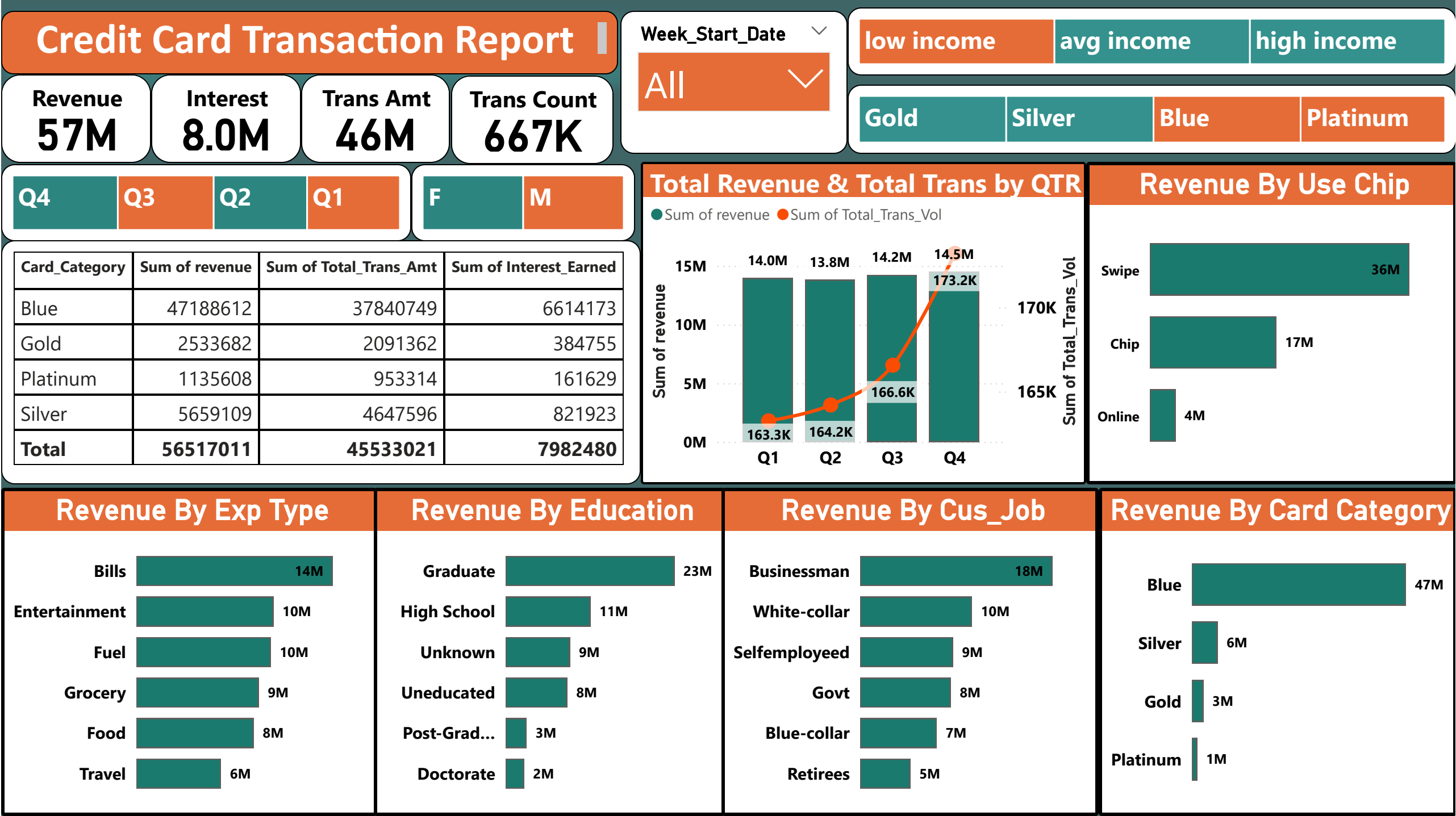
weekno	previous_week_revenue	current_week_revenue	week_revenue
36	1116901	1078573	-3.4%
39	1117638	994184	-11.0%
7	1121745	1099909	-1.9%
12	1131281	1106533	-2.2%
22	1147870	1018518	-11.3%
4	1148250	1071919	-6.6%
29	1153365	1041929	-9.7%

Delinquent_Acc	Blue-collar	Businessman	Govt	Retirees	Selfemployeed	White-collar	Total
0	14.75%	17.81%	14.00%	9.16%	23.87%	14.35%	93.94%
1	0.85%	0.99%	1.10%	0.61%	1.66%	0.85%	6.06%
Total	15.60%	18.80%	15.10%	9.77%	25.53%	15.19%	100.00%

Gender	Blue-collar	Businessman	Govt	Retirees	Selfemployeed	White-collar	Total
F	9.34%	9.81%	7.26%	5.32%	19.82%	6.62%	58.17%
M	6.27%	8.99%	7.84%	4.45%	5.71%	8.58%	41.83%
Total	15.60%	18.80%	15.10%	9.77%	25.53%	15.19%	100.00%

Activation_30_Days	F	M	Total
0	23.82%	18.72%	42.54%
1	34.34%	23.11%	57.46%
Total	58.17%	41.83%	100.00%

incomegroup	F	M	Total
avg income	16.75%	14.35%	31.10%
high income	4.04%	25.38%	29.42%
low income	37.37%	2.11%	39.48%
Total	58.17%	41.83%	100.00%



Credit Card Customer Report

Swipe Online Chip

Gold Silver Blue Platinum

Revenue
57M

Interest
8.0M

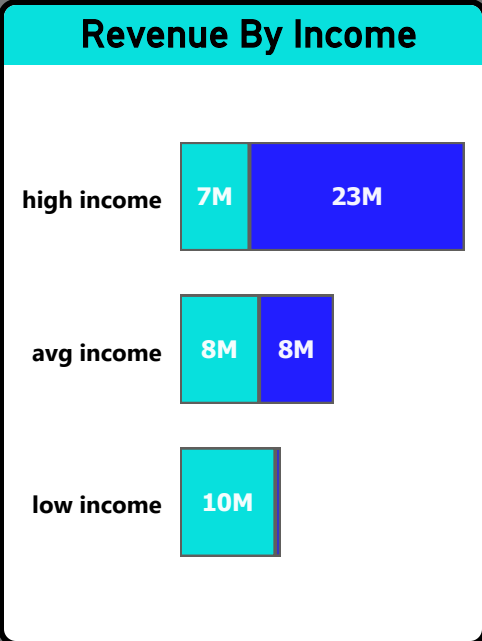
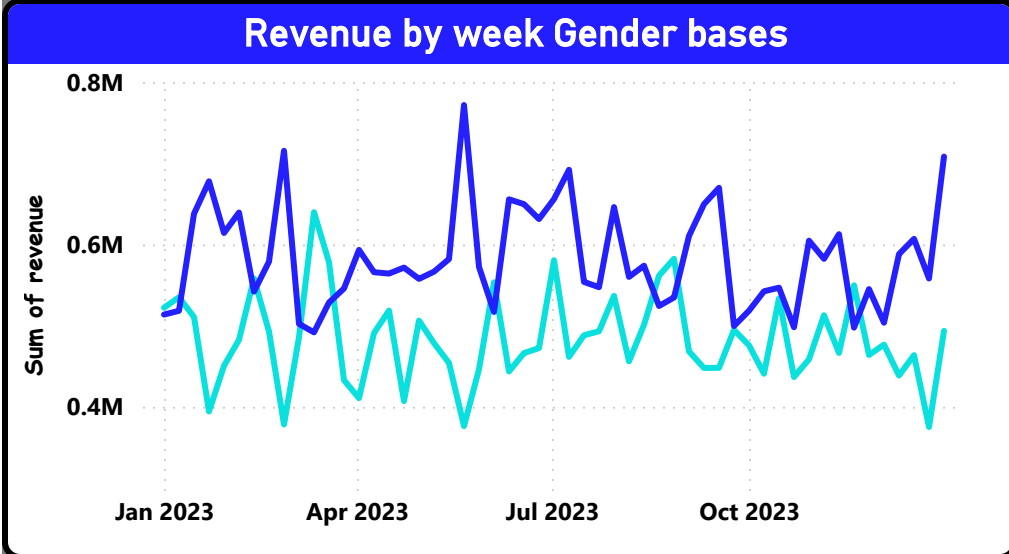
Income
588M

Cus_ss
3.19

Week_Start_Date
All

Q4 Q3 Q2 Q1

F M



Customer_Job	Sum of revenue	Sum of Interest_Earned	Sum of Income
Blue-collar	7040606	967751	73516911
Businessman	17697472	2584604	190350431
Govt	8335534	1182231	90834727
Retirees	4617448	641692	49619308
Selfemployeed	8542826	1141510	77659931
White-collar	10283124	1464691	105618475
Total	56517011	7982480	587599783

