
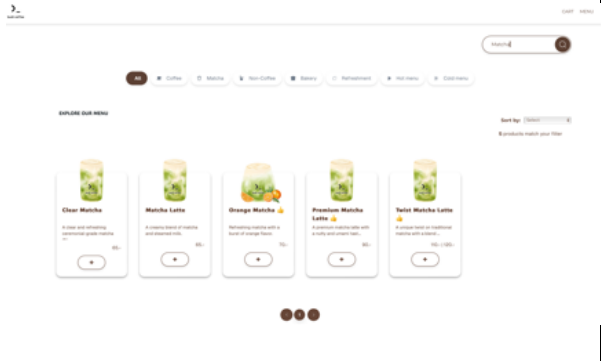

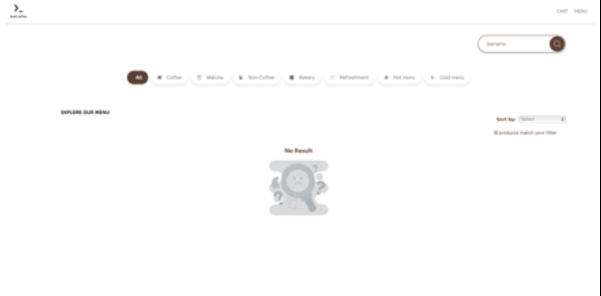
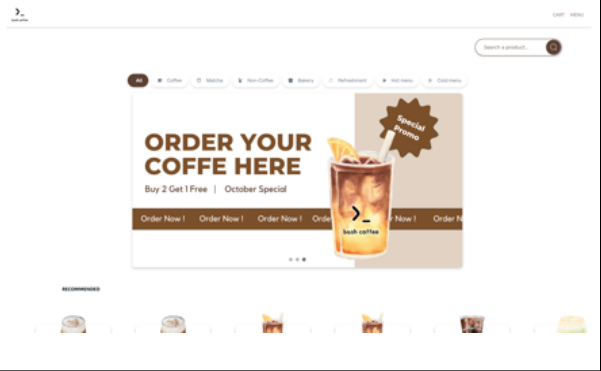
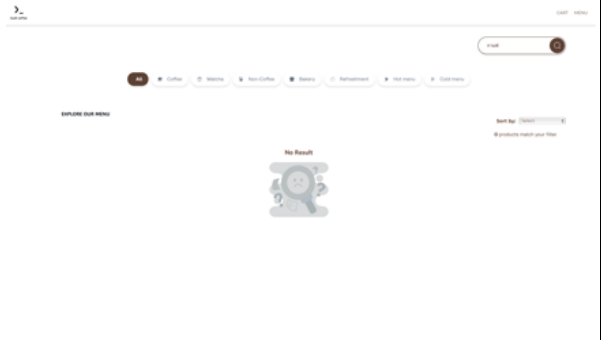


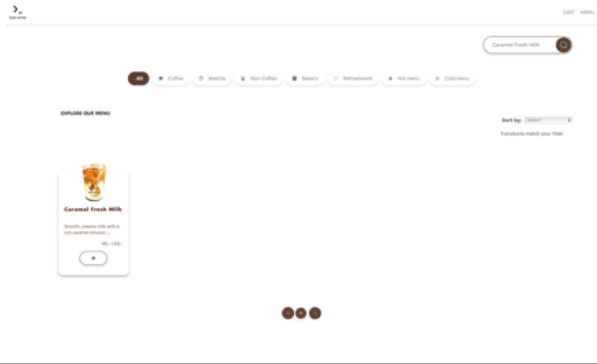


ChickyShiningSparklingStar_CuteCute🌟🌟🥰❤️	Project Name:	Bash Coffee	Test Designed by:	ChickyShiningSparklingStar_CuteCute Team
	Module Name:	Test the bash coffee website to order coffee.	Test Designed date:	15/11/2024
	Release Version:	20/11/2024	Test Executed by:	ChickyShiningSparklingStar_CuteCute Team
			Test Execution date:	17/11/2024

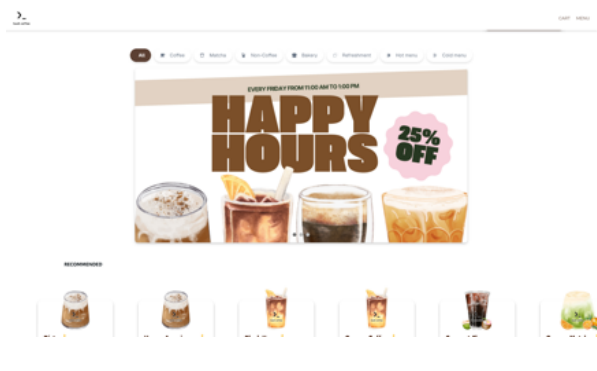
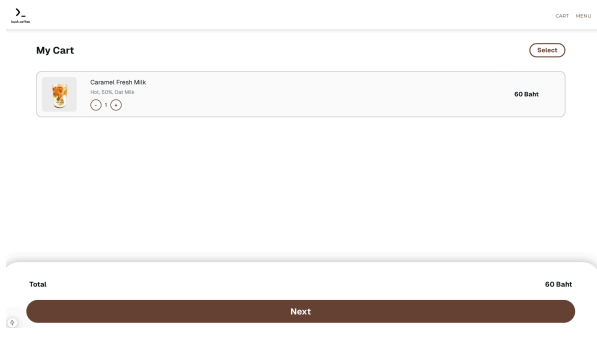

Pre-condition	Connect Mahidol wifi
Dependencies:	-
Test Priority	Medium

Test Case#	Test Title	Test Summary	Test Steps	Test Data	Expected Result	Post-condition	Actual Result	Status
1	Test search menu1	When typing keyword to search of the menu, the menu will show	1.Navigate to Bash-coffee web	-	It should show home page			

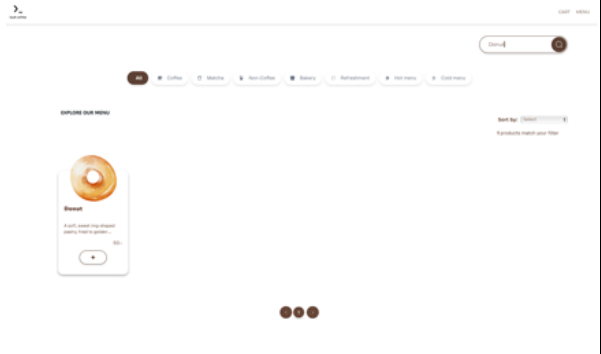


			2.Enter data in search box	"Matcha"	It should show list menu of Macha	It complete to search the menu		PASS
2	Test search menu2	When typing a keyword that is not haven't in the menu, when searching the menu, don't show	1.Navigate to Bash-coffee web	-	It should show home page			
			2.Enter data in search box	"banana"	It should show message "No result"	It complete to search the menu		

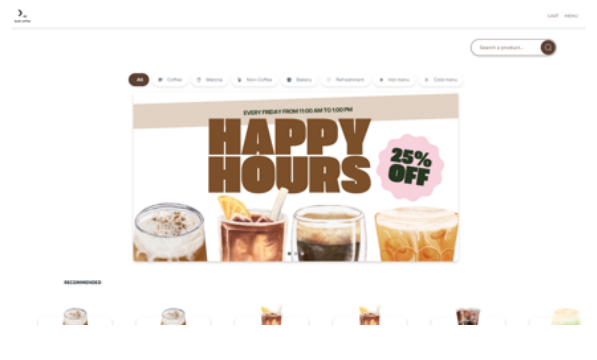
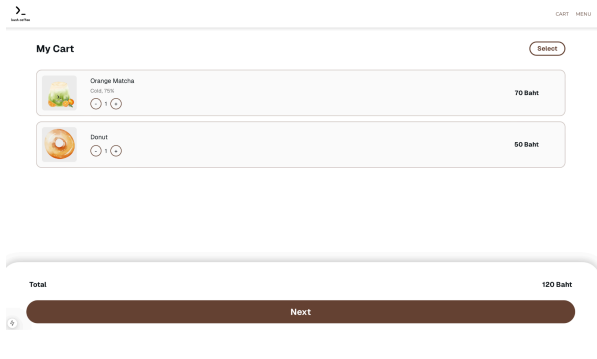

3	Test search menu3	When typing keyword to search of the menu, the menu will show	1.Navigate to Bash-coffee web	-	It should show home page			
			2.Enter data in search box	"กาแฟ"	It should show message "No result"	It complete to search the menu		PASS
4	Test add cart1	Select the menu that you want to order to cart	1.Navigate to Bash-coffee web	-	It should show home page			

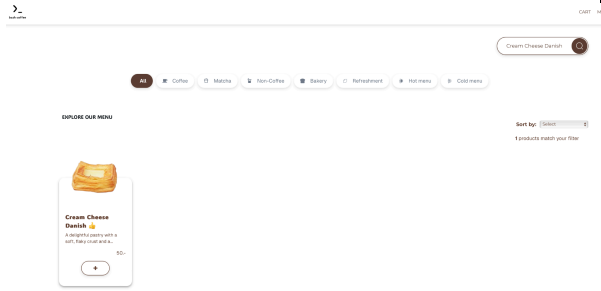
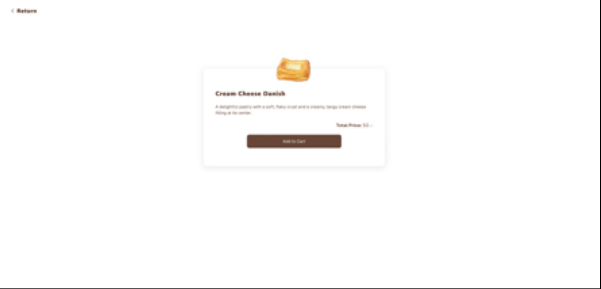
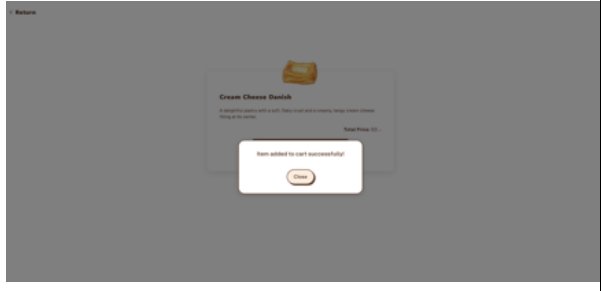

			2.Enter data in search box	"Caramel Fresh Milk"	It should show "Caramel Fresh Milk" menu			
			3.Select the menu from the menu that showing by click "+" button	"Caramel Fresh Milk"	It can click and navigate to describe page			
			4.Select type, add-on, and choice of Sweetness	"Type: hot, Add-on: Oat Milk, choice of Sweetness: 50%"	It should show the selected detail and total price			
			5.Click "Add to cart" button	-	It should show the message"Items added to cart successfully!"			

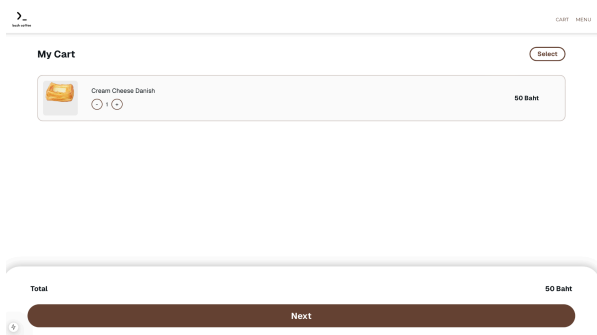
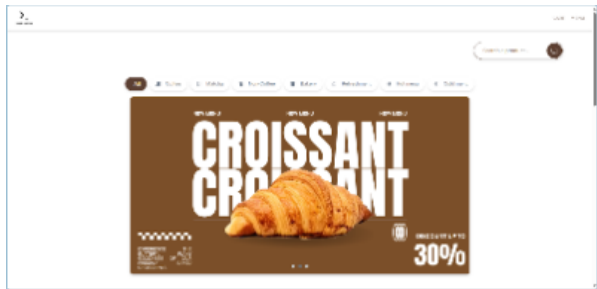
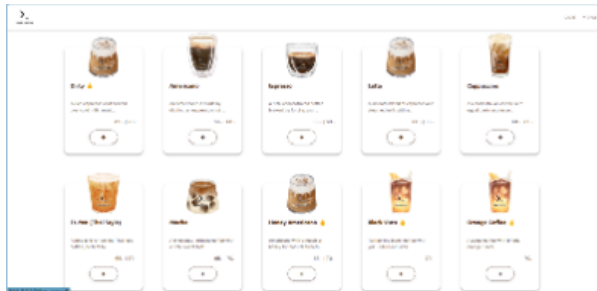
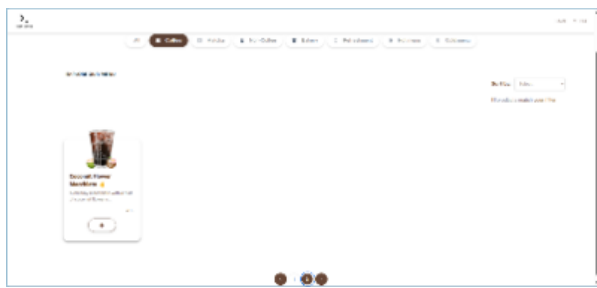
			6.Click "close" button	-	It can click and navigate in the home page			
			7.Click "cart" button	-	It can click and show the menu that added	It complete to add cart		PASS
5	Test add cart2	Select the menu that you want to order to cart	1.Navigate to Bash-coffee web	-	It should show home page			

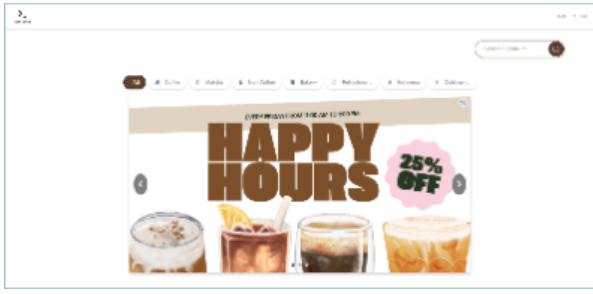
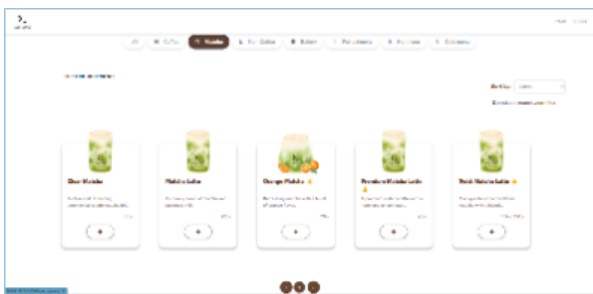
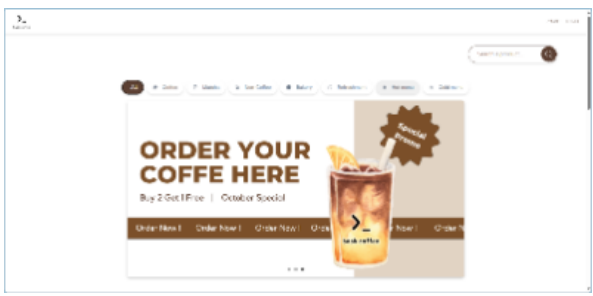
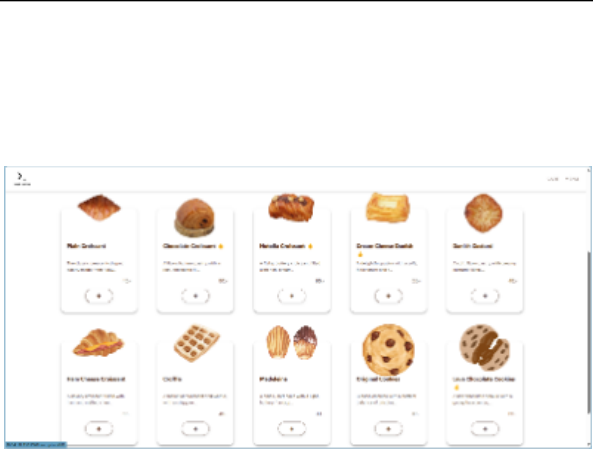
			2.Enter data in search box	"Orange Matcha"	It should show "Orange Matcha" menu			
			3.Select the menu from the menu that showing by click "+" button	"Orange Matcha"	It can click and navigate to describe page			
			4.Select type and choice of Sweetness	"Type: cold, choice of Sweetness: 75%"	It should show the selected detail and total price			
			5.Click "Add to cart" button	-	It should show the message "Item added to cart successfully!"			

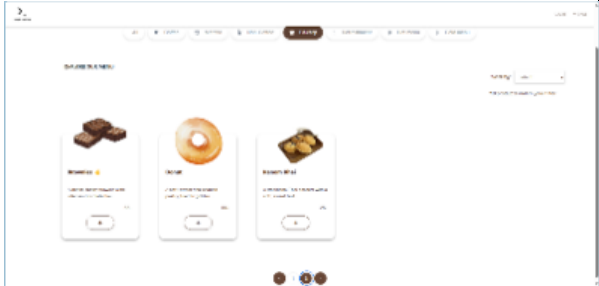
			6.Click "close" button	-	It can click and navigate in the home page			
			7.Enter data in search box	"Donut"	It should show "Donut" menu			
			8.Select the menu from the menu that showing by click "+" button	"Donut"	It can click and navigate to describe page			
			9.Click "Add to cart" button	-	It should show the message "Item added to cart successfully!"			

			10.Click "close" button	-	It should navigate in the home page	It complete to add cart		
			11.Click "cart" button	-	It can click and show the menu that added	It complete to add cart		PASS
6	Test add cart3	Select the menu that you want to order to cart	1.Navigate to Bash-coffee web	-	It should show home page			

			2.Enter data in search box	"Cream Cheese Danish"	It should show "Cheese" menu			
			3.Select the menu from the menu that showing by click "+" button	"Cream Cheese Danish"	It can click and navigate to describe page			
			4.Click "Add to cart" button	-	It should show the message"Item added to cart successfully!"			
			5.Click "close" button	-	It can click and navigate in the home page	It complete to add cart		

1	Test select coffee filter	Test coffee filter selection of bash-website	6.Click “cart” button	-	It can click and show the menu that added	It complete to add cart		PASS
			1. navigate bash-website	-	It should show bash main menu	-		
			2. click filter coffee	"coffee"	It should show dirty, americano, espresso, latte, cappuccino, es-yen, mocha, honey americano,black, yuzu, orange coffee menu on the first page	-		
			3. neviage to second selection page	"2"	It should show Coconut Flower Macchiato	Complete filter selection test		PASS

2	Test select matcha filter	Test matcha filter selection of bash-website	1. navigate bash-website	-	It should show bash main menu	-		
			2. click filter matcha	"matcha"	It should show clear matcha, Matcha latte, Orange matcha, Premium Matcha Latte, Twist matcha menu	Complete filter selection test		PASS
3	Test select bakery filter	Test bakery filter selection of bash-website	1. navigate bash-website	-	It should show bash main menu	-		
			2. click filter bakery	"bakery"	It should show plain croissant, chocolate croissant, nutella croissant, cream cheese danish, danish custard, ham cheese croissant, croffle, madeleine, original cookies, lava	-		

					chocolate cookies menu on the first page			
			3. neviage to second selection page	"2"	It should show Brownies, donut, kanom khai	Complete filter selection test		PASS