

Invoice Overview

Select date range

InvoiceNo

CustomerID

Country

UnitPrice

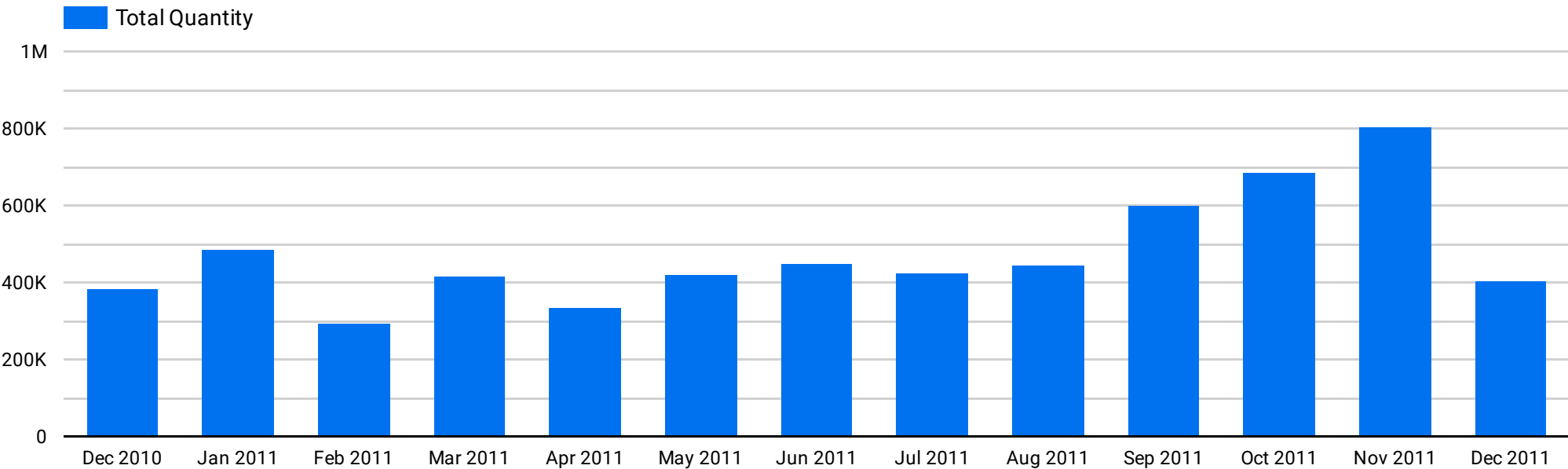
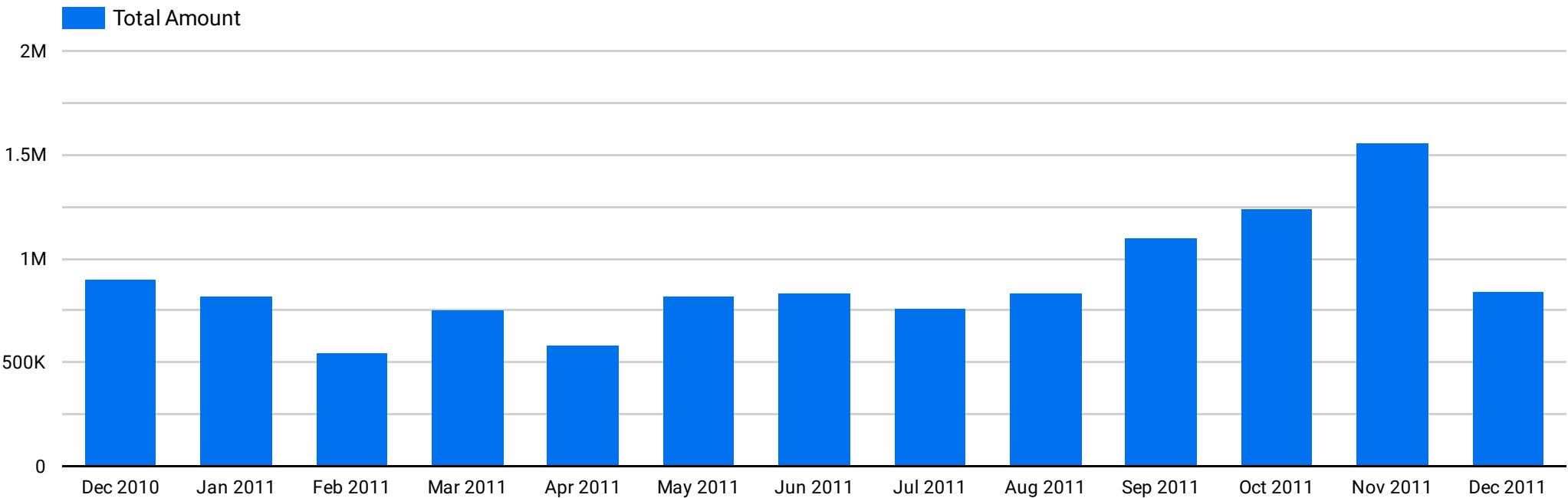
Quantity

UnitAmount

	InvoiceNo	InvoiceDate	CustomerID	Country	UnitPrice	Quantity	UnitAmount ...
1.	C581484	Dec 9, 2011	16446	United Kingdom	2.08	80,995	168,469.6
2.	581483	Dec 9, 2011	16446	United Kingdom	2.08	80,995	168,469.6
3.	C541433	Jan 18, 2011	12346	United Kingdom	1.04	74,215	77,183.6
4.	541431	Jan 18, 2011	12346	United Kingdom	1.04	74,215	77,183.6
5.	556444	Jun 10, 2011	15098	United Kingdom	649.5	60	38,970
6.	C556445	Jun 10, 2011	15098	United Kingdom	38970	1	38,970
7.	572209	Oct 21, 2011	18102	United Kingdom	10.95	1,800	19,710
8.	C580605	Dec 5, 2011	n	United Kingdom	17836.46	1	17,836.46
9.	C540117	Jan 5, 2011	n	United Kingdom	16888.02	1	16,888.02
10.	574941	Nov 7, 2011	n	United Kingdom	4.95	3,341	16,537.95
11.	556255	Jun 9, 2011	18102	United Kingdom	4.58	3,600	16,488
12.	C540118	Jan 5, 2011	n	United Kingdom	16453.71	1	16,453.71
13.	576365	Nov 14, 2011	n	United Kingdom	4.95	2,772	13,721.4
14	537632	Dec 7, 2010	n	United Kingdom	13541.33	1	13,541.33

Total Invoice Amount and Total Product Quantity over Months

Select date range ▼

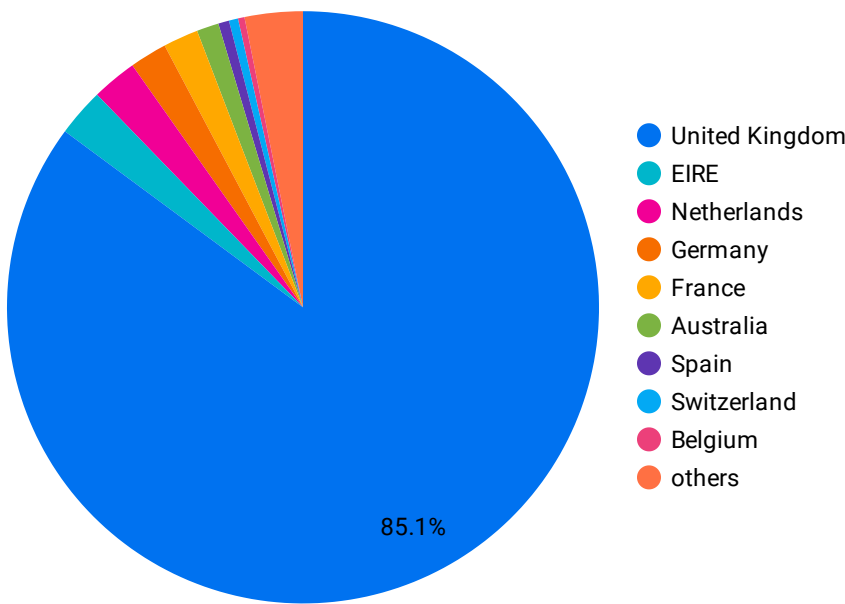


Total Amount and Total Quantity on Country Split

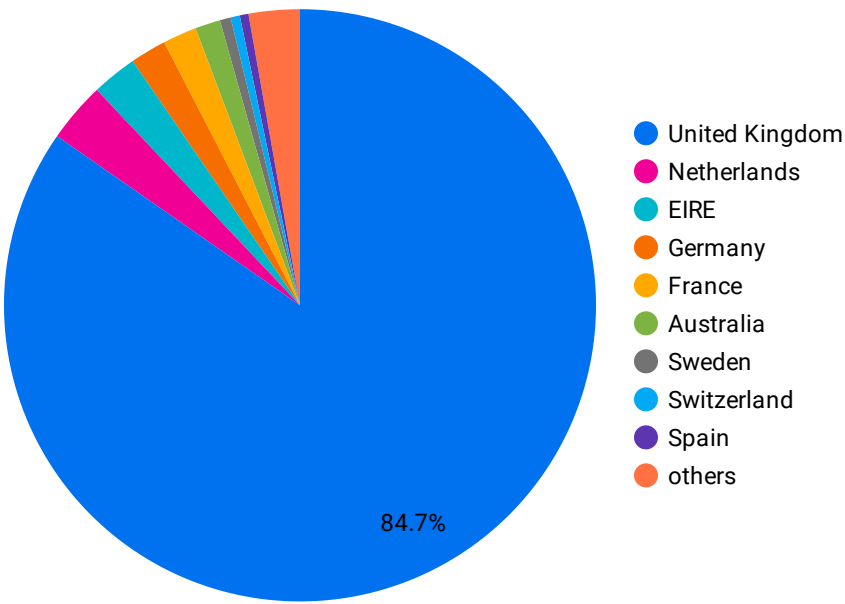
Select date range ▾

Country ▾

Total Amount



Total Quantity



Total Quantity on Product Split

Select date range ▼

InvoiceNo ▼

StockCode ▼

Description ▼

