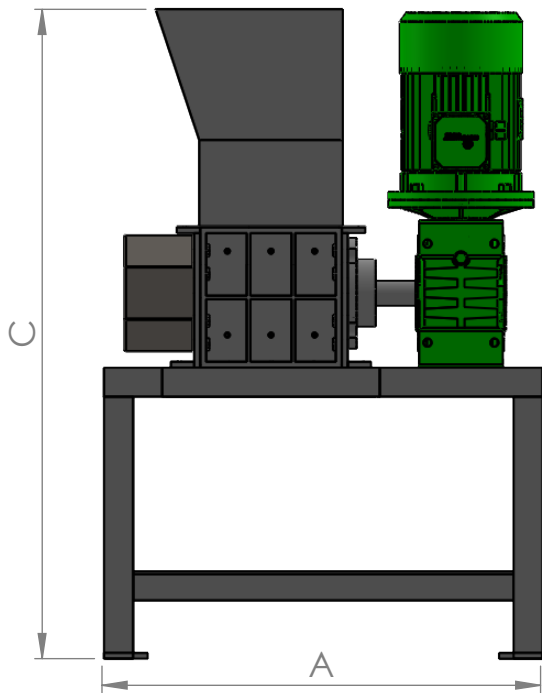
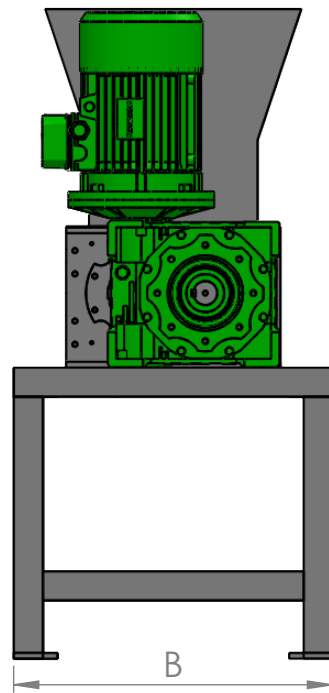


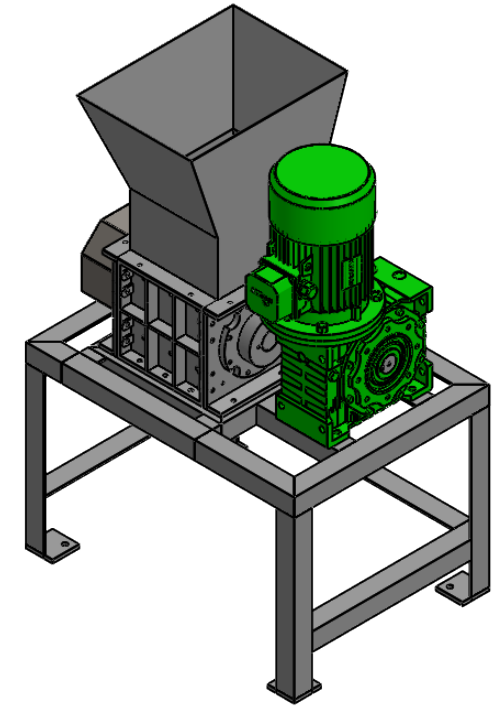
TOP VIEW



FRONT VIEW



R.H.S VIEW



ISOMETRIC VIEW

Model	A	B	C	D	E
MC212	760	560	1200	440	320
MC218	880	560	1200	440	440

DO NOT SCALE DRAWING

REVISION

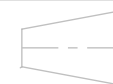
COMPANY NAME:-

infed Bio Upakaran LLP

DWRAWING NAME:-

MC150 Series

Sr:No	NAME	SIGN	DATE
DRAWN	DEEPAK SARKAR		18/06/24
CHK'D	RAJU PAREKH		18/06/24
APPV'D	RAJU PAREKH		18/06/24



WEIGHT:

DWG NO.

A4

SCALE:1:20

SHEET 1 OF 1