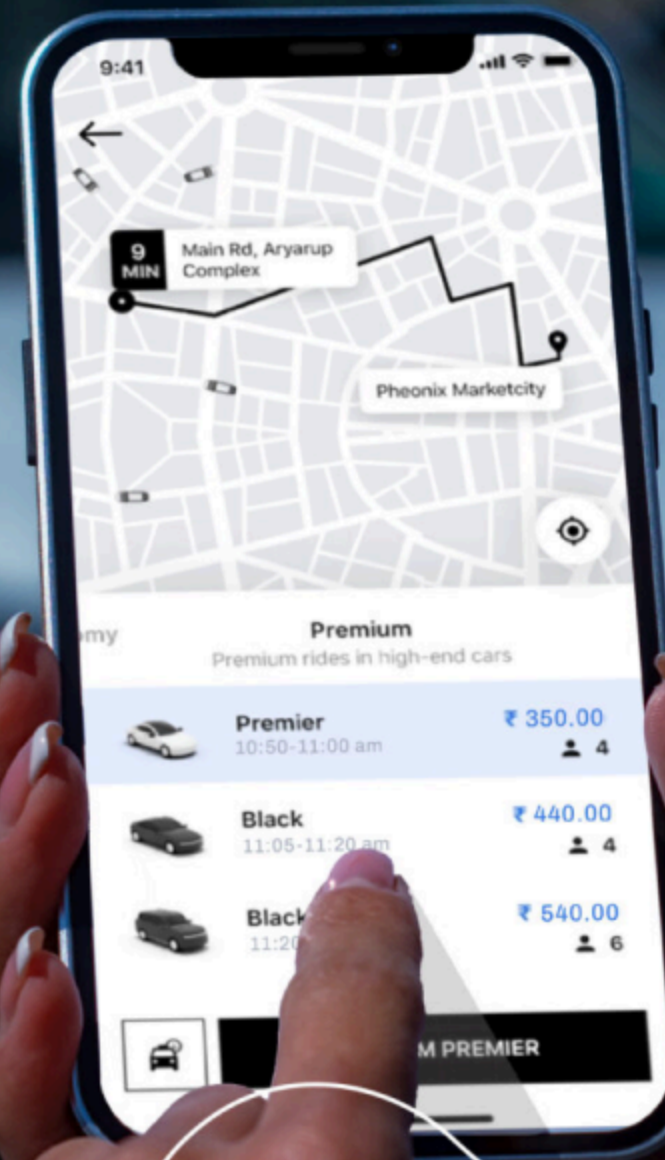


Uber

Dashboard ➔





Overall



Vehicle Type



Revenue



Cancellation



Ratings


DATE

Date

01-01-2024



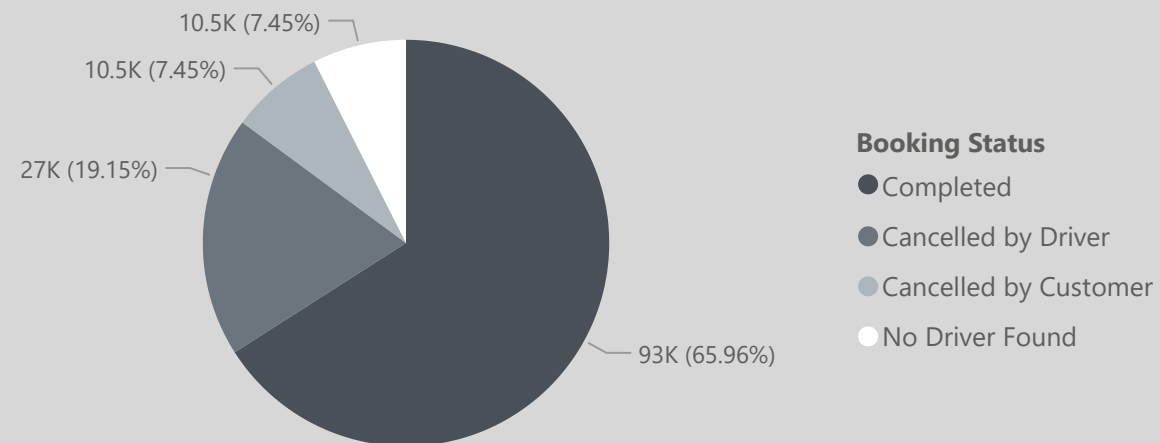
30-12-2024



Total Bookings

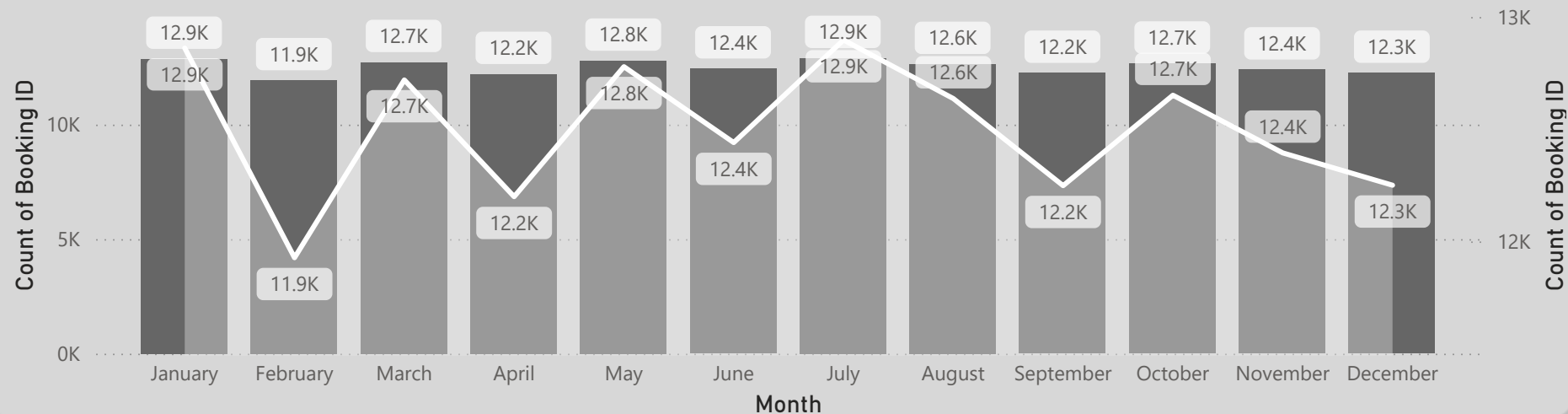
148.77K

Booking Status Breakdown




Ride Volume Over Time

Count of Booking ID






 Overall


 Vehicle Type







 Revenue

 Cancellation

 Ratings

01-01-2024 

30-12-2024 

Vehicle Type	Total Booking value	Success Booking value	Avg. Distance Travelled	Total Distance Travelled
 Go Mini	10.34M	9.41M	25.99	482K
 Go Sedan	9.37M	8.54M	25.98	433K
 UberXL	1.53M	1.41M	25.72	72K
 Premier Sedan	6.28M	5.73M	25.95	292K
 Auto	12.88M	11.73M	25.99	602K
 eBike/Bike	11.46M	10.44M	26.11	537K



Overall



Vehicle Type



Revenue

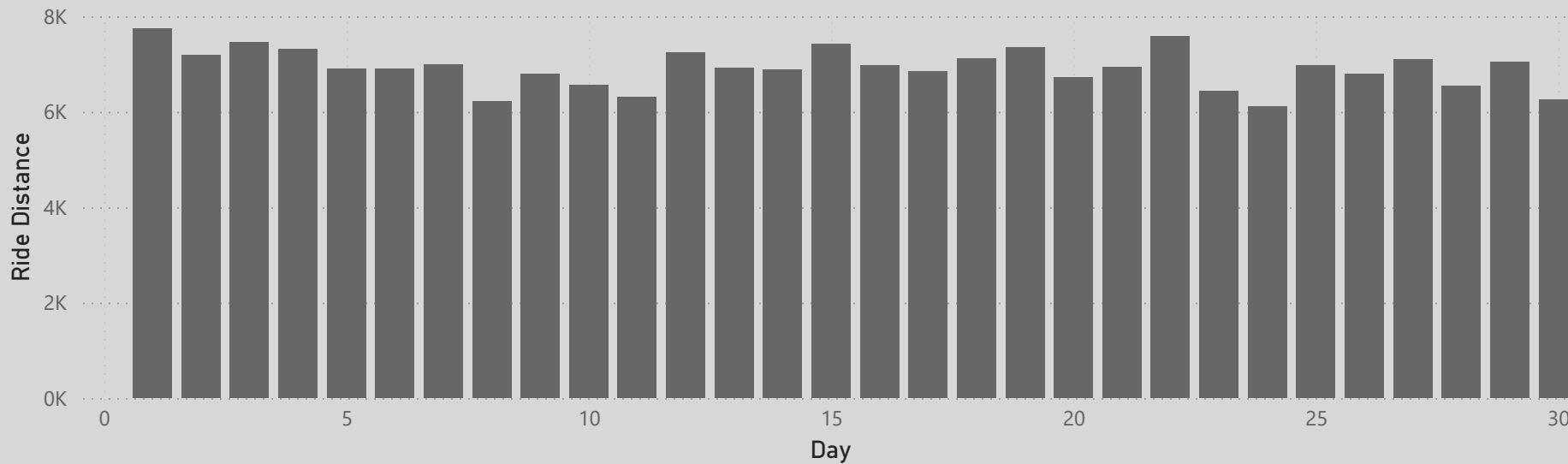


Cancellation

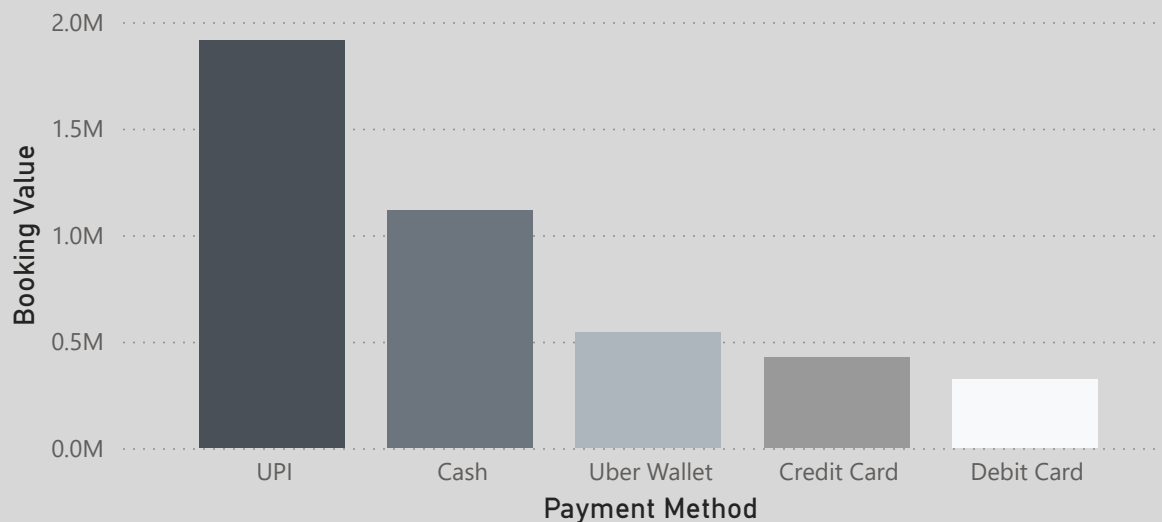


Ratings

Ride Distance Distribution



Revenue by Payment Method



Top 5 Customers

Customer ID	Sum of Booking Value
"CID2674107"	4093
"CID6182570"	3838
"CID7154344"	3893
"CID8107092"	4060
"CID9354540"	3942
Total	19826

DATE

01-01-2024



30-12-2024





Overall

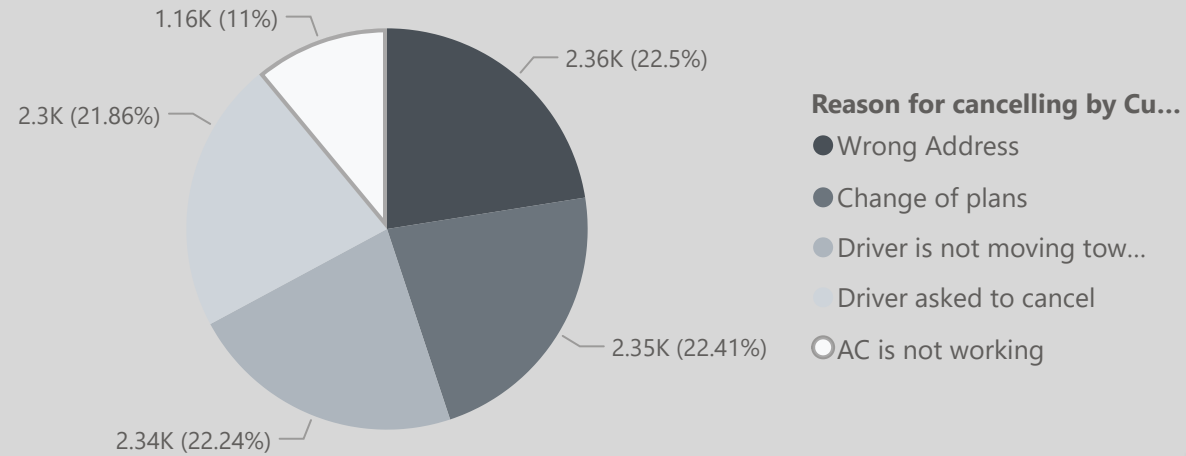
Vehicle Type

₹ Revenue

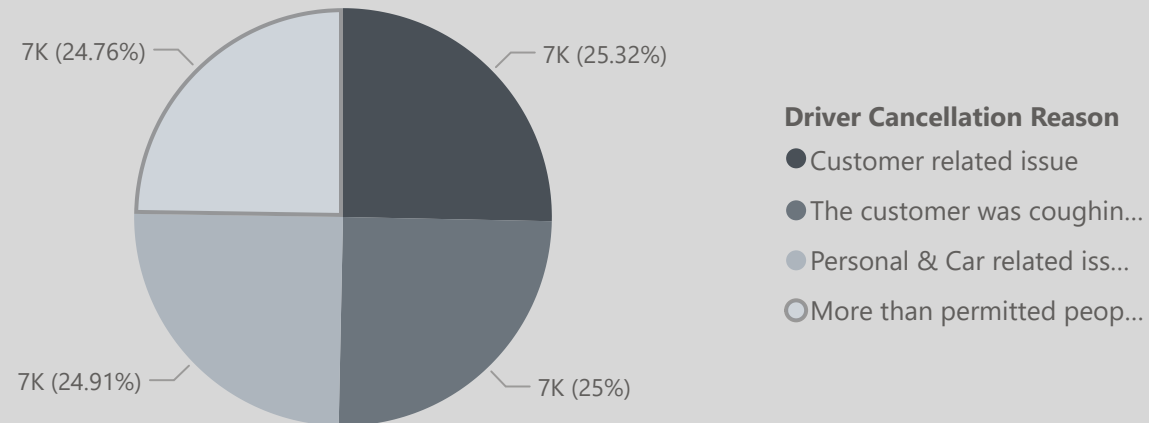
Cancellation

Ratings

Cancelled Rides by Customers



Cancelled Rides by Drivers



DATE

01-01-2024

30-12-2024

Total Bookings

148.77K

Success Bookings

92.55K

Cancelled Bookings

37.43K

Cancellation Rate

25%



Overall



Vehicle Type



Revenue




Cancellation










Ratings

Customer Ratings

 Go Mini	 Go Sedan	 UberXL	 Premier Sedan	 Auto	 Bike	 eBike
4.40	4.41	4.40	4.40	4.40	4.40	4.40

Driver Ratings

 Go Mini	 Go Sedan	 UberXL	 Premier Sedan	 Auto	 Bike	 eBike
4.23	4.23	4.24	4.23	4.23	4.23	4.23