

CREDIT REPORT

income_group



of Applicants

32.0K



Average Loan Amount

\$9.56K



Average Income

\$65.41K



Default Loan Rate(%)

22%

☒ loan_grade

✓ A

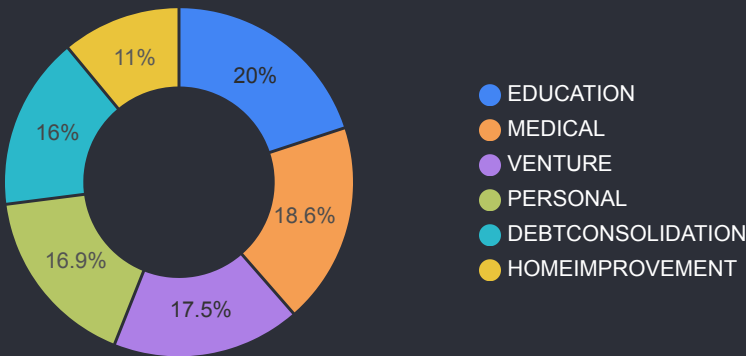
✓ B

✓ C

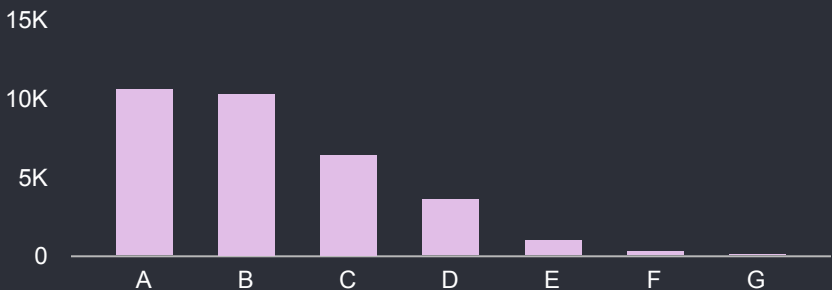
✓ D

✓ E

Loan Intent Breakdown



Loan Grade Distribution



☒ Home Ownership

✓ MORTGAGE

✓ OTHER

✓ OWN

✓ RENT

Loan Status	Home Ownership	Average Income
Non-Default	MORTGAGE	81,823.85
Non-Default	RENT	60,064.38
Default	RENT	43,370.83
Non-Default	OWN	59,454.99

Loan Intent	Loan Grade	Loan Amount
VENTURE	D	10,559.6
VENTURE	G	12,726.92
VENTURE	E	12,578.51
VENTURE	A	8,520.81
VENTURE	C	8,425.84

☒ Intent of Loan

✓ DEBTCONSOLIDATION

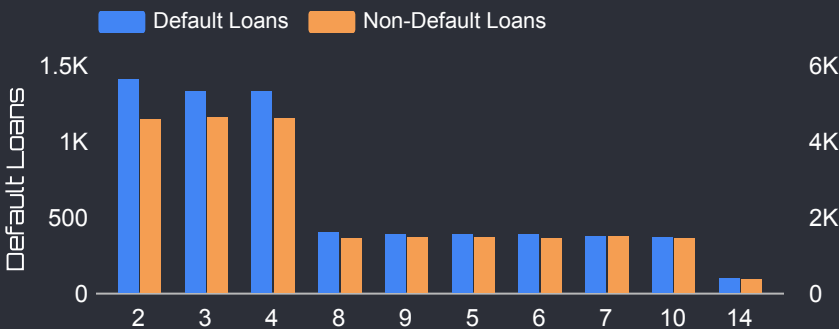
✓ EDUCATION

✓ HOMEIMPROVEMENT

✓ MEDICAL

✓ PERSONAL

Credit History vs Default/Non-Default Loans



Income vs Loan Amount

