

Sheet: /Digital/
File: Digital.kicad_sch

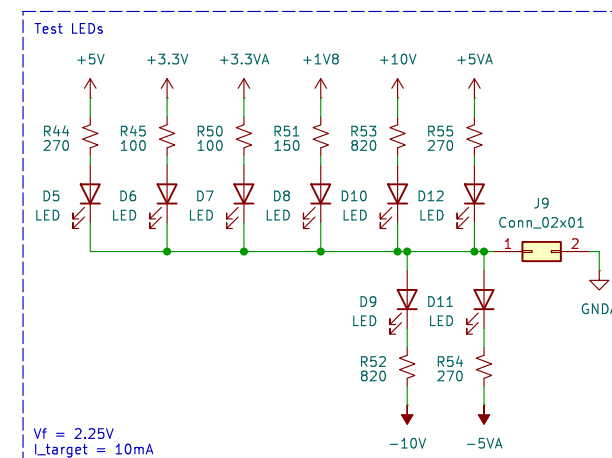
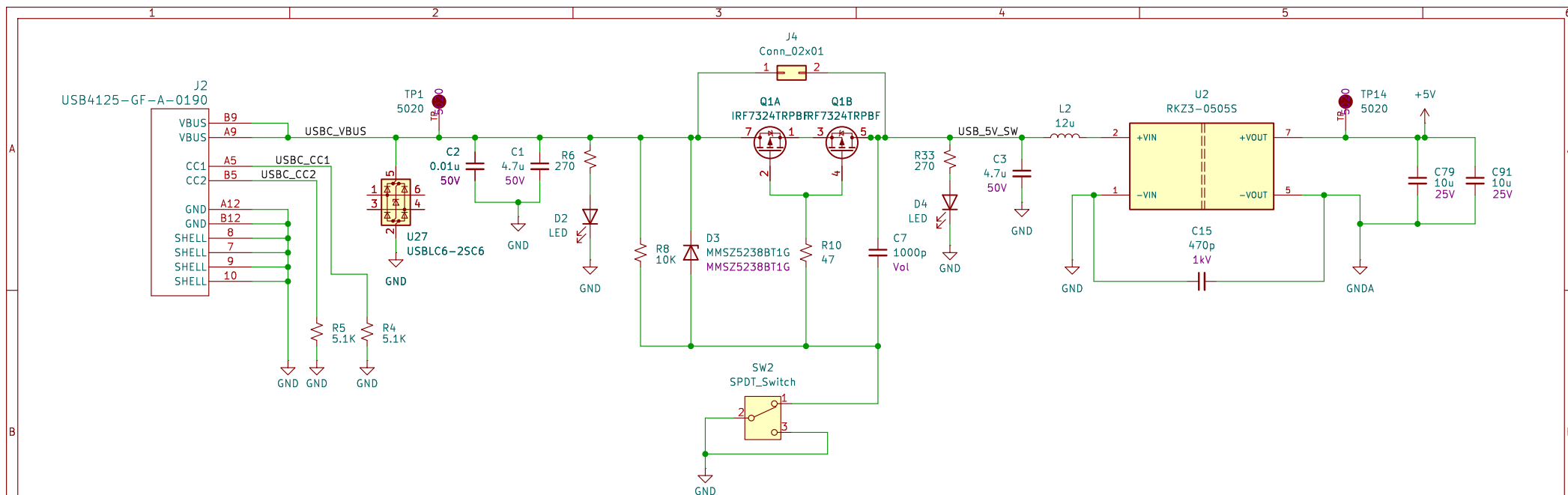
Title:

Size: A4
KiCad E.D.A. 9.0.6

Date:

Rev:

Id: 4/7



Mechanical Features

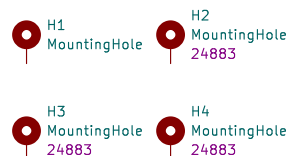


Diagram illustrating Right Angle Mounting for Rear Panel. Two examples are shown:

- MTG1 7695:** A yellow rectangular component with four pins. The pins are labeled 1, 2, 3, and 4 from top to bottom. The component is mounted vertically, with the pins extending horizontally to the left.
- MTG2 7695:** A yellow rectangular component with four pins. The pins are labeled 1, 2, 3, and 4 from top to bottom. The component is mounted vertically, with the pins extending horizontally to the left.

Both components are labeled "MTG1 7695" and "MTG2 7695" respectively.

Sheet: /USBC Input/
File: USB.kicad_sch

Title:

Size: A4	Date:
----------	-------

SIZE: A1	
KiCad E.D.A. 9.0.6	

Date:

Rev:	
------	--

Id: 6/7

