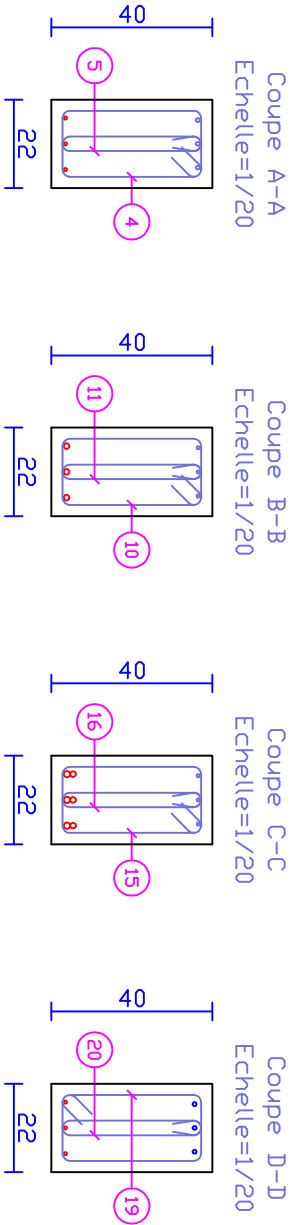
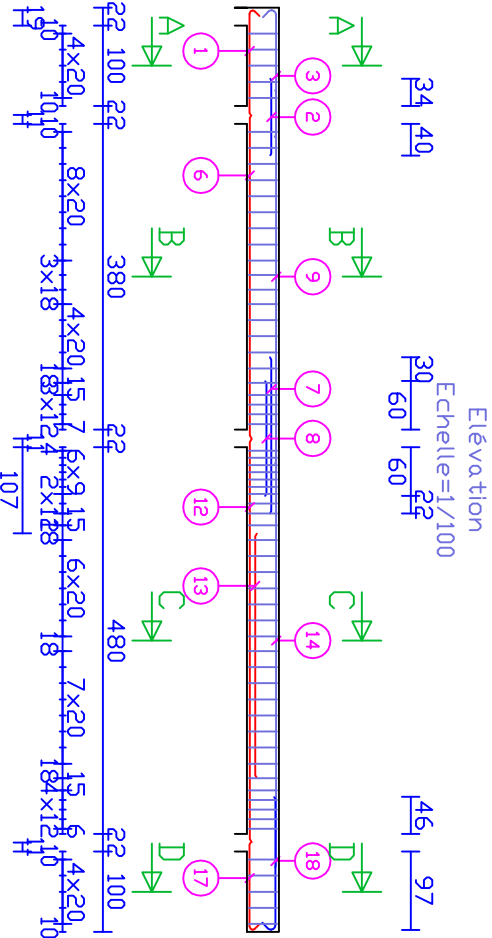













- Date 11/09/18 - 10 étages -



Barre	Lg	Forme	Barre	Lg	Forme
1 3HA8	143	 135° 130	19 5Dx6	116	 17
2 3HA8	96	96	20 5Dx6	89	 35
3 3HA10	175	 158 135°			
4 5Dx6	116	 17			
5 5Dx6	89	 35			
6 3HA14	402	402			
7 3HA12	194	194			
8 3HA10	143	143			
9 3HA8	464	464			
10 21Dx6	116	 17			
11 21Dx6	89	 35			
12 3HA16	502	502			
13 3HA14	304	304			
14 3HA8	564	564			
15 31Dx6	116	 17			
16 31Dx6	89	 35			
17 3HA8	121	 108 135°			
18 3HA10	182	 135° 165			
Barre	Lg/Poids	Barre	Lg/Poids		
HA8 HA10 HA12	41,6/16,4 15,0/9,3 5,8/5,2	HA14 HA16 Dx6	21,2/25,6 15,1/23,8 12,7,3/28,3		