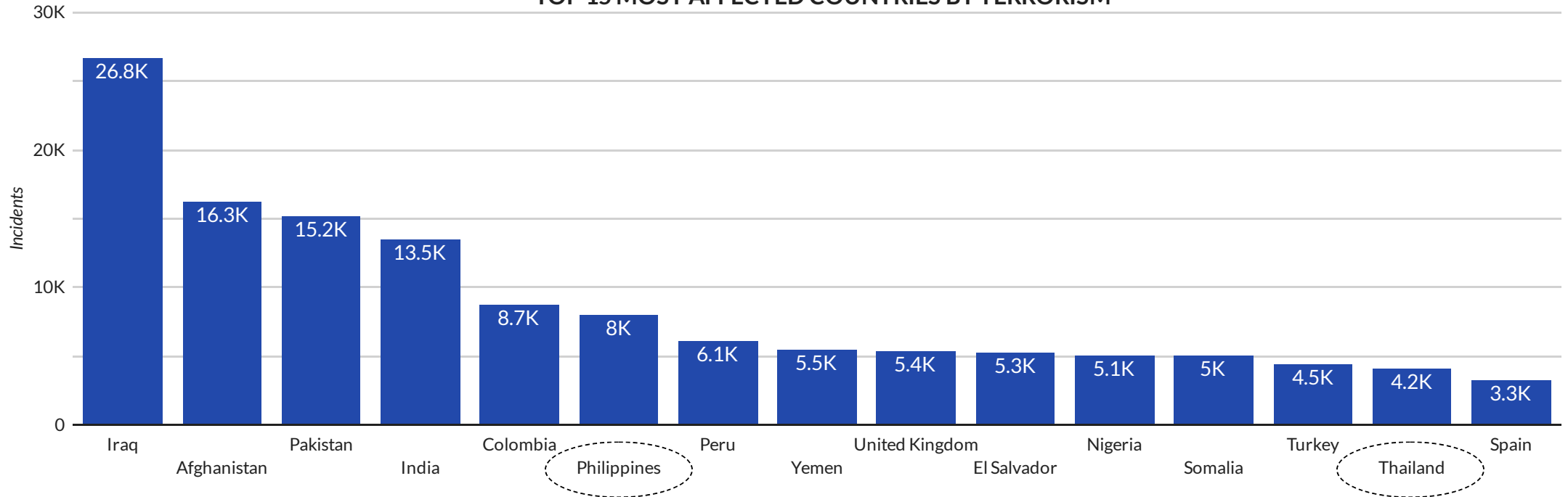


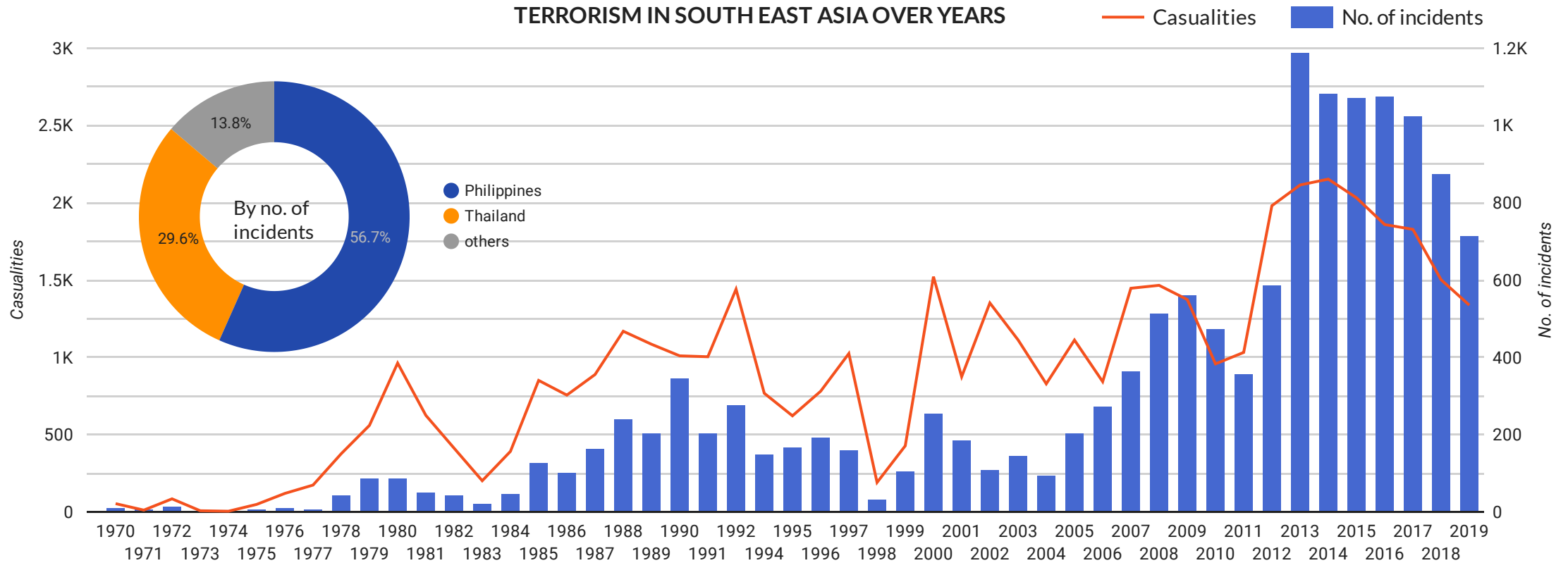


**WHAT IS THE MOST "PROFITABLE" TERRORIST GROUP  
IN SOUTH EAST ASIA?**

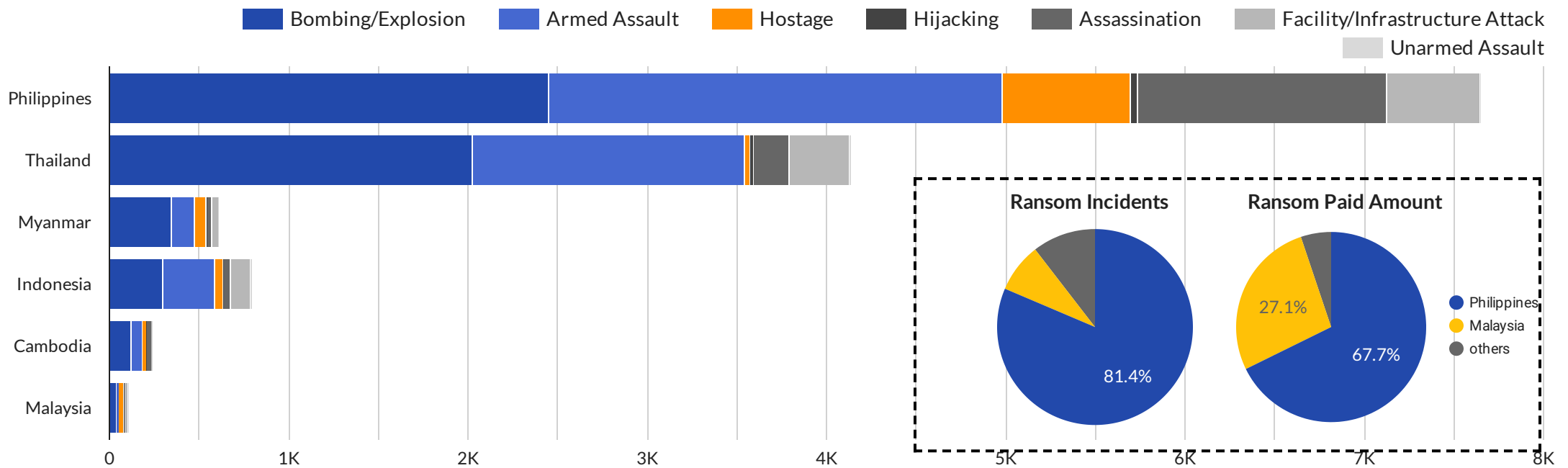
## TOP 15 MOST AFFECTED COUNTRIES BY TERRORISM



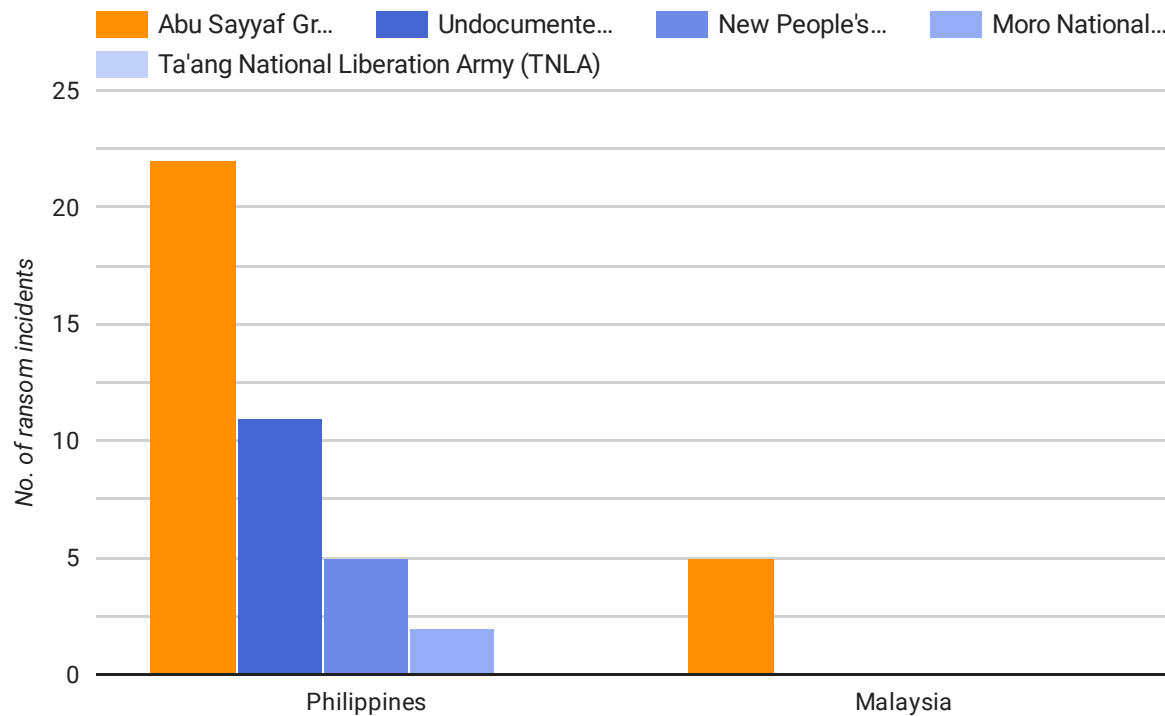
## TERRORISM IN SOUTH EAST ASIA OVER YEARS



## NUMBER OF INCIDENTS BY ATTACK TYPE IN SOUTH EAST ASIA



## SUCCESSFUL RANSOM BY GROUPS IN THE PHILIPPINES & MALAYSIA



Interestingly, **ABU SAYYAF** is the terrorist group that receives ransom from incidents in both the Philippines & Malaysia!

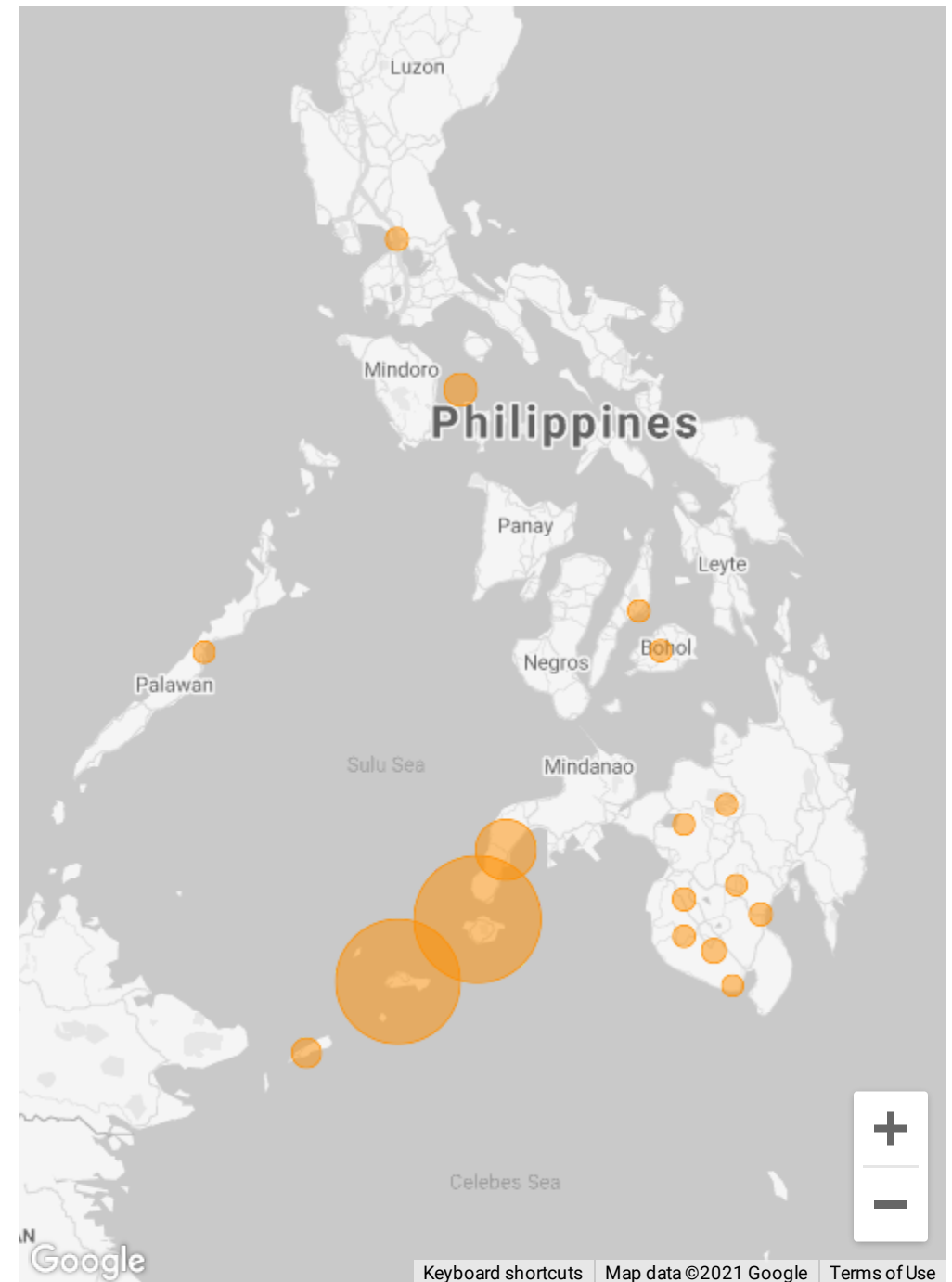




## ABU SAYYAF TERRORIST GROUP

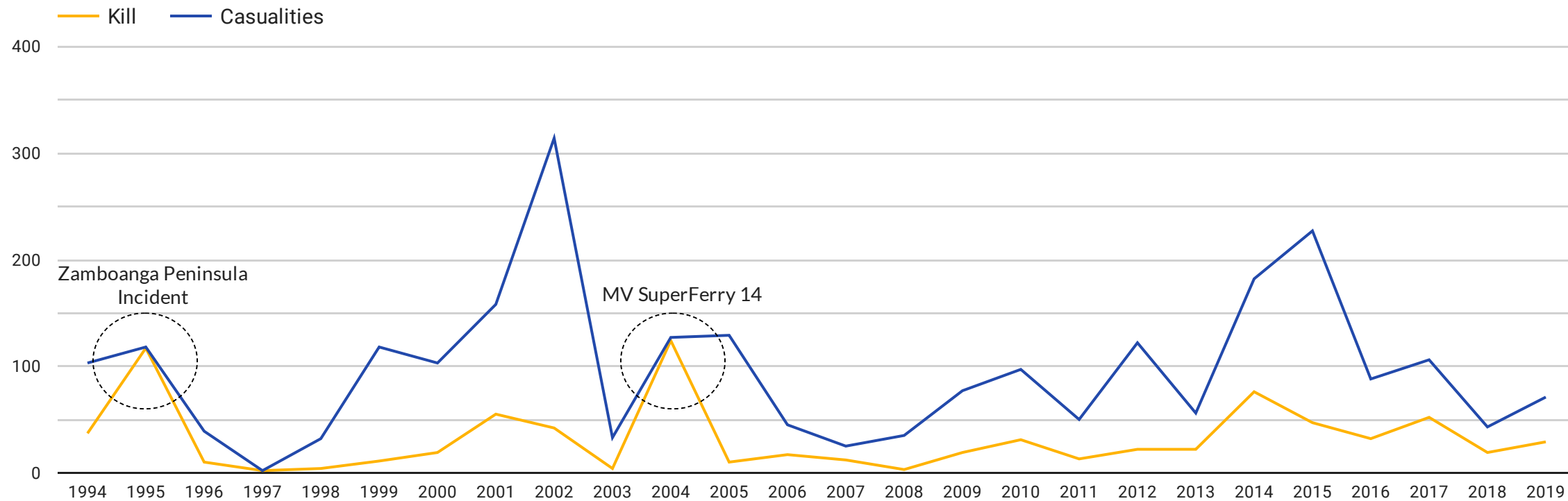


**Abu Sayyaf** is one of the smallest and most violent jihadist groups in the southern Philippines. Its name means "bearer of the sword" and it is notorious for kidnapping for ransom, and for attacks on civilians and the army.



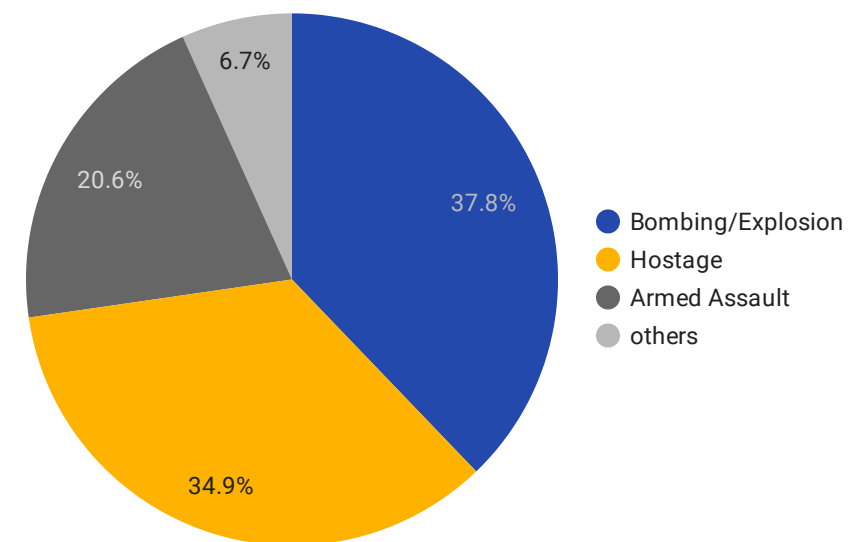
Incidents 1 • ● 214

## NUMBER OF CASUALTY CAUSED BY ABU SAYYAF OVER YEARS

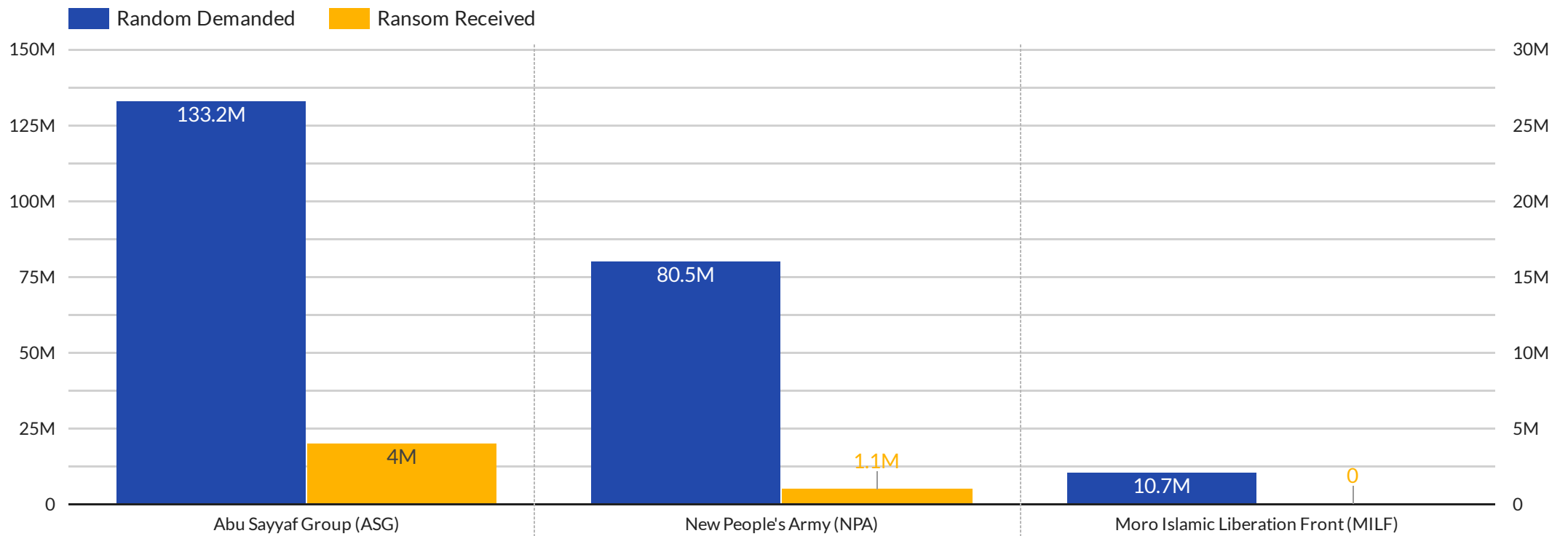


MV SuperFerry 14

## ABU SAYYAF'S FAVOURITE ATTACKING TYPES



## RANSOM FIGURES BY GROUPS IN SOUTH EAST ASIA



Number of incidents

**202**

Number of incidents

**304**

Number of incidents

**37**

Ransom paid per incident

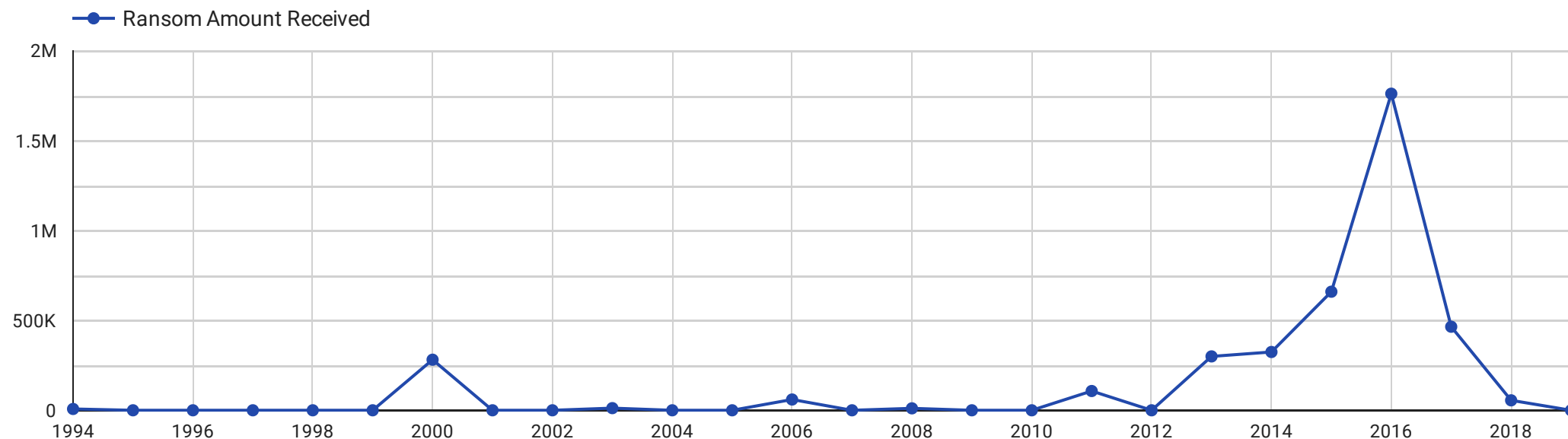
**USD 20,035**

Ransom paid per incident

**USD 3,502**



## RANSOM AMOUNT RECEIVED BY ABU SAYYAF OVER YEARS



## ABU SAYYAF'S HOSTAGE TARGET TYPE

	TargetType	Ransom Amount	Ransom Paid ▾	Rate	No. of victims	No. of released	Released Rate
1.	Business	3,696,004.14	1,243,246.58	33.64%	281	66	23.49%
2.	Maritime	15,883,925.88	602,775.3	3.79%	72	59	81.94%
3.	Government (General)	33,459,989.2	535,098.22	1.6%	43	29	67.44%
4.	Private Citizens & Property	23,526,144.16	282,334.79	1.2%	295	181	61.36%
5.	Journalists & Media	1,398,572	260,100	18.6%	28	23	82.14%
6.	Tourists	43,145,520	26,000	0.06%	51	30	58.82%
7.	Military	22,180.66	22,180.66	100%	7	3	42.86%
8.	Educational Institution	343,635.56	14,947.54	4.35%	19	16	84.21%
9.	NGO	0	0	0%	8	4	50%
10.	Police	3,144,674.45	0	0%	11	6	54.55%

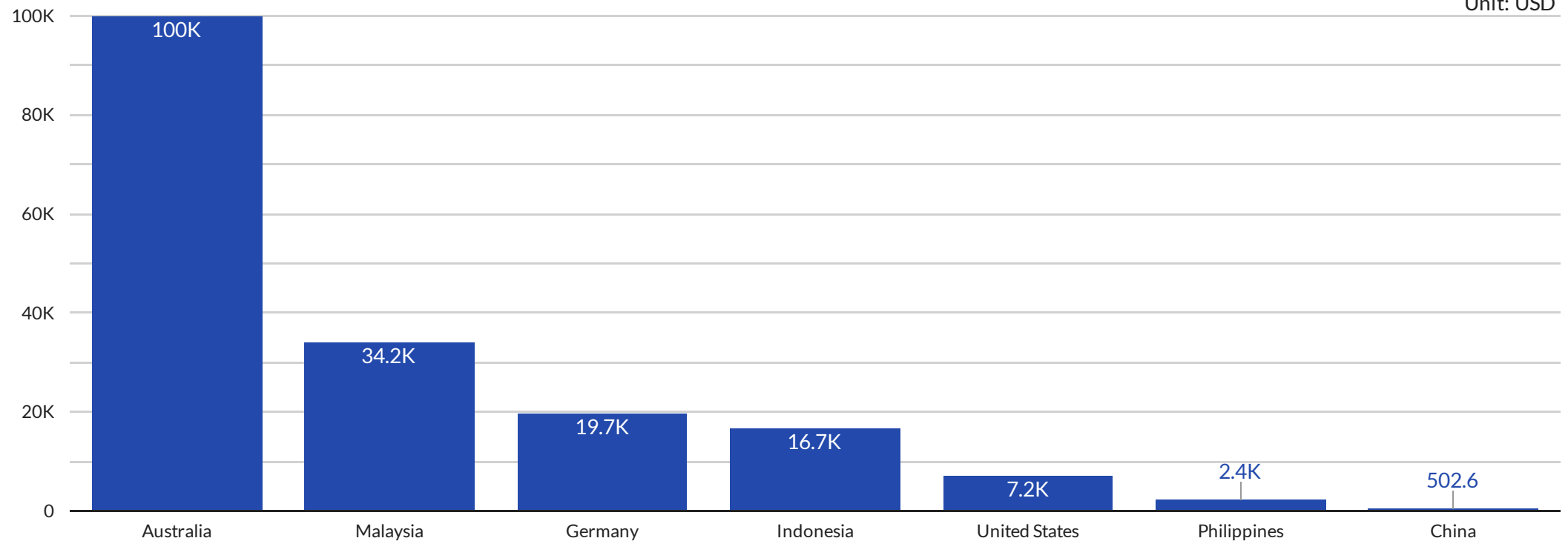
## ABU SAYYAF'S HOSTAGE TARGET NATIONALITY

	Target Nationality	Incidents ▾	Ransom Paid	Ransom Paid per Incident	No. of victims	No. of released
1.	Philippines	144	687,854.73	4,776.77	567	291
2.	Malaysia	14	1,229,652.4	87,832.31	44	36
3.	Indonesia	10	602,775.3	60,277.53	47	36
4.	China	8	6,030.66	753.83	13	12
5.	United States	4	65,000	16,250	9	9
6.	Germany	3	255,600	85,200	13	13
7.	Japan	3	0	0	6	5
8.	Belgium	1	0	0	2	2
9.	International	1	0	0	2	2
10.	Australia	1	100,000	100,000	1	1

1 - 10 / 19 < >

## COUNTRIES' RANSOM PAID PER CITIZEN

Unit: USD

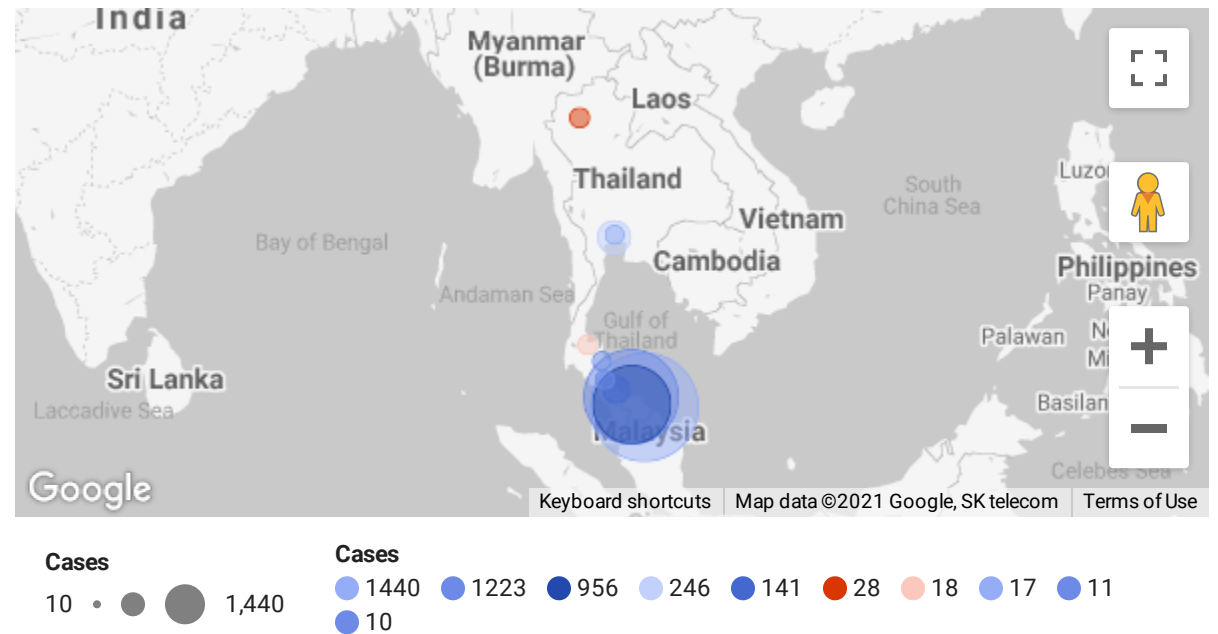




## TERRORISM IN THAILAND

	Provstate	Cases ▾
1.	Narathiwat	1,440
2.	Pattani	1,223
3.	Yala	956
4.	Bangkok	246
5.	Songkhla	141
6.	Chiang Mai	28
7.	Surat Thani	18
8.	Nonthaburi	17
9.	Phatthalung	11
10.	Nakhon Si Thammarat	10

1 - 10 / 10 < >



## TERRORISM IN VIETNAM

	Year ▲	Provstate	AttackType	Kill
1.	1972	Pleiku	Bombing/Explosion	81
2.	1992	Ho Chi Minh	Hijacking	0
3.	1994	Ho Chi Minh	Bombing/Explosion	0
4.	1995	Lam Dong	Bombing/Explosion	0
5.	1996	Hanoi	Unknown	0
6.	1997	Ho Chi Minh	Assassination	1
7.	1997	Unknown	Armed Assault	0
8.	2001	Dak Lak	Unarmed Assault	0
9.	2017	Ho Chi Minh City	Facility/Infrastructure Attack	0
10.	2017	Dong Nai	Facility/Infrastructure Attack	0

1 - 11 / 11 < >

# CONCLUSION

Terrorism in South East Asia occurs most in **The Philippines & Thailand**, especially in Southern area of both countries.



Source: <https://www.gov.uk/>

Most of terrorism groups in South East Asia focus on ideological, political or religious purposes. **Abu Sayyaf**, on another hand, focuses on **economical purpose** although is also fierceful.

In the region, **Vietnam** is relatively more peaceful than other countries. **BE PROUD!**

