

# Guide for Dappbay

## 1. How to list a new project on Dappbay?

Step 1: Open the Dappbay website: <https://dappbay.bnbchain.org/>

Step 2: Click on "Submit or Edit dApps" and fill in the relevant information of the project according to the guide, then click submit:

\*\* Projects need to ensure that smart contract has been verified/opensource before submission.

The screenshot shows the DappBay homepage with a dark theme. At the top, there's a navigation bar with 'dApps Ranking', 'Campaign', 'Red Alarm', and 'Discover'. A 'Connect Wallet' button and a 'Submit dApps' button (highlighted with a red box) are in the top right. The main heading is 'Explore BNB Chain Ecosystem' with a subtitle 'Discover top dApps built on BNB Smart Chain, opBNB & BNB Greenfield, the leading blockchain scaling solution.' Below this is a search bar. The 'Spotlight on Trending dApps' section features three columns: 'Top User Growth', 'Top Transaction Growth', and 'TOP TVL Growth'. Each column lists dApps with their icons, names, categories, and growth metrics.

| Rank | dApp Name     | Category          | Value   | Growth     |
|------|---------------|-------------------|---------|------------|
| 1    | NFPrompt      | Marketplaces      | 104.52K | ↑ 2987.42% |
| 2    | ChainGPT      | Tools and Utility | 1.63K   | ↑ 63.56%   |
| 3    | Poolz finance | DeFi              | 577     | ↑ 38.70%   |
| 4    | StarryNift    | Games             | 153.57K | ↑ 36.01%   |
| 5    | Wormhole      | Tools and Utility | 3.42K   | ↑ 27.23%   |

| Rank | dApp Name       | Category          | Value   | Growth     |
|------|-----------------|-------------------|---------|------------|
| 1    | NFPrompt        | Marketplaces      | 104.82K | ↑ 2094.21% |
| 2    | Metale Protocol | Other             | 4.5K    | ↑ 52.38%   |
| 3    | ChainGPT        | Tools and Utility | 3.17K   | ↑ 35.78%   |
| 4    | Dmail Network   | Social            | 49.34K  | ↑ 34.70%   |
| 5    | Wormhole        | Tools and Utility | 7.21K   | ↑ 31.43%   |

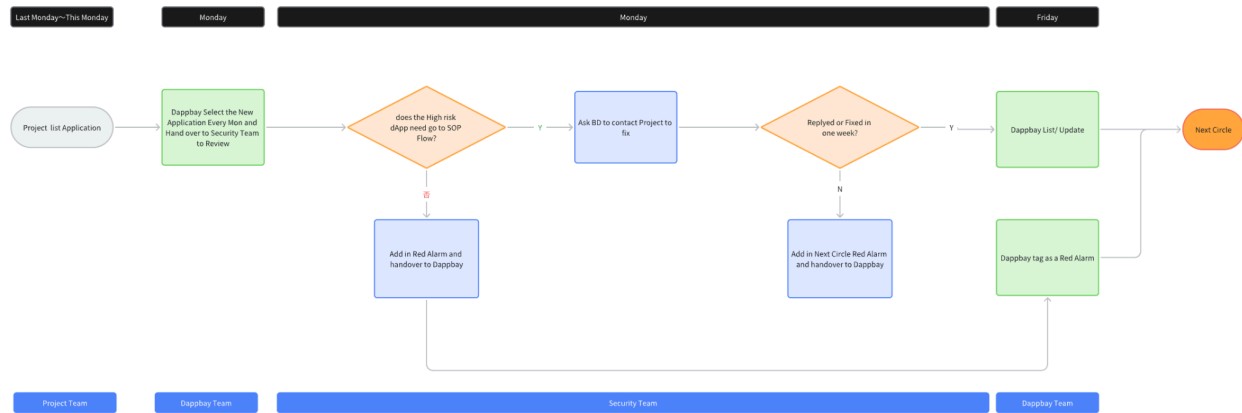
| Rank | dApp Name    | Category | Value   | Growth   |
|------|--------------|----------|---------|----------|
| 1    | Orbit Bridge | DeFi     | 3.64M   | ↑ 99.50% |
| 2    | Uniswap      | DeFi     | 18.74M  | ↑ 30.61% |
| 3    | DeFiEdge     | DeFi     | 631.73K | ↑ 22.58% |
| 4    | KiloEx       | DEX      | 482.44K | ↑ 18.79% |
| 5    | Allbridge    | DeFi     | 967.69K | ↑ 9.16%  |

This screenshot shows the 'Your dApp's Gateway to the Future' section. It features a yellow background with the text 'Your dApp's Gateway to the Future' and a subtitle 'Got a Cool dApp? Submit your project to DappBay to get more traffic and exposure!'. A 'Submit Now' button is highlighted with a red box. Above this section, there's a table showing dApps with their rankings, names, categories, and various metrics.

| Rank | dApp Name        | Category          | Value  | Growth  | Value   | Growth  |
|------|------------------|-------------------|--------|---------|---------|---------|
| 11   | Particle Network | Tools and Utility | 56.06K | -64.18% | 97.22K  | -54.66% |
| 12   | KiloEx           | DEX               | 37.35K | +5.10%  | 801.76K | +64.93% |

Below the table is an 'Explore all dApps' button. At the bottom, there's a footer with 'BNB CHAIN DappBay' logo, 'Tools' (Risk Scanner, Submit dApp), 'Terms' (Terms of use, Disclaimer), and 'Community' (Twitter, Discord, Medium).

Step 3: DappBay will review and update the content you submitted, the project will list about a week's time. the whole flow is here:

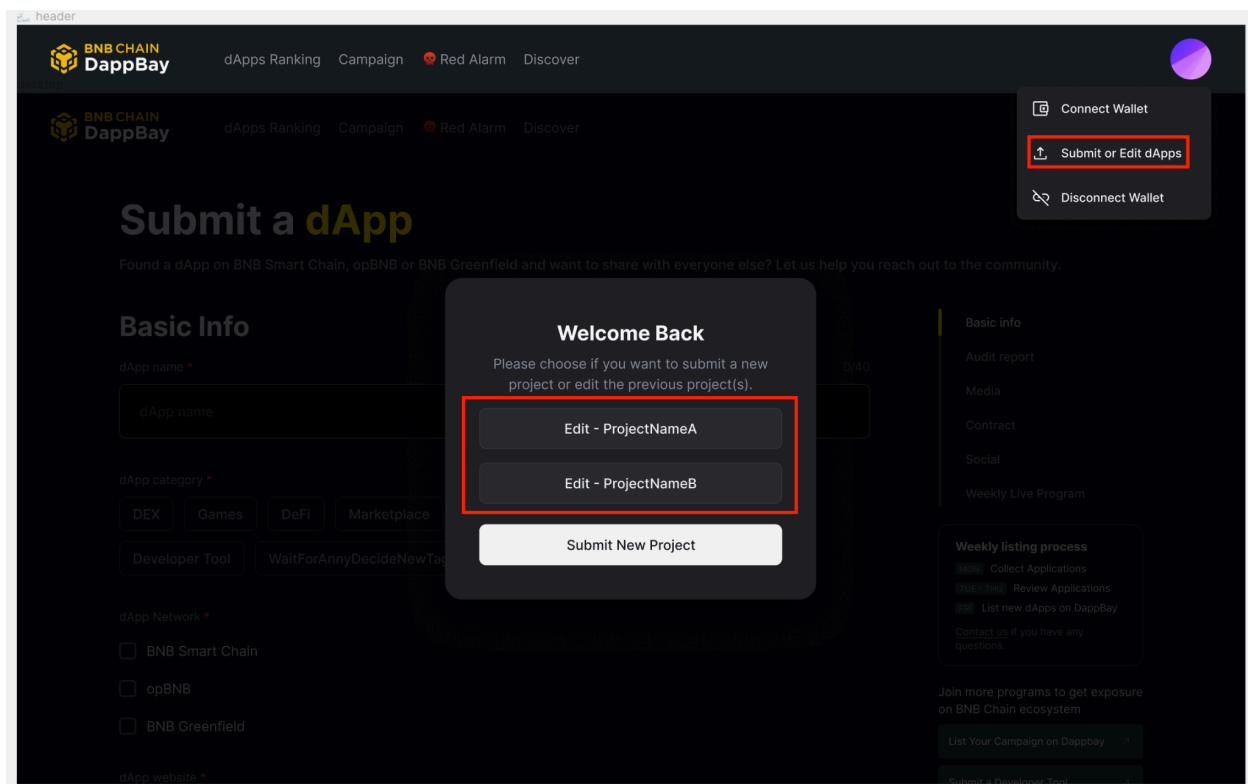


## 2.How edit a dApp info on DappBay

Step 1: Open the Dappbay website: <https://dappbay.bnbchain.org/>

Step 2: Click on "Submit or Edit dApps" and select the dApp you want to update, then A new page will open, showing the current project information.

Step3: Edit and click「submit」the change will submit and when DappBay team finish review, it will update (the review flow is as submit a new dapp)



### 3. How to update project data on Dappbay?

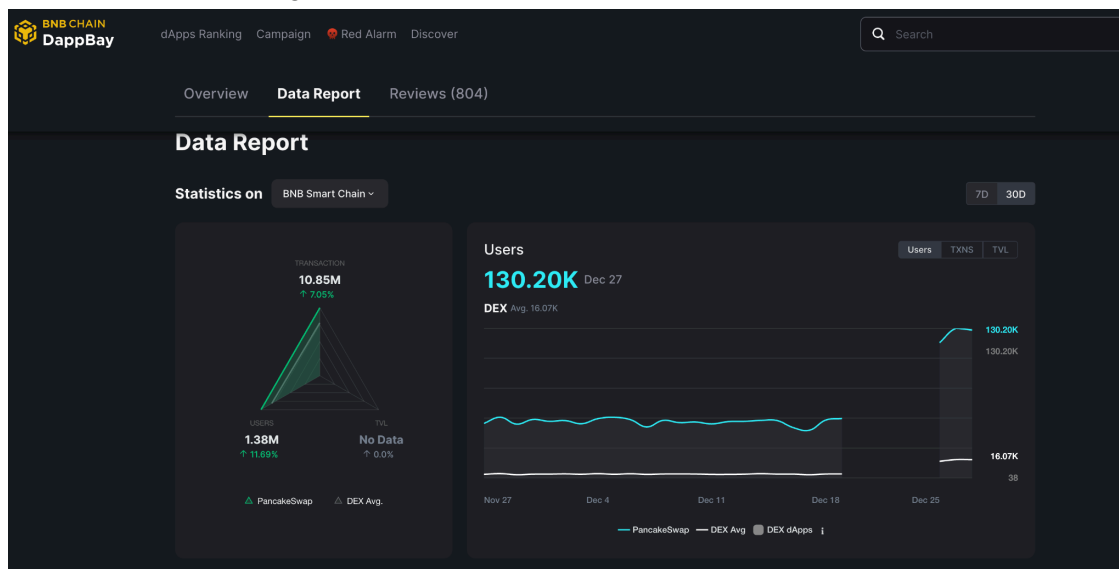
Step 1: First, make sure all contracts of the project are submitted to the DappBay team. You can submit through the project submission portal above, or share it with BNB BD team.

Step 2: Once we receive the contract you submitted, your project data will be displayed on Dappbay in about 1~2days.

- Ranking page

| # | dApp                               | Category          | Users   | 7D %     | TVL | 7D % | TXN     | 7D %     | Last 7D Users |
|---|------------------------------------|-------------------|---------|----------|-----|------|---------|----------|---------------|
| 1 | QnA3<br>BSC opBNB Greenfield       | Tools and Utility | 1.3M    | -21.99%  | -   | -    | 6.86M   | -10.55%  |               |
| 2 | PancakeSwap<br>BSC opBNB           | DEX               | 505.7K  | +5.47%   | -   | -    | 2.59M   | +1.89%   |               |
| 3 | TinyTap<br>BSC                     | Social            | 227.38K | +1.34%   | -   | -    | 384.97K | +10.22%  |               |
| 4 | StarryNift<br>BSC opBNB Greenfield | Games             | 207.59K | +17.31%  | -   | -    | 1.01M   | +20.71%  |               |
| 5 | MyShell<br>opBNB                   | Social            | 113.22K | +2.01%   | -   | -    | 672.61K | +24.09%  |               |
| 6 | NFPrompt<br>BSC opBNB Greenfield   | Marketplaces      | 112.26K | -64.61%  | -   | -    | 363.55K | -36.48%  |               |
| 7 | Hooked<br>BSC opBNB                | Other             | 100.25K | -2.25%   | -   | -    | 408.48K | -2.23%   |               |
| 8 | Galxe<br>BSC opBNB                 | Tools and Utility | 89.59K  | +260.83% | -   | -    | 186.58K | +280.95% |               |

- dApp detail page



## 4. How to list a Campaign on Dappbay?

Step 1: Please submit your campaign information in this form:

<https://docs.google.com/forms/d/e/1FAIpQLSe8ZILroguO9HrIOQczfPUwqrVncR5ZhpLxcnt4YktL7ZV01A/viewform>

Step 2: When we receive the campaign you submitted, we will review and update the campaign you submitted, the campaign will list about a week.

