



ROAD ACCIDENT ANALYSIS

Road Surface

All

Weather Conditions

All

Total CY Casualties

195.7K

-11.89%

Total CY Accidents

144.4K

-11.70%

CY Fatal Casualties

2.9K

-33.29%

CY Serious Casualties

27.0K

-16.18%

CY Serial Casualties

165.8K

-10.65%

Casualties by Vehicle Type



Agricultural

399



Bike

15610



Bus

6573



Car

155804



Other

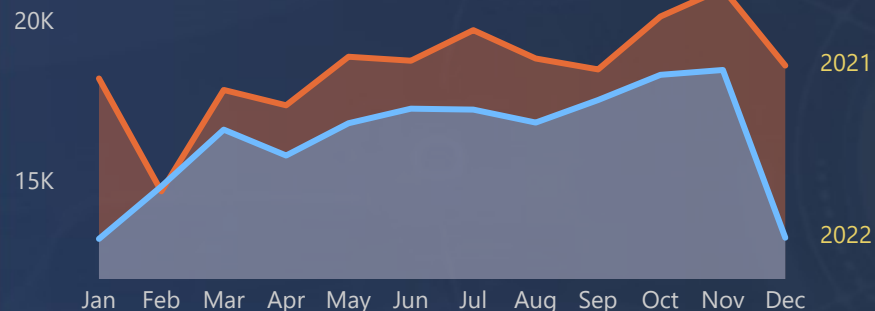
1446



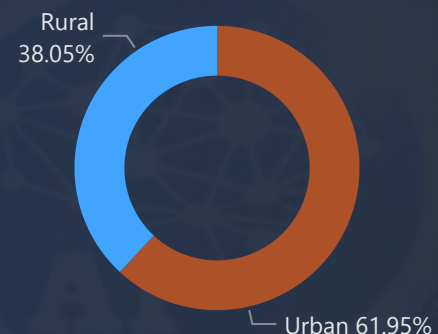
Van

15905

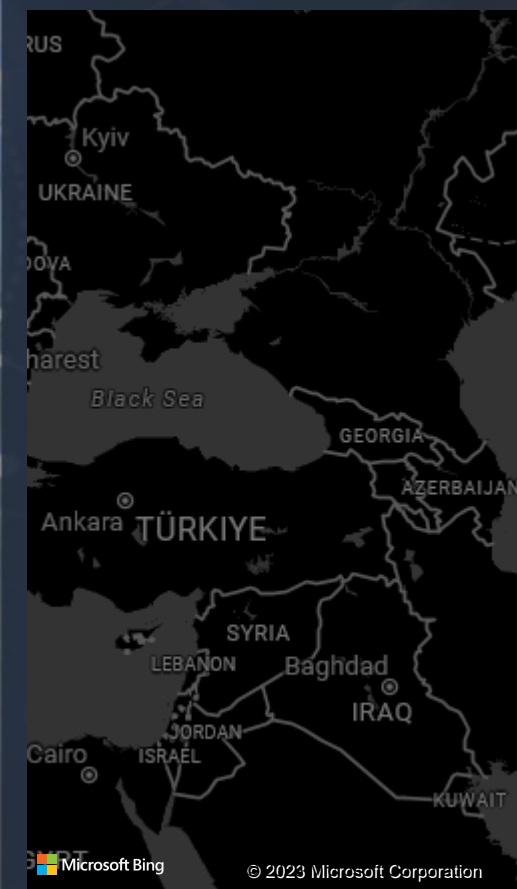
CY Casualties Vs PY Casualties Monthly Trend



Casualties by Urban/Rural



Casualties by Location



Casualties by Road_Type



Casualties by Light Cond

