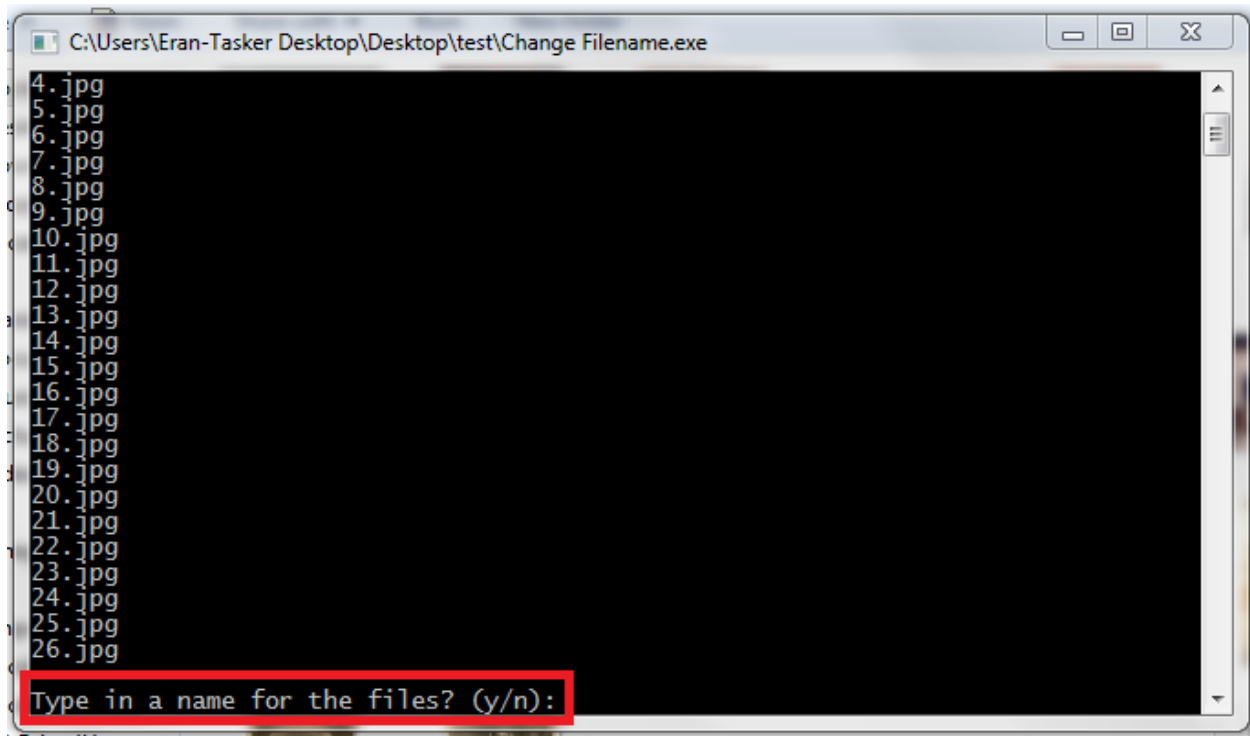


Double click the file "Change Filename.exe"

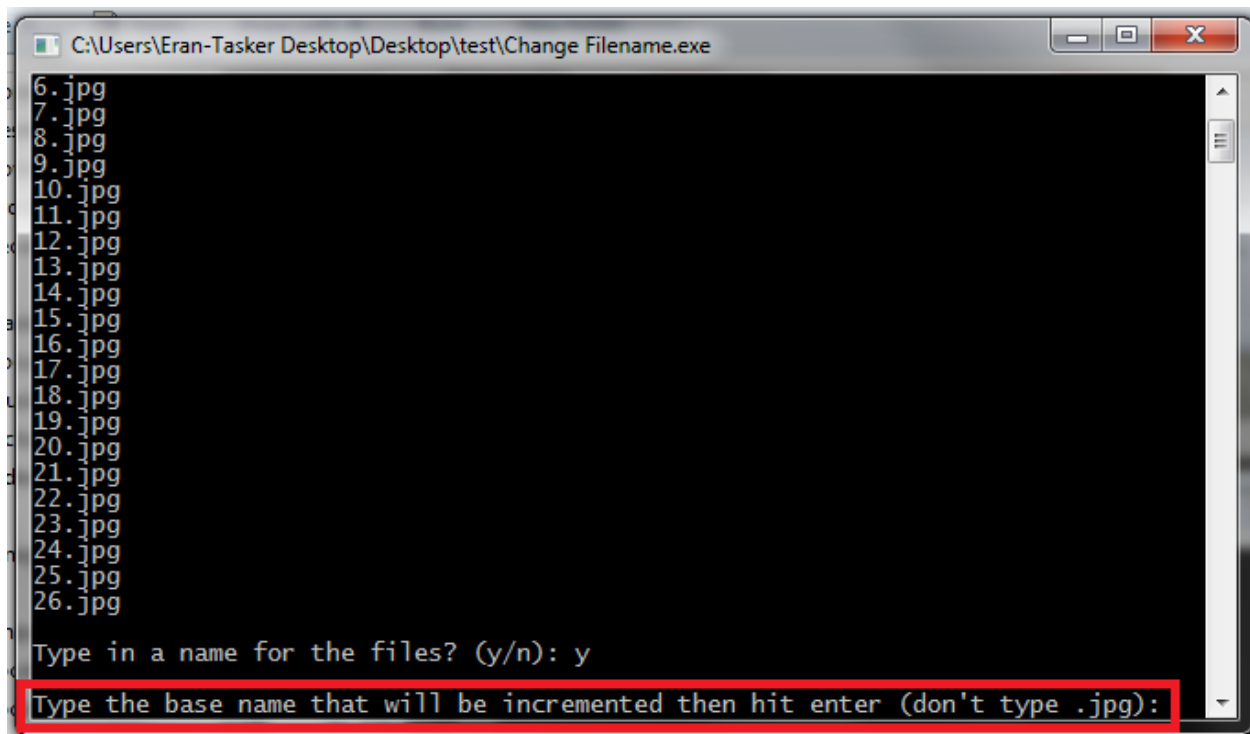
You should see "Type in a name for the files? (y/n): " at the bottom



```
C:\Users\Eran-Tasker\Desktop\Desktop\test\Change Filename.exe
4.jpg
5.jpg
6.jpg
7.jpg
8.jpg
9.jpg
10.jpg
11.jpg
12.jpg
13.jpg
14.jpg
15.jpg
16.jpg
17.jpg
18.jpg
19.jpg
20.jpg
21.jpg
22.jpg
23.jpg
24.jpg
25.jpg
26.jpg
Type in a name for the files? (y/n):
```

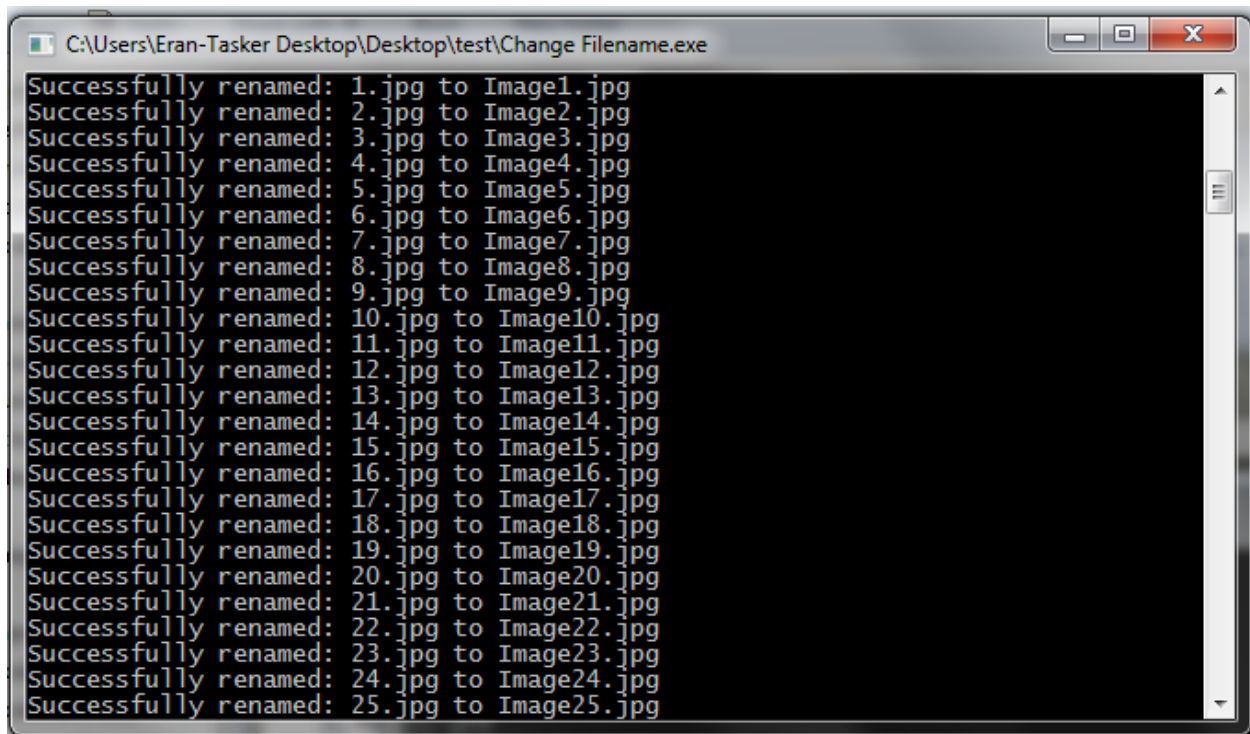
If you type n and hit "ENTER" then it will name the files as 1.jpg, 2.jpg, 3.jpg ...

If you type y and hit "ENTER" then the following should happen:



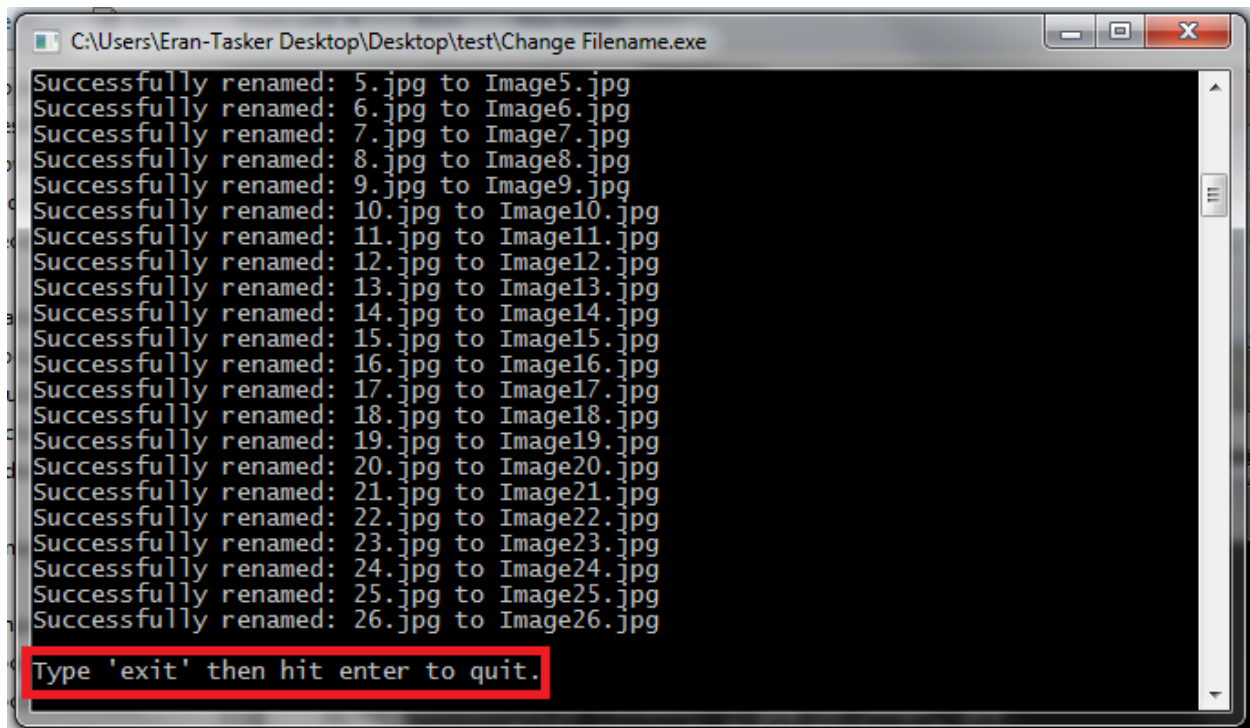
```
C:\Users\Eran-Tasker\Desktop\Desktop\test\Change Filename.exe
6.jpg
7.jpg
8.jpg
9.jpg
10.jpg
11.jpg
12.jpg
13.jpg
14.jpg
15.jpg
16.jpg
17.jpg
18.jpg
19.jpg
20.jpg
21.jpg
22.jpg
23.jpg
24.jpg
25.jpg
26.jpg
Type in a name for the files? (y/n): y
Type the base name that will be incremented then hit enter (don't type .jpg):
```

If you type Image then hit "ENTER" then it will name the files like Image1.jp, Image2.jpg ...



```
C:\Users\Eran-Tasker\Desktop\Desktop\test\Change Filename.exe
Successfully renamed: 1.jpg to Image1.jpg
Successfully renamed: 2.jpg to Image2.jpg
Successfully renamed: 3.jpg to Image3.jpg
Successfully renamed: 4.jpg to Image4.jpg
Successfully renamed: 5.jpg to Image5.jpg
Successfully renamed: 6.jpg to Image6.jpg
Successfully renamed: 7.jpg to Image7.jpg
Successfully renamed: 8.jpg to Image8.jpg
Successfully renamed: 9.jpg to Image9.jpg
Successfully renamed: 10.jpg to Image10.jpg
Successfully renamed: 11.jpg to Image11.jpg
Successfully renamed: 12.jpg to Image12.jpg
Successfully renamed: 13.jpg to Image13.jpg
Successfully renamed: 14.jpg to Image14.jpg
Successfully renamed: 15.jpg to Image15.jpg
Successfully renamed: 16.jpg to Image16.jpg
Successfully renamed: 17.jpg to Image17.jpg
Successfully renamed: 18.jpg to Image18.jpg
Successfully renamed: 19.jpg to Image19.jpg
Successfully renamed: 20.jpg to Image20.jpg
Successfully renamed: 21.jpg to Image21.jpg
Successfully renamed: 22.jpg to Image22.jpg
Successfully renamed: 23.jpg to Image23.jpg
Successfully renamed: 24.jpg to Image24.jpg
Successfully renamed: 25.jpg to Image25.jpg
```

At the end you type exit and hit "ENTER":



```
C:\Users\Eran-Tasker\Desktop\Desktop\test\Change Filename.exe
Successfully renamed: 5.jpg to Image5.jpg
Successfully renamed: 6.jpg to Image6.jpg
Successfully renamed: 7.jpg to Image7.jpg
Successfully renamed: 8.jpg to Image8.jpg
Successfully renamed: 9.jpg to Image9.jpg
Successfully renamed: 10.jpg to Image10.jpg
Successfully renamed: 11.jpg to Image11.jpg
Successfully renamed: 12.jpg to Image12.jpg
Successfully renamed: 13.jpg to Image13.jpg
Successfully renamed: 14.jpg to Image14.jpg
Successfully renamed: 15.jpg to Image15.jpg
Successfully renamed: 16.jpg to Image16.jpg
Successfully renamed: 17.jpg to Image17.jpg
Successfully renamed: 18.jpg to Image18.jpg
Successfully renamed: 19.jpg to Image19.jpg
Successfully renamed: 20.jpg to Image20.jpg
Successfully renamed: 21.jpg to Image21.jpg
Successfully renamed: 22.jpg to Image22.jpg
Successfully renamed: 23.jpg to Image23.jpg
Successfully renamed: 24.jpg to Image24.jpg
Successfully renamed: 25.jpg to Image25.jpg
Successfully renamed: 26.jpg to Image26.jpg
Type 'exit' then hit enter to quit.
```