

TRANSPORT FEDERATION

Comprehensive Reports

Report Generated: October 31, 2025

Report Period: 2020-01-01 to 2025-10-31

Executive Summary.

TOTAL MEMBERS

17

TOTAL UNIONS

5

TOTAL EXECUTIVES

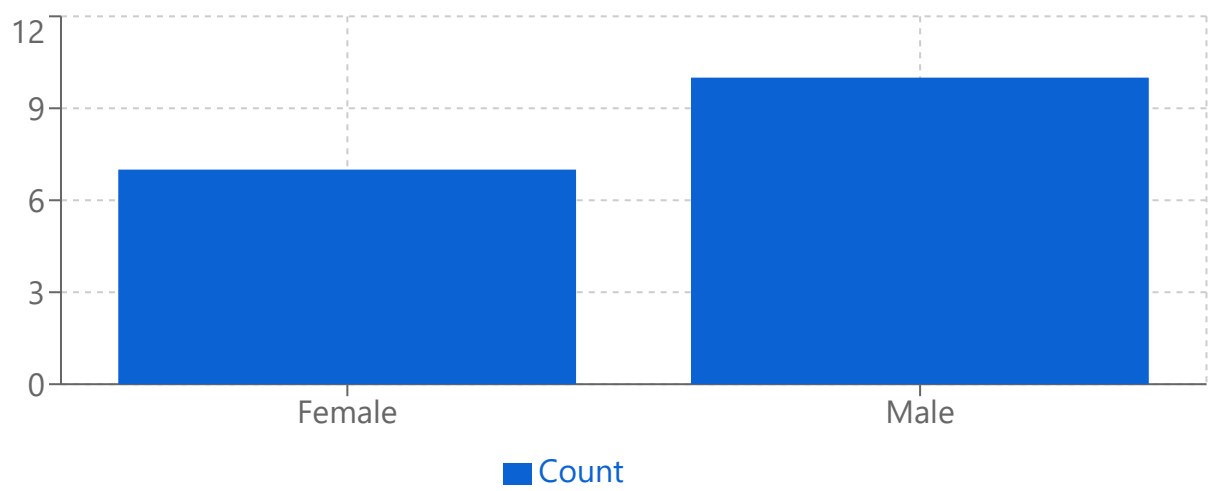
2

TOTAL ORGANIZATIONS

5

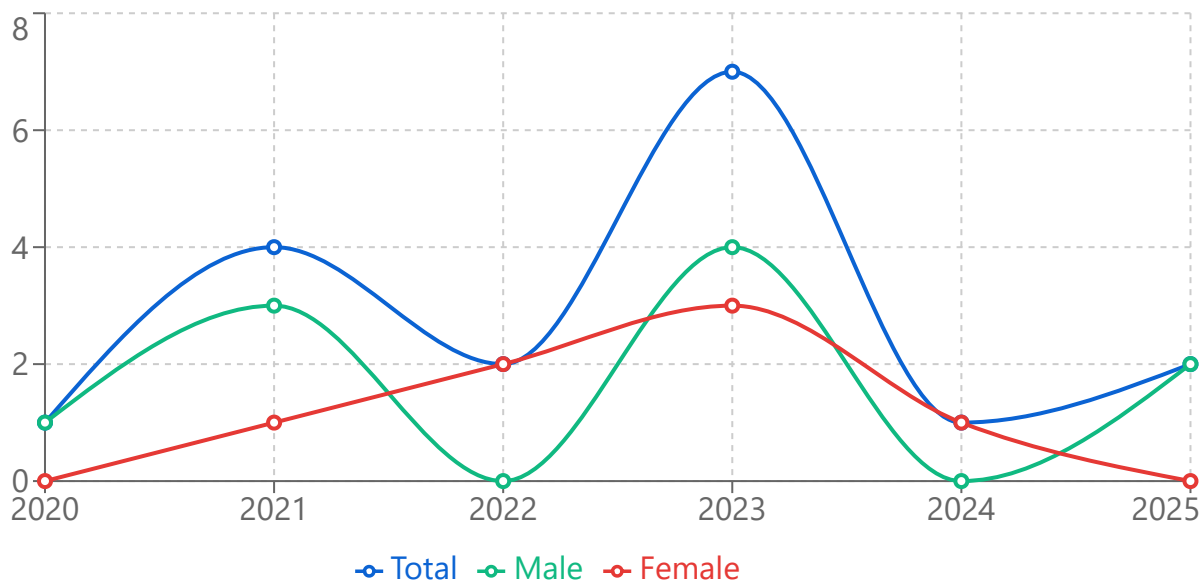
1. MEMBER STATISTICS

1.1 Total Members (Male, Female, Total).



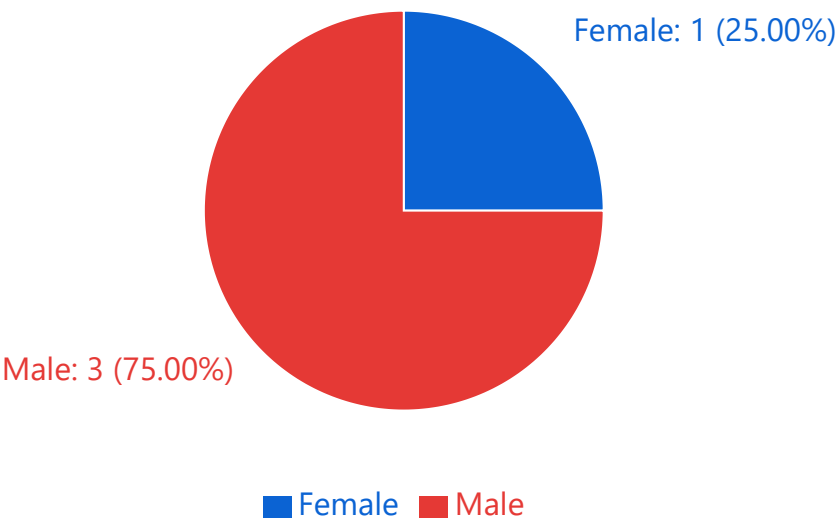
GENDER	COUNT	PERCENTAGE
Female	7	41.18%
Male	10	58.82%
Total	17	100%

1.2 Members Registered by Year



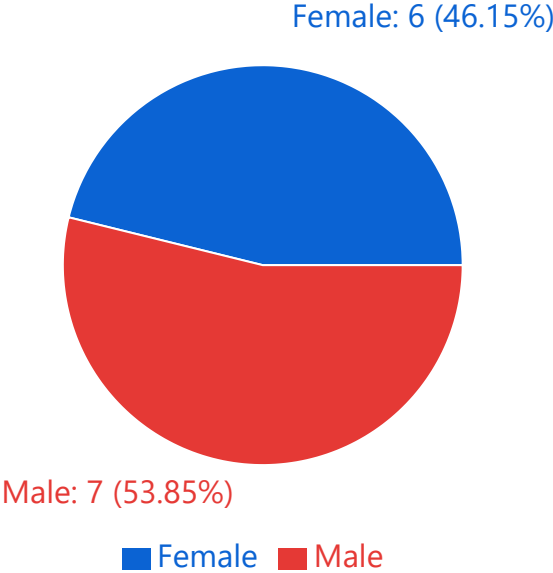
YEAR	TOTAL	MALE	FEMALE
2020	1	1	0
2021	4	3	1
2022	2	0	2
2023	7	4	3
2024	1	0	1
2025	2	2	0

1.3 Youth Members Under 35 by Gender



NAME	NUMBER	PERCENT (%)
Female	1	25.00%
Male	3	75.00%
Total	4	100.00%

1.4 Elders Above 35 by Gender



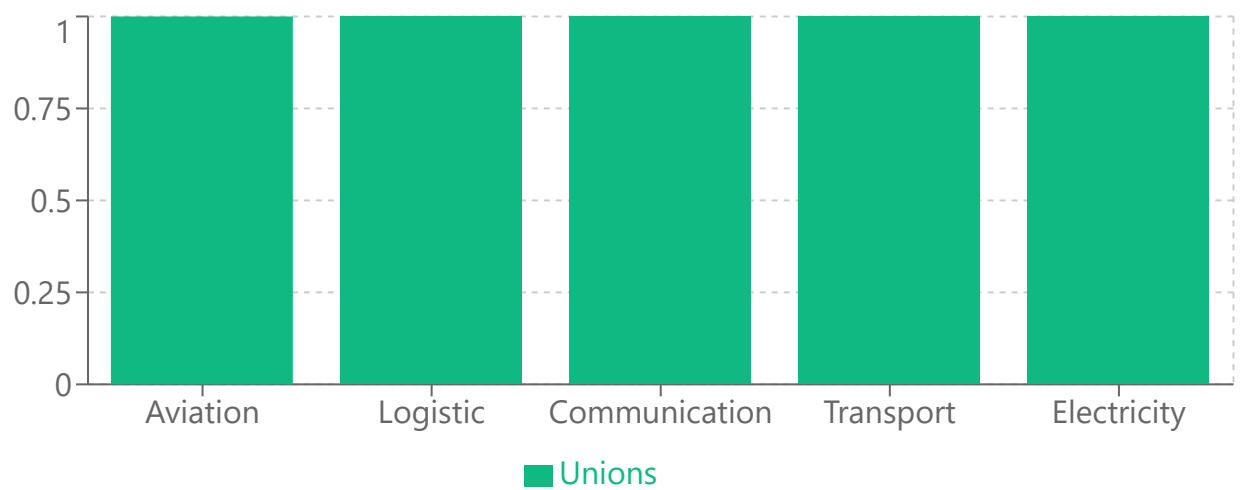
NAME	NUMBER	PERCENT (%)
Female	6	46.15%
Male	7	53.85%
Total	13	100.00%

2. UNION STATISTICS

2.1 Total Number of Unions

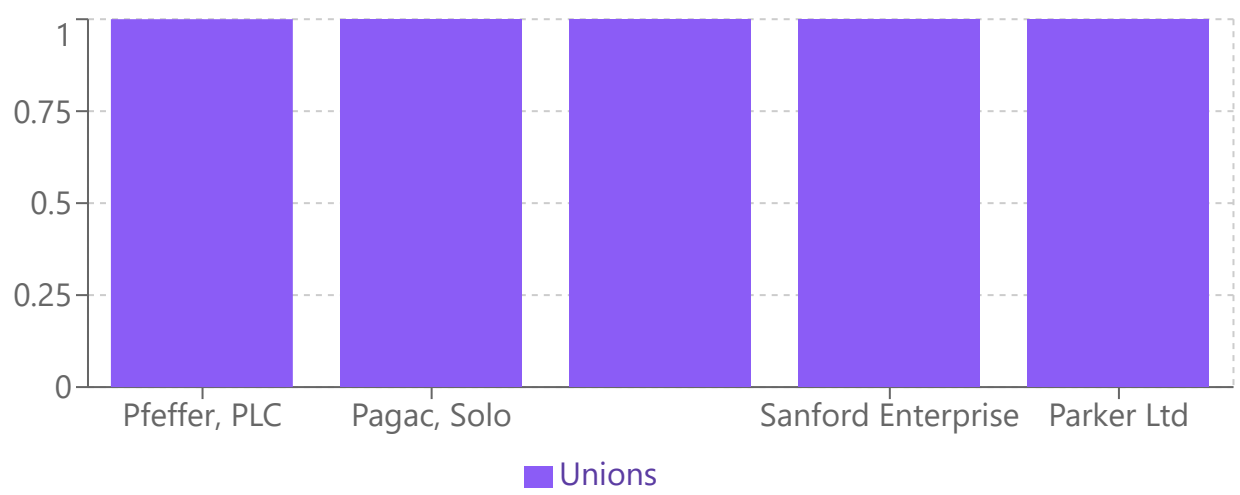
5

2.2 Unions by Sector

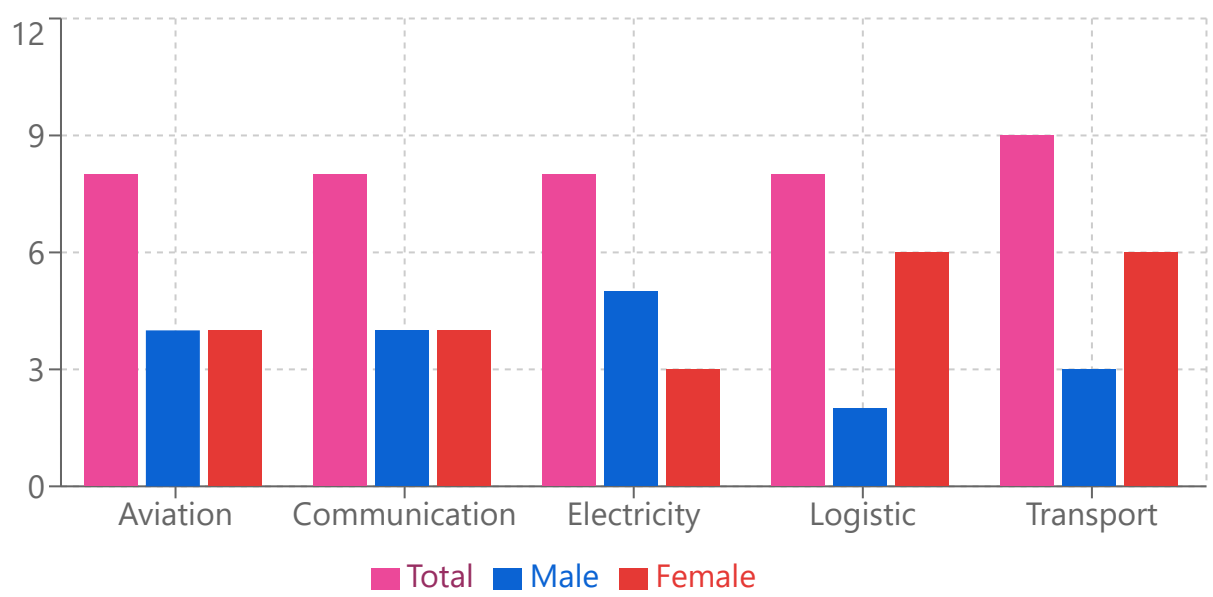


SECTOR	NUMBER OF UNIONS	PERCENTAGE
Aviation	1	20.00%
Logistic	1	20.00%
Communication	1	20.00%
Transport	1	20.00%
Electricity	1	20.00%

2.3 Unions by Organization



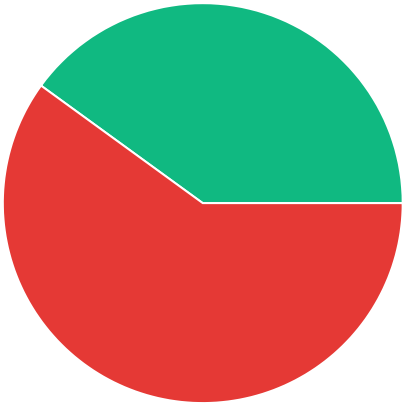
2.4 Members by Sector (Gender Breakdown)



SECTOR	TOTAL	MALE	FEMALE
Aviation	8	4	4
Communication	8	4	4
Electricity	8	5	3
Logistic	8	2	6
Transport	9	3	6

2.5 (Report 22) Unions with Strategic Plan In-Place vs Not In-Place

With Strategic Plan: 2 (40.0%)



Without Strategic Plan: 3 (60.0%)

STATUS	COUNT	PERCENTAGE
With Strategic Plan	2	40.00%
Without Strategic Plan	3	60.00%
Total	5	100%

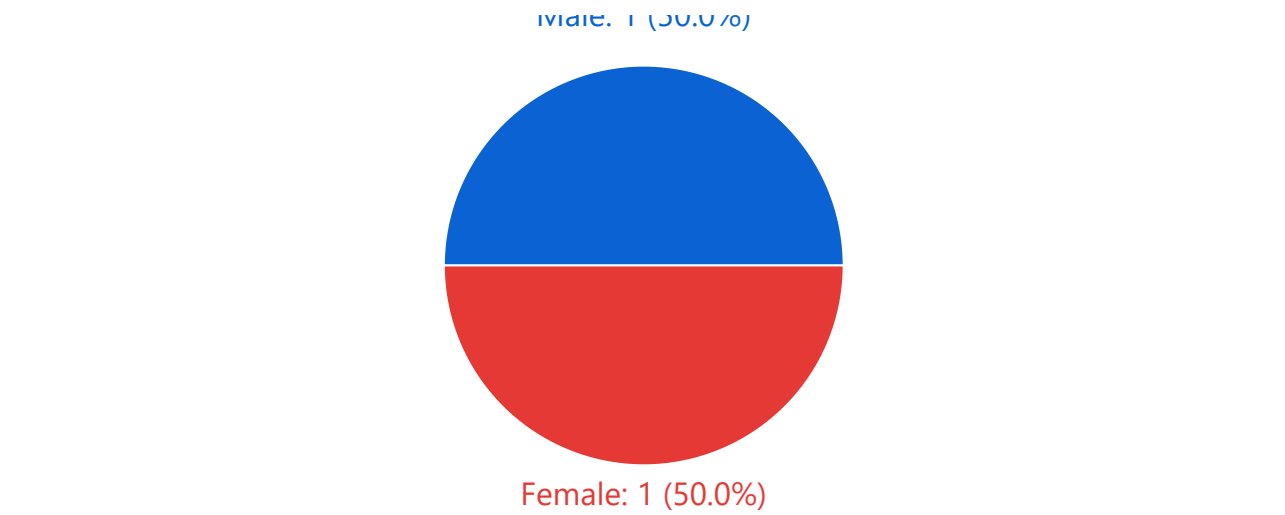
3. EXECUTIVE STATISTICS

3.1 Total Number of Executives

Select Union:

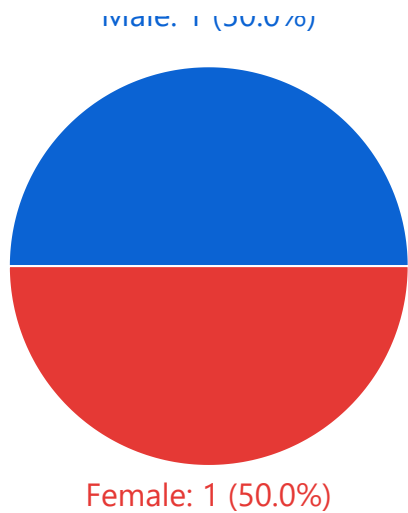
Overall

Overall - All Unions



GENDER	COUNT	PERCENTAGE
Male	1	50.00%
Female	1	50.00%
Total	2	100%

3.2 Executives by Gender (All Unions).



GENDER	COUNT	PERCENTAGE
Male	1	50.00%
Female	1	50.00%
Total	2	100%

3.4 (Report 5 & 6) List All Executives Who Their Remaining Date is Less Than (Specific Period).

Filter by Period:

TOTAL COUNT

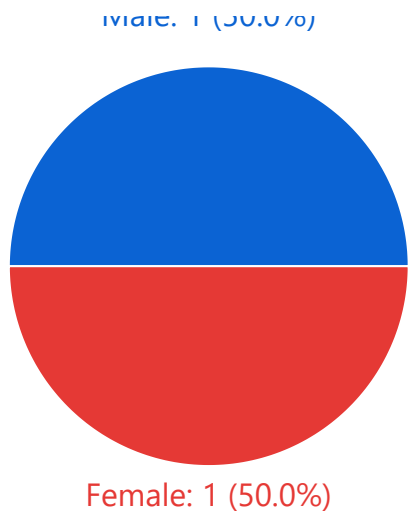
2

ORGANIZATION	UNION NAME	EXECUTIVE NAME	POSITION	TERM END DATE	DAYSLEFT
Pagac, Solo	Roberts Communication Workers U...	Chaz Ladarius Beatty	Treasurer	Oct 28, 2029	1459
Pfeffer, PLC	Rosenbaum Transport Workers Union	Bettie Ruben Wiza	Chairman	Oct 28, 2029	1459

3.5 (Report 7) Executive Committee by Selected Union

Select Union: Overall

Overall - All Unions



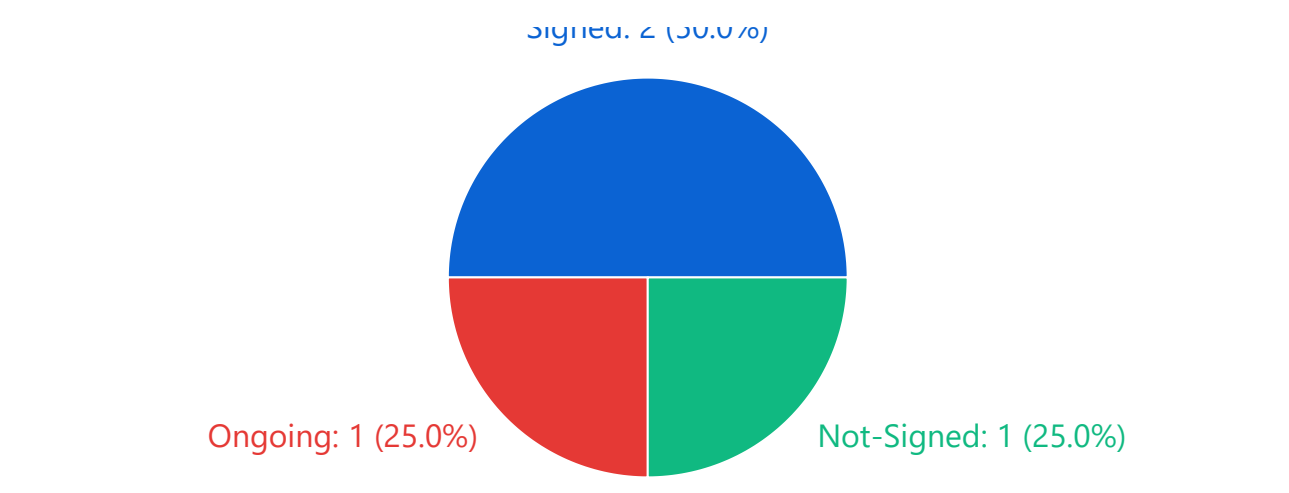
GENDER	COUNT	PERCENTAGE
Male	1	50.00%
Female	1	50.00%
Total	2	100%

4. COLLECTIVE BARGAINING AGREEMENT (CBA) STATISTICS

4.1 Total Unions with CBAs



4.2 CBA Status Overview



STATUS	COUNT	PERCENTAGE
Signed	2	50.00%
Ongoing	1	25.00%
Not-Signed	1	25.00%

4.4 (Report 12) Unions Without Collective Bargaining Agreement

TOTAL COUNT

1

UNION CODE	UNION NAME (EN)	SECTOR	ORGANIZATION
义务教育U17616906926584	Ondricka, Electricity Workers Union	Electricity	Parker Ltd

4.5 (Report 14) Unions with CBA Expiring Soon

Filter by Period:

3 Months

No CBAs expiring within the selected period.

4.6 (Report 15) Unions with Ongoing Collective Bargaining Agreement

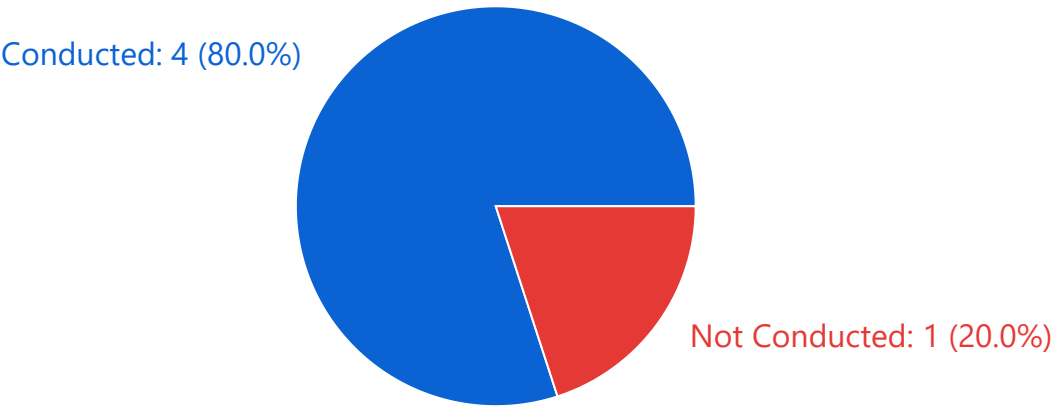
TOTAL COUNT

1

UNION CODE	UNION NAME	STARTDATE	ENDDATE	STATUS
义务教育U17616906926561	Roberts Communication Workers Union	Oct 30, 2025	Oct 30, 2028	Ongoing

5. GENERAL ASSEMBLY STATISTICS

5.1 General Assembly Status (Conducted vs Not Conducted)



STATUS	COUNT	PERCENTAGE
Conducted	4	80.00%
Not Conducted	1	20.00%
Total	5	100%

5.2 Total Unions with General Assembly



5.3 Unions Without General Assembly

UNION ID	NAME	SECTOR	ORGANIZATION
1	Rosenbaum Transport Workers Union	Transport	Pfeffer, PLC

5.4 Recent General Assembly (Last 3 Months)

UNION	DATE	DAYS SINCE
Rice Logistic Workers Union	2025-10-20	11

5.5 (Report 18) List Unions Those Last Congress/General Assembly Meeting is Within (Future Dates).

Filter by Period: 3 Months Until



UNION CODE	UNION NAME	SECTOR	ORGANIZATION	ASSEMBLY	DAYS
------------	------------	--------	--------------	----------	------