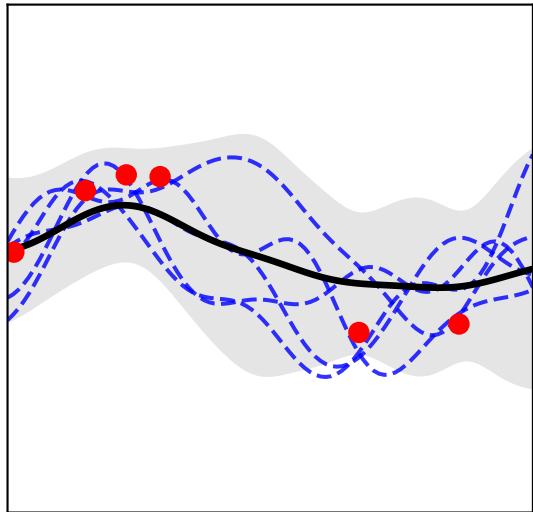
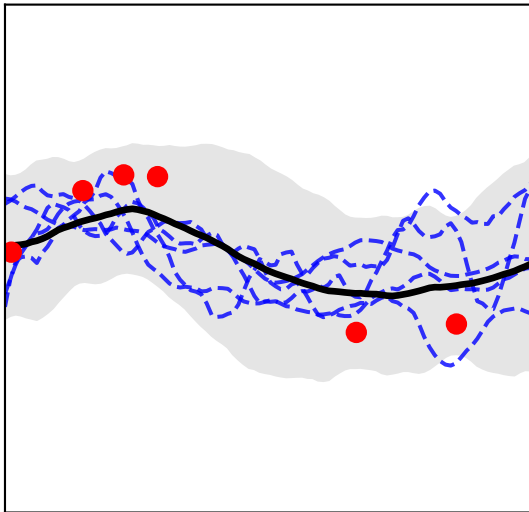


$$\tilde{\lambda} = 1.578, \partial\tilde{\lambda} = 1.785$$



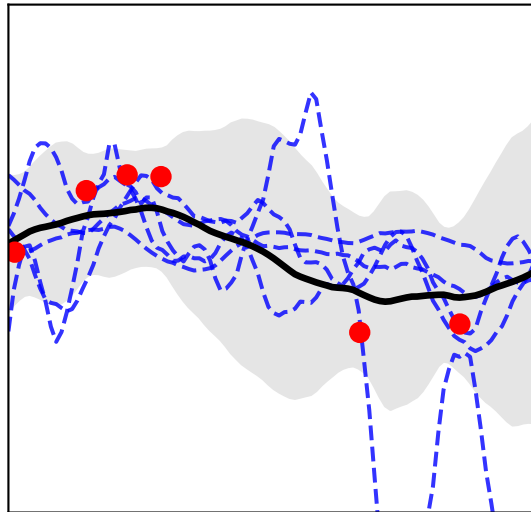
RBF

$$\tilde{\lambda} = 1.580, \partial\tilde{\lambda} = 1.762$$



Matérn 5/2

$$\tilde{\lambda} = 1.519, \partial\tilde{\lambda} = 1.806$$



Matérn 3/2

$$P = 2, \lambda = 0.001, N = 6$$