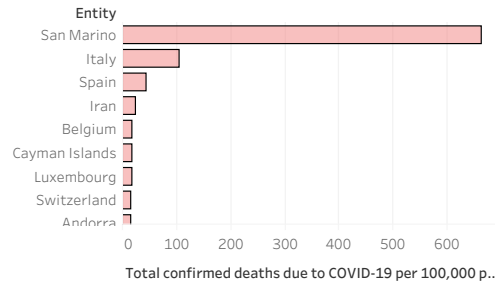


Global Cumulative Excess Deaths per 100,000 People

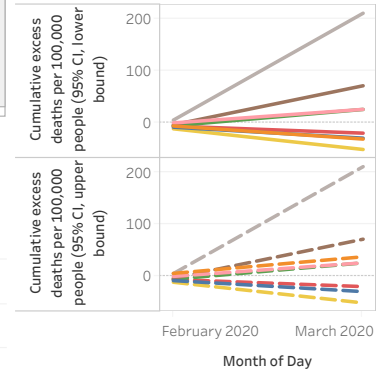


Track cumulative excess deaths

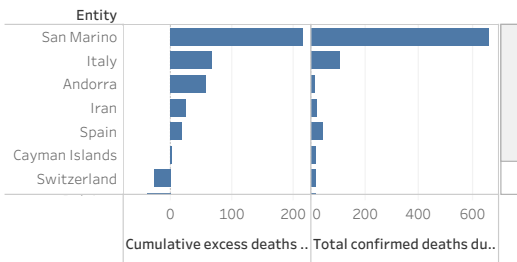


Cumulative excess deaths per 100,000 people (centr..
24.1 215.5

Compare Upper and Lower Bounds



Excess Deaths vs. Confirmed Deaths



Growth of Excess Deaths Over Time

