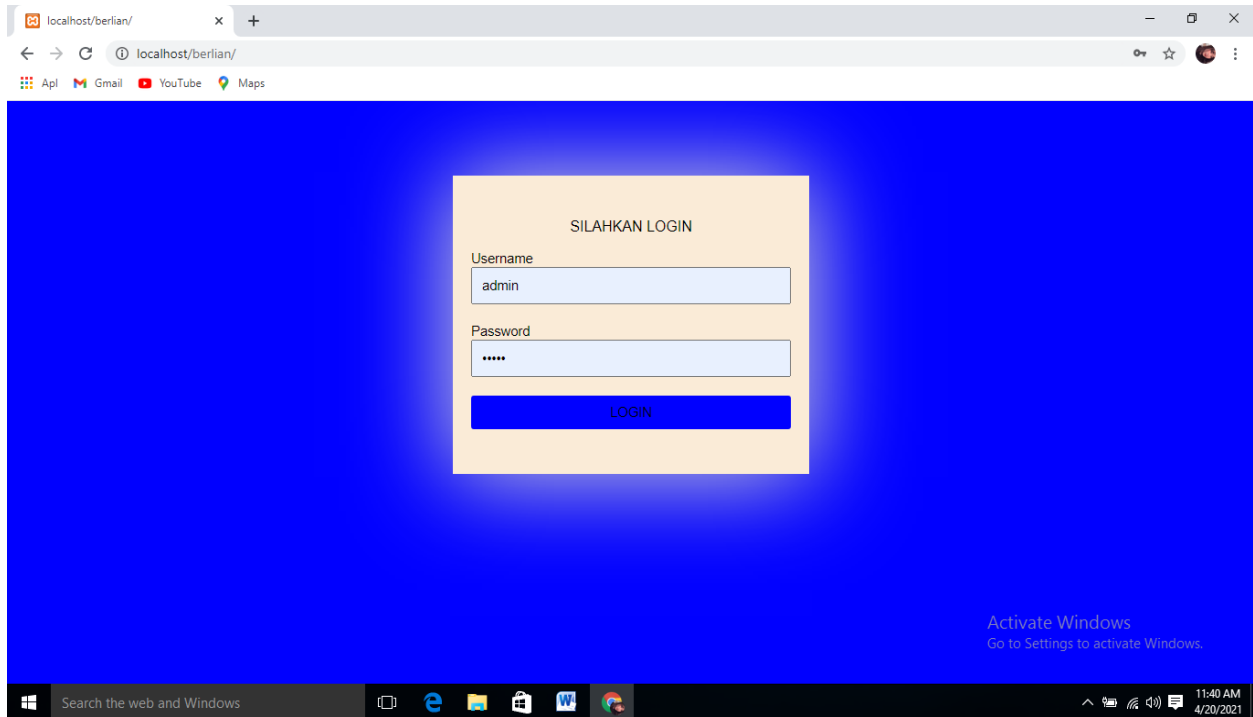
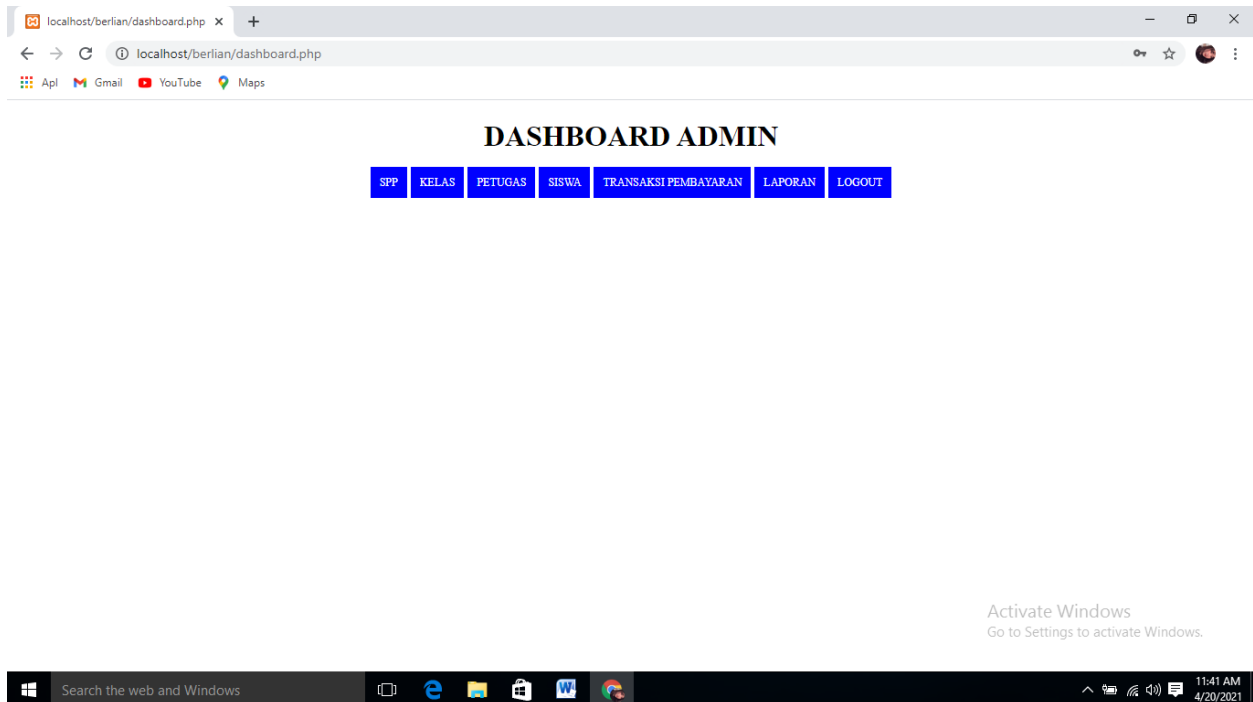


TAMPILAN INI BISA MASUK SEBAGAI ADMIN, PETUGAS DAN SISWA



ADALAH TAMPILAN KETIKA SUDAH LOGIN SEBAGAI ADMIN



localhost/berlian/spp.php

DASHBOARD ADMIN

SPP KELAS PETUGAS SISWA TRANSAKSI PEMBAYARAN LAPORAN LOGOUT

DATA SPP

+ Tambah SPP

No	Tahun	Nominal	Action
1	2021	120000	Edit Hapus
2	2020	100000	Edit Hapus

Activate Windows
Go to Settings to activate Windows.

11:42 AM
4/20/2021

It.hapusspp

TAMPILAN TAMBAH SPP

localhost/berlian/tambah_spp.php

DASHBOARD ADMIN

SPP KELAS PETUGAS SISWA TRANSAKSI PEMBAYARAN LAPORAN LOGOUT

TAMBAH SPP

Tahun

Nominal

Simpan SPP

Activate Windows
Go to Settings to activate Windows.

12:05 PM
4/20/2021

TAMPILAN MENAMBAHKAN KELAS, EDIT DAN HAPUS

localhost/berlian/kelas.php

localhost/berlian/kelas.php

Apl Gmail YouTube Maps

DASHBOARD ADMIN

SPP KELAS PETUGAS SISWA TRANSAKSI PEMBAYARAN LAPORAN LOGOUT

DATA KELAS

+ Tambah Kelas

No	nama kelas	kompetensi keahlian	Action
1	XII	REKAYASA PERANGKAT LUNAK	Edit Hapus
2	XII	TEKNIK MESIN	Edit Hapus
3	XII	AKUNTANSI	Edit Hapus
4	XII	TEKNIK KENDARAAN RINGAN	Edit Hapus
5	XII	TEKNIK SEPEDA MOTOR	Edit Hapus

Activate Windows
Go to Settings to activate Windows.

Search the web and Windows

11:42 AM
4/20/2021

MENAMBAHKAN KELAS

localhost/berlian/tambah_kelas.php

localhost/berlian/tambah_kelas.php

Apl Gmail YouTube Maps

Bookmark tab ini

DASHBOARD ADMIN

SPP KELAS PETUGAS SISWA TRANSAKSI PEMBAYARAN LAPORAN LOGOUT

TAMBAH KELAS

Nama kelas

Kompetensi keahlian

Simpan kelas

Activate Windows
Go to Settings to activate Windows.

Search the web and Windows

12:08 PM
4/20/2021

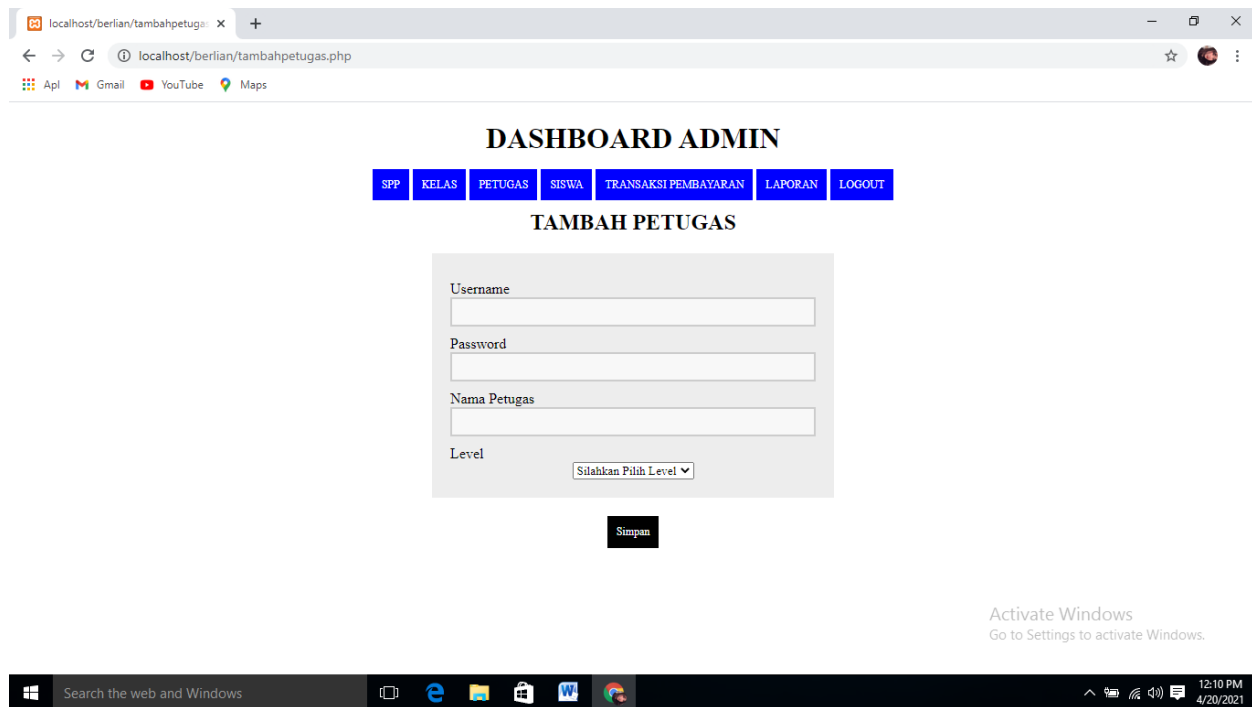
TAMPILAN DATA PETUGAS

The screenshot shows a web browser window with the address bar displaying `localhost/berlian/petugas.php`. The page content includes a navigation menu with buttons for SPP, KELAS, PETUGAS, SISWA, TRANSAKSI PEMBAYARAN, LAPORAN, and LOGOUT. Below the menu is the title "DATA PETUGAS" and a button to "+ Tambah Petugas". A table lists two staff members:

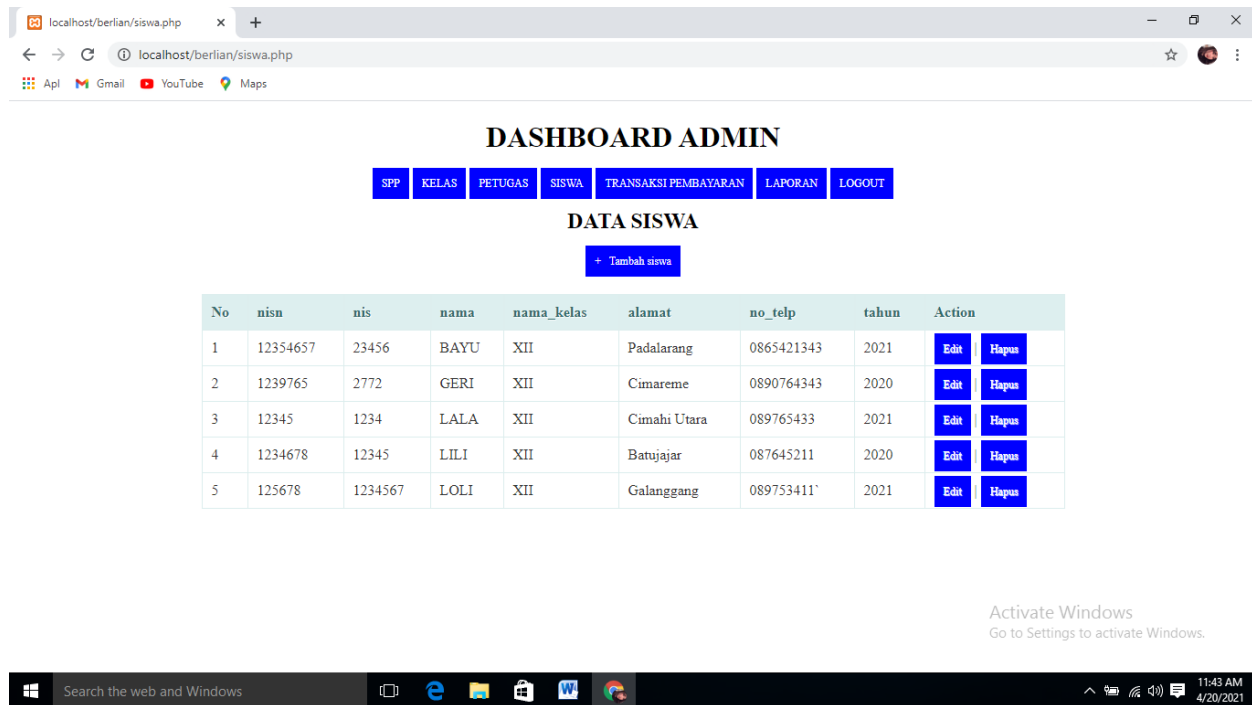
No	id_petugas	username	password	nama_petugas	level	Action
1	2	petugas	12345	bebey	petugas	Edit Hapus
2	4	admin	1234	berlin	admin	Edit Hapus

At the bottom of the browser window, there is a Windows taskbar with the search bar and several application icons. A watermark "Activate Windows" is visible in the background.

MENAMBAHKAN PETUGAS



TAMPILAN DATA SISWA



TAMPILAN MENAMBAHKAN SISWA

The screenshot shows a web browser window with the URL `localhost/berlian/tambah_siswa.php`. The page title is "DASHBOARD ADMIN". Below the title is a navigation bar with buttons: SPP, KELAS, PETUGAS, SISWA, TRANSAKSI PEMBAYARAN, LAPORAN, and LOGOUT. The main heading is "TAMBAH SISWA". The form contains the following fields:
- `nisan`: text input
- `nis`: text input
- `nama`: text input
- `kelas`: text input with a dropdown menu labeled "pilih id kelas"
- `alamat`: text input
- `no_telp`: text input
- `spp`: text input with a dropdown menu labeled "pilih id spp"
- A "Simpan Siswa" button at the bottom of the form.
On the right side of the page, there is a "Activate Windows" watermark with the text "Go to Settings to activate Windows." The Windows taskbar at the bottom shows the time as 12:13 PM on 4/20/2021.

TAMPILAN UNTUK MENAMBAHKAN SISWA

The screenshot shows a web browser window with the URL `localhost/berlian/transaksi.php`. The page title is "DASHBOARD ADMIN". Below the title is a navigation bar with buttons: SPP, KELAS, PETUGAS, SISWA, TRANSAKSI PEMBAYARAN, LAPORAN, and LOGOUT. The main heading is "CARI SISWA BERDASARKAN NISN". The form contains the following fields:
- A label "NISN" followed by a colon and a text input field.
- A "Cari" button.
On the right side of the page, there is a "Activate Windows" watermark with the text "Go to Settings to activate Windows." The Windows taskbar at the bottom shows the time as 11:43 AM on 4/20/2021.

TAMPILAN TAGIHAN SISWA MENCARI BERDASARKAN NISN

localhost/berlian/laporan.php

← → ↻ ⓘ localhost/berlian/laporan.php ☆ 🌐 ⋮

Apl Gmail YouTube Maps

DASHBOARD ADMIN

SPP KELAS PETUGAS SISWA TRANSAKSI PEMBAYARAN LAPORAN LOGOUT

LAPORAN

Laporan Transaksi

Dari Tanggal

hh'bb'/'tttt

Sampai Tanggal

hh'bb'/'tttt

Ekspor ke Word

Laporan Data Siswa

Pilih Kelas

Ekspor Ke Word

Activate Windows
Go to Settings to activate Windows.

Search the web and Windows

11:43 AM
4/20/2021

TAMPILAN KEMBALI SETELAH LOGOUT

