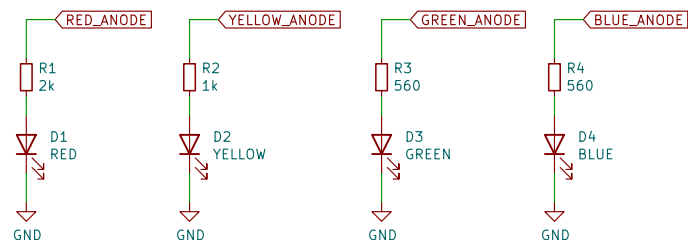
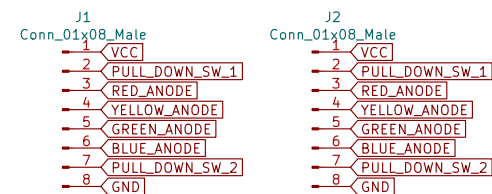


LED indicators

Always connect GND.

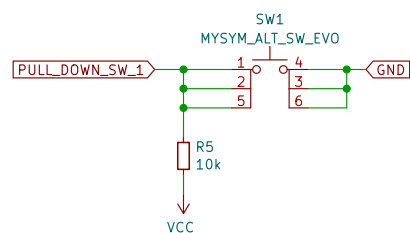


Breakout Board Pin-Out

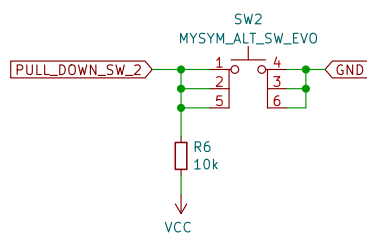


Pull-down switches (load 2 x 0.5 mA)

Always connect GND.
Pull-down: connect VCC (3.3–5V) unless using internal pull-ups.

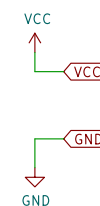


Panasonics 'EVQ-PNF05M'
(Operating force 1.6N)



Panasonics 'EVQ-PNF05M'
(Operating force 1.6N)

Power and GND Input



License: CC BY-NC-SA 4.0

<https://creativecommons.org/licenses/by-nc-sa/4.0/>

Tindie: <https://www.tindie.com/stores/debinix/>

Design by DebinixTeam

Triata Group Electronics

Sheet: /

File: led-sw-breakout.kicad_sch

NOTE: UNLESS OTHERWISE SPECIFIED
1. RESISTORS: OHMS, 0805, 1%, 1/16W
2. LEDS: 0805

Title: The TinyLedSwitch – A Universal Breakout Board

Size: A4 Date: 2022-11-13

KiCad E.D.A. kicad 6.0.9+dfsg-1-bpo11+1

Rev: 1.1

Id: 1/1