

substance.  Cefas

Sea Angling Diary



Report

Bert Timmerman

Your Annual Report 2025



Department
for Environment
Food & Rural Affairs



Llywodraeth Cymru
Welsh Government



Your Fishing Trips

1



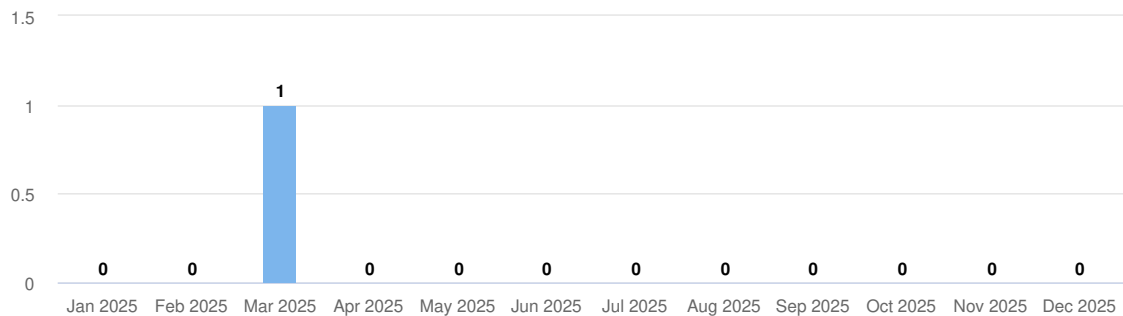
Total number of sea fishing trips in year

5

Total number of hours spent fishing in year



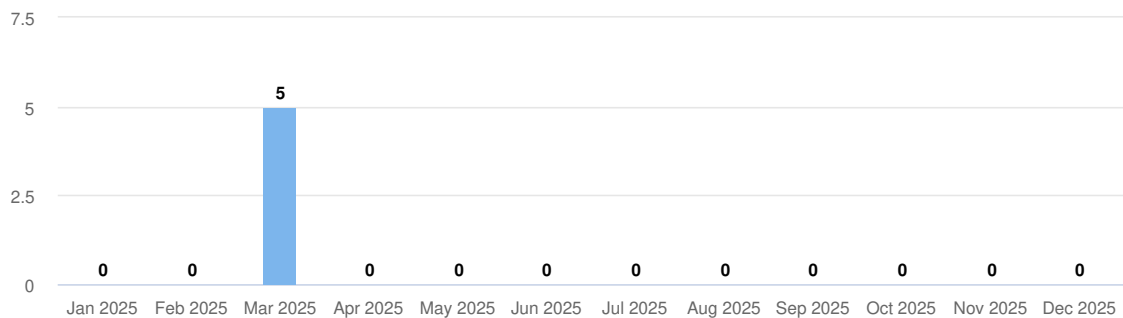
Number of trips by month



Highcharts.com




Average hours spent fishing



Highcharts.com

Your Catches



Total number of fish caught in



Total number of fish kept



Total number of fish returned



Number of fish kept and returned



Highcharts.com

0cm



Total length of all fish you caught

0cm



Average length of fish you caught

Your Catches - Species



Most frequently caught fish



0

caught



No Data

Average length

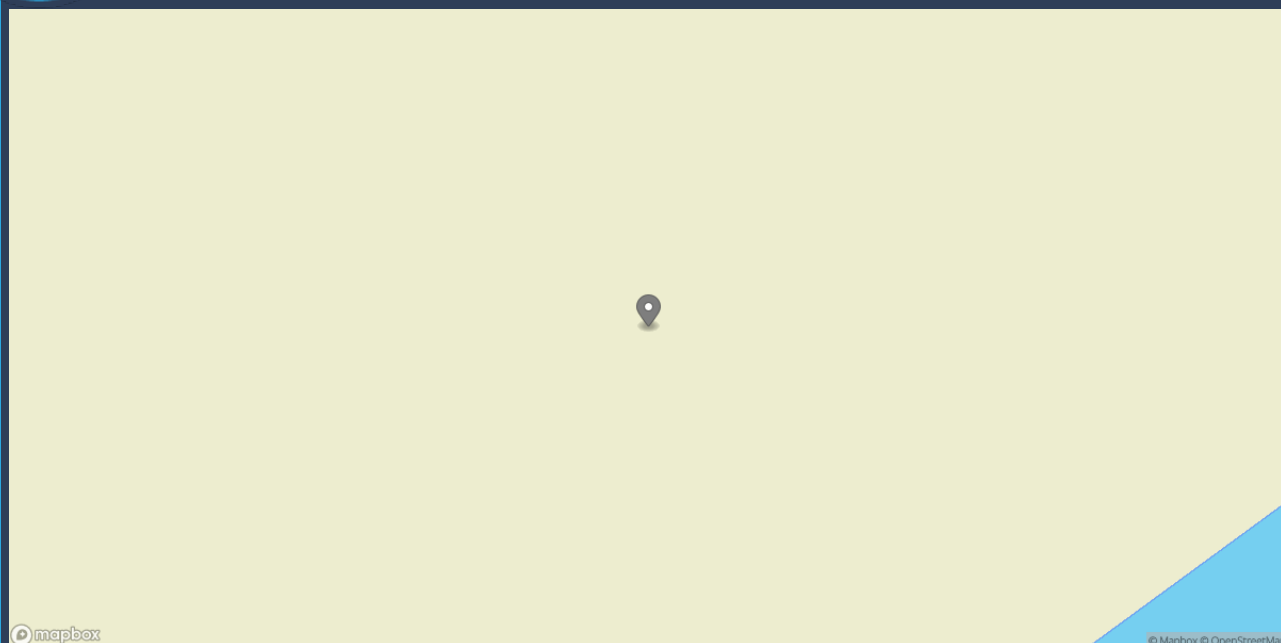


Number of fish caught by species

Map of locations









Map of fishing locations












For an interactive version of this map, please visit the Diary Website, log in and go to your dashboard
<http://www.seaangling.org/tool/dashboard>

Summary of catches

 Species Group	 Species	 Total Number	 Kept	 Returned	 Avg Length	 Largest
--	--	--	---	--	--	--

Summary of fishing trips

 Trip Date	 Location Name	 Species Group	 Species	 Caught Fish?	 Total Number	 Kept	 Returned	 Length
20/03/2025 10:00	Dungeness, The Boards			No				