

blinkit

India's Last Minute App

Outlet Location Type

All

Outlet Size

All

Outlet Type

All

\$1.20M

TOTAL SALES



\$141

AVERAGE SALES



8523

No. of items



3.9

AVG RATING



Total sales

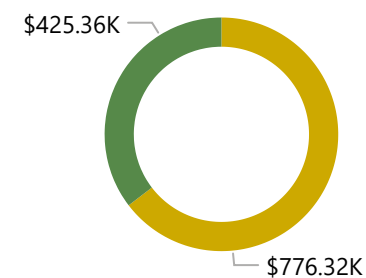
Average sales

No. of items

Avg rating

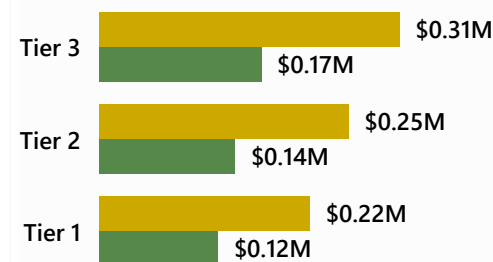
Fat Content

Low Fat Regular

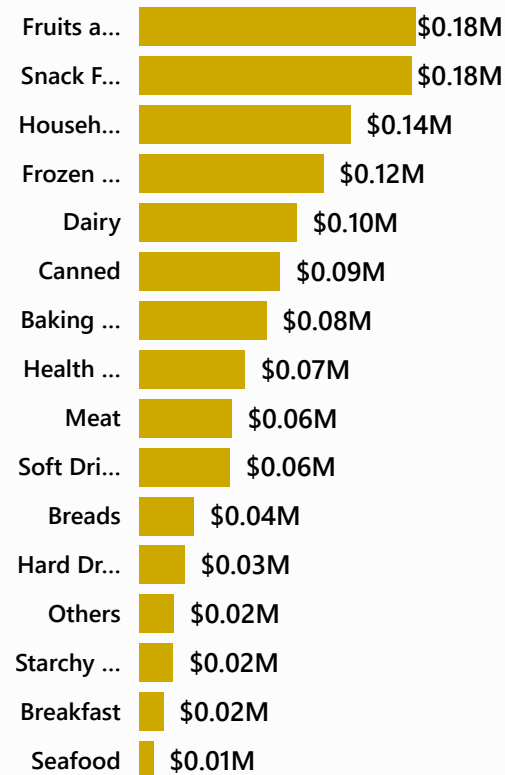


FAT BY OUTLET

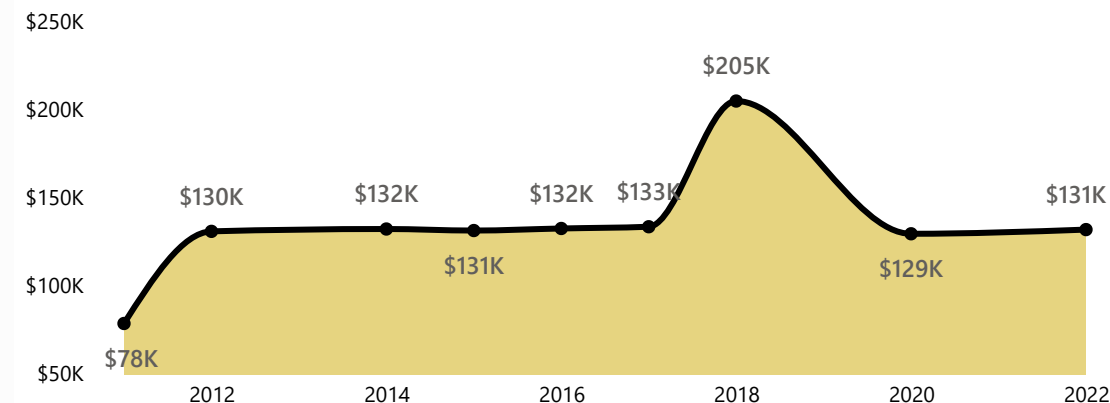
Low Fat Regular



ITEM TYPE

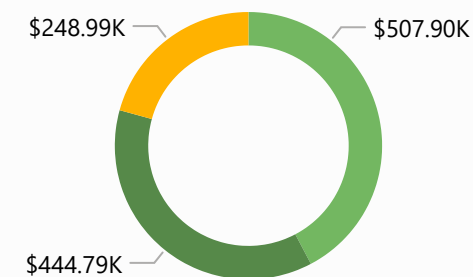


OUTLET ESTABLISHMENT

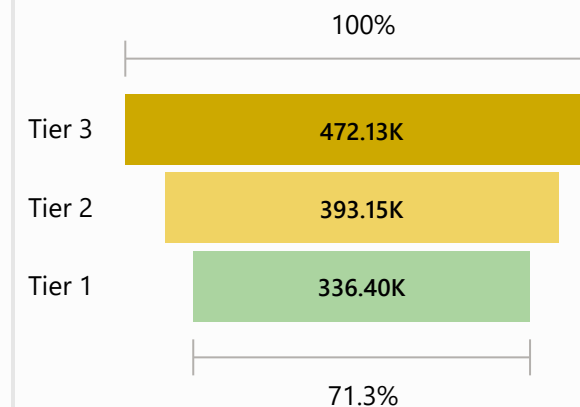


OUTLET SIZE

Medium Small High



OUTLET LOCATION



Outlet Type	Total sales	No. of items	Average sales	Avg rating	Item Visibility
Grocery Store	\$151.94K	1083	\$140	4	0.10
Supermarket Type2	\$131.48K	928	\$142	4	0.06
Supermarket Type1	\$787.55K	5577	\$141	4	0.06
Supermarket Type3	\$130.71K	935	\$140	4	0.06