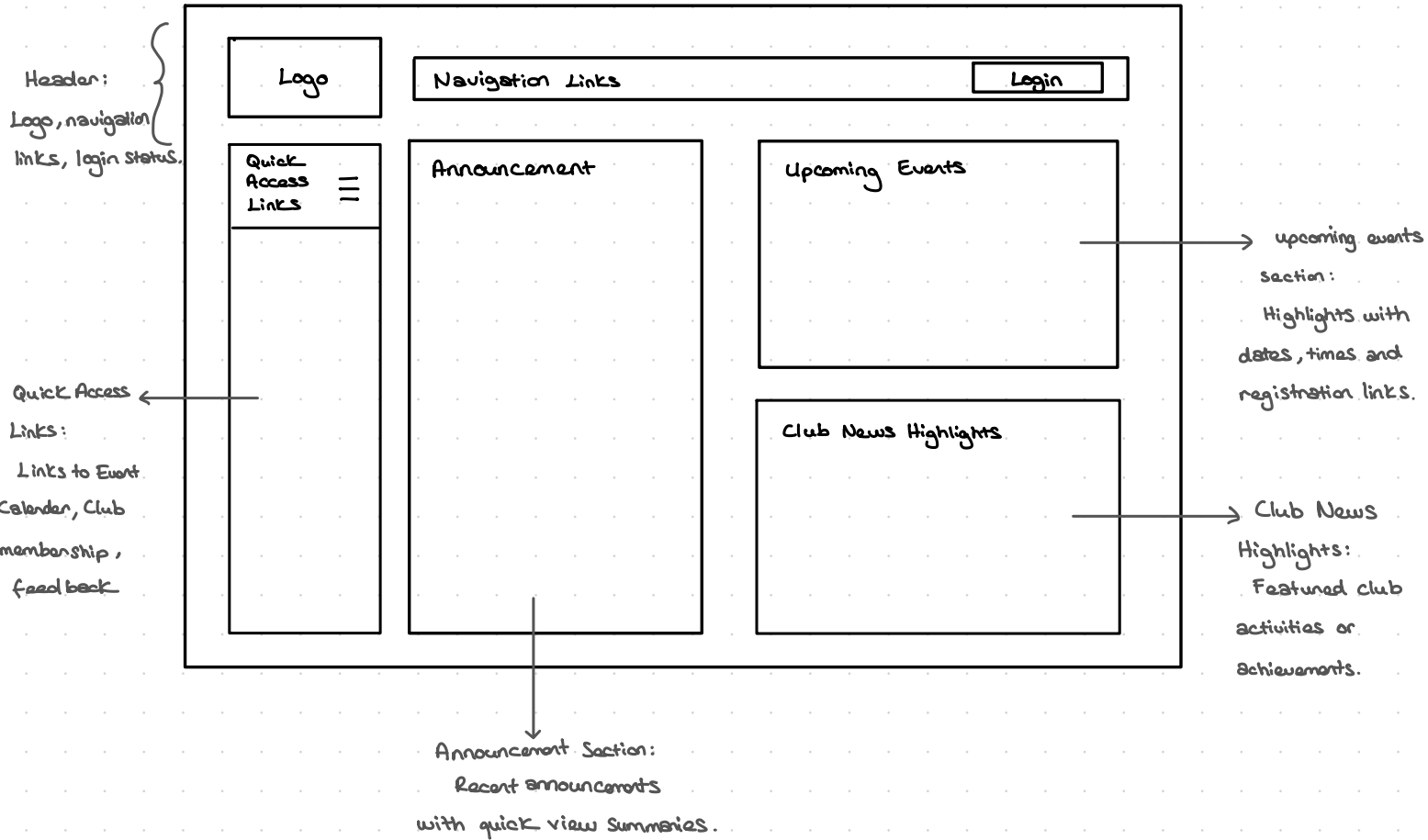
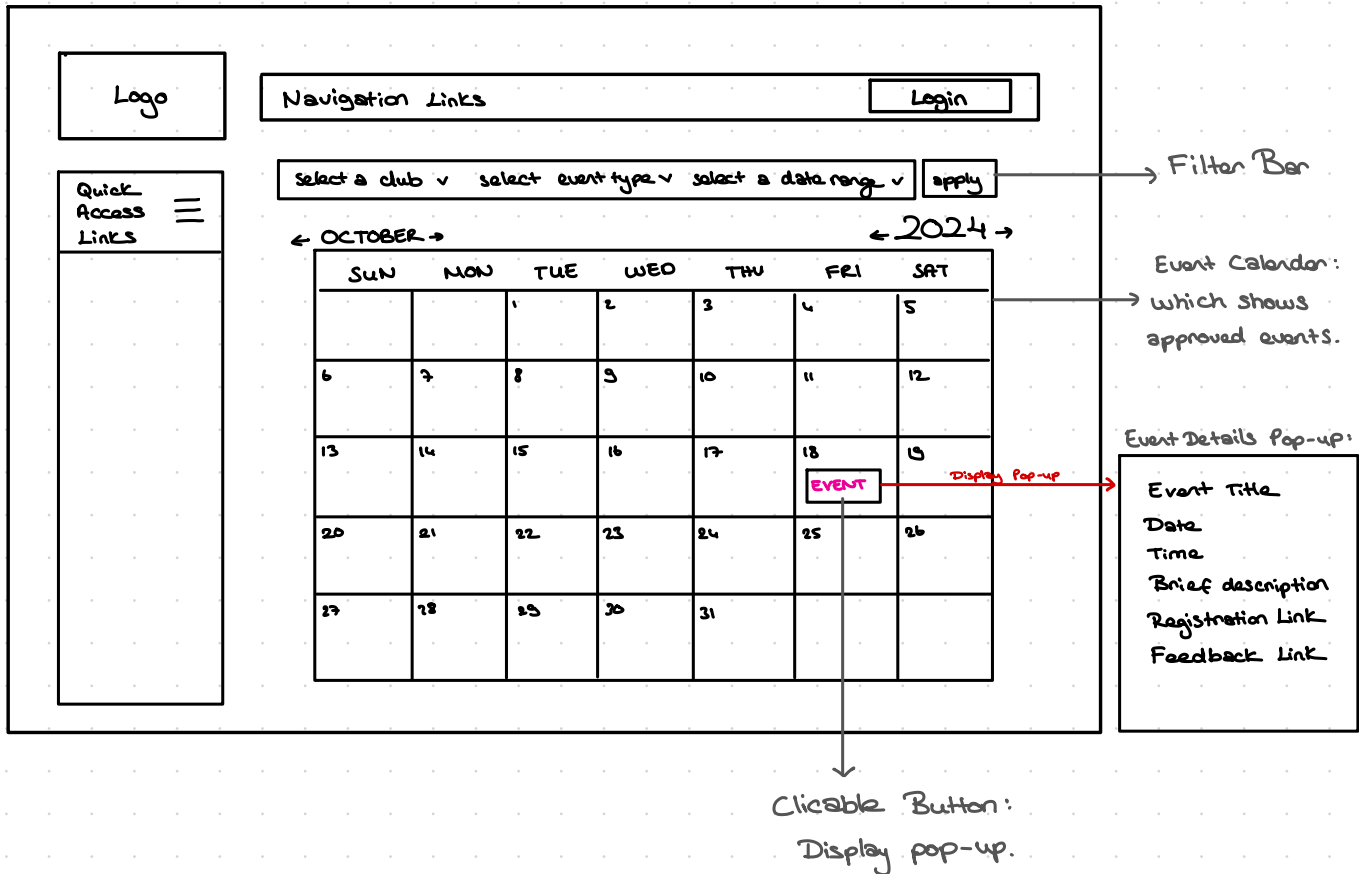


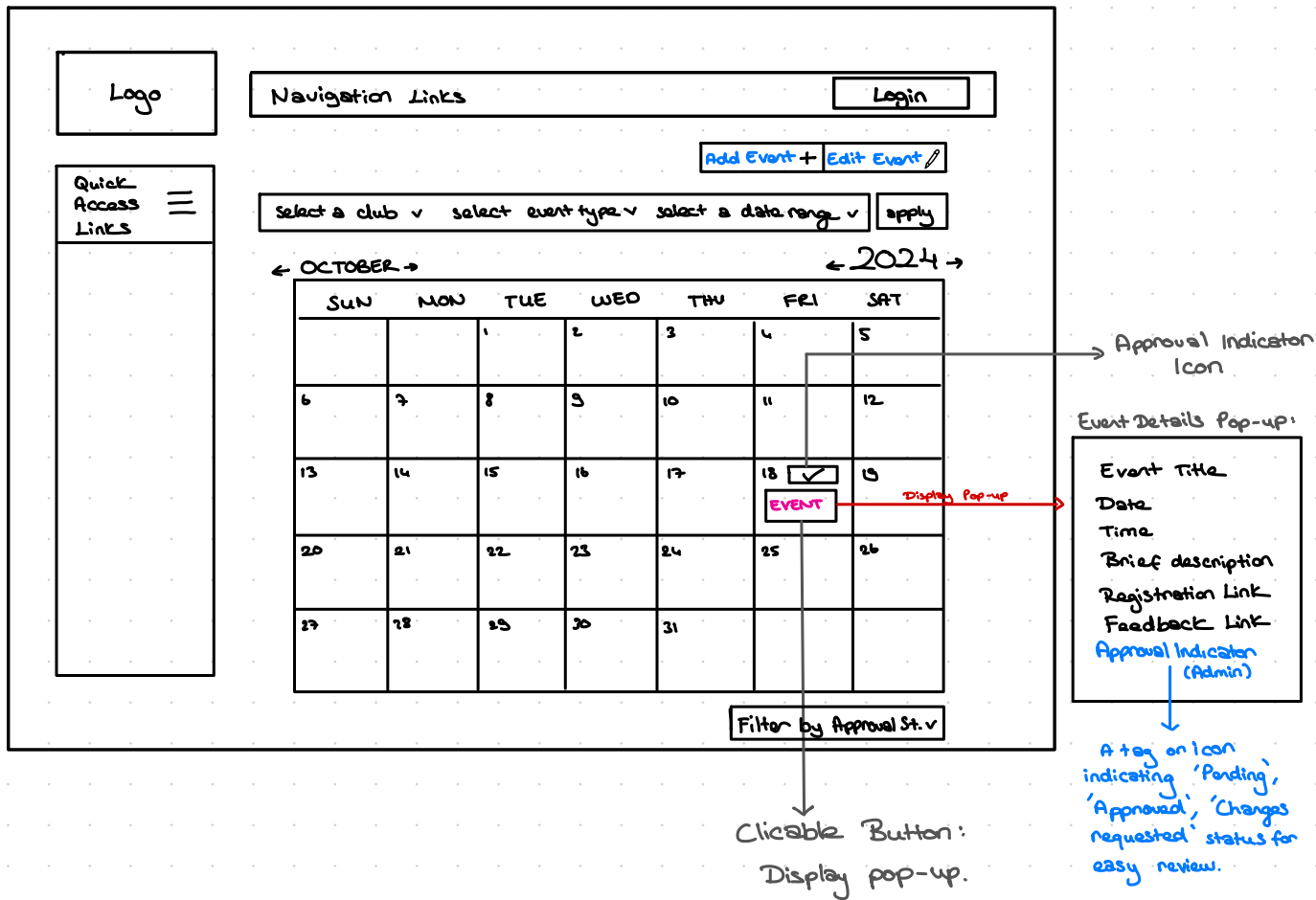
## - HOME PAGE -



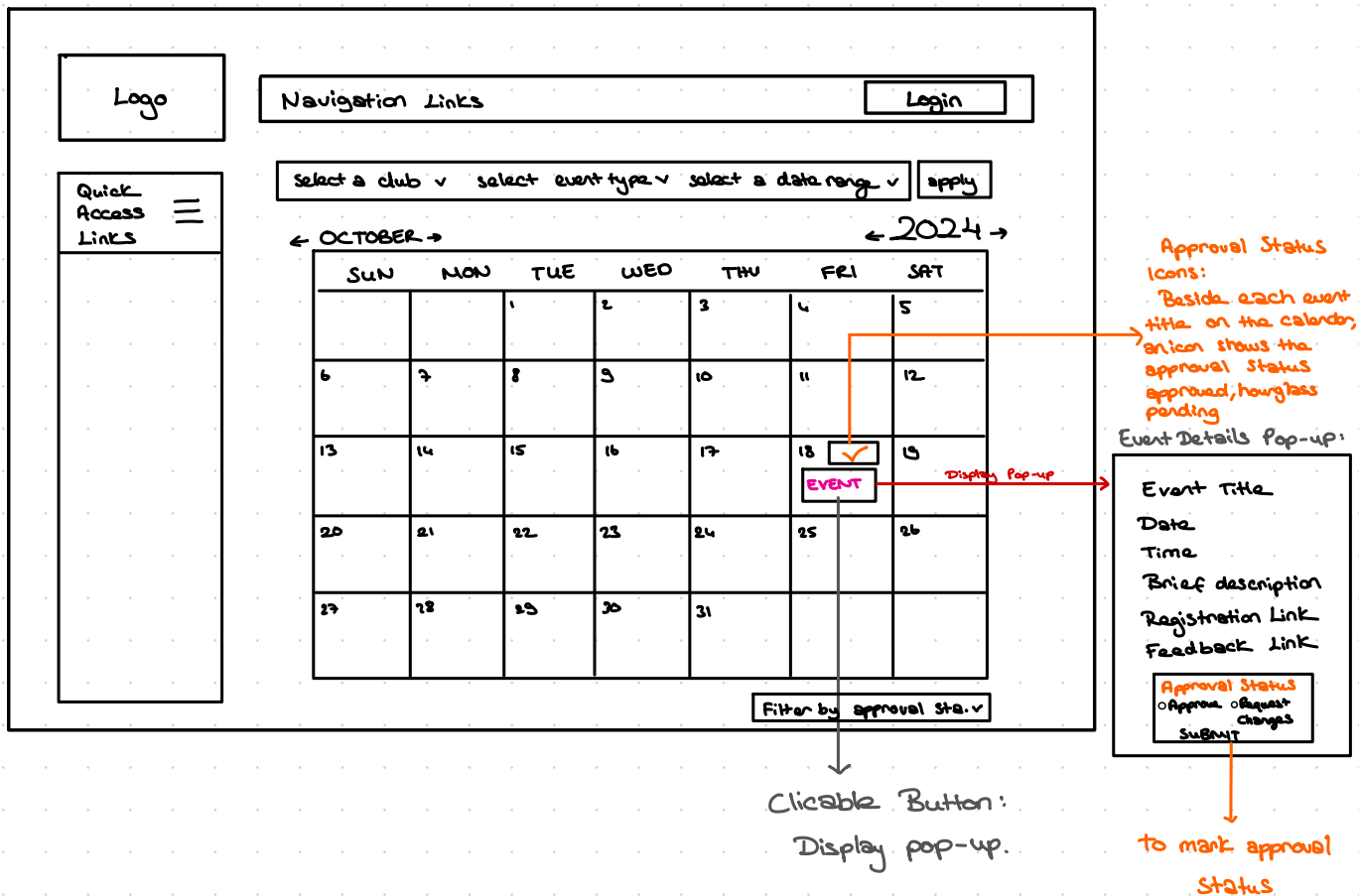
## - CLUB EVENT CALENDER - (MEMBER)



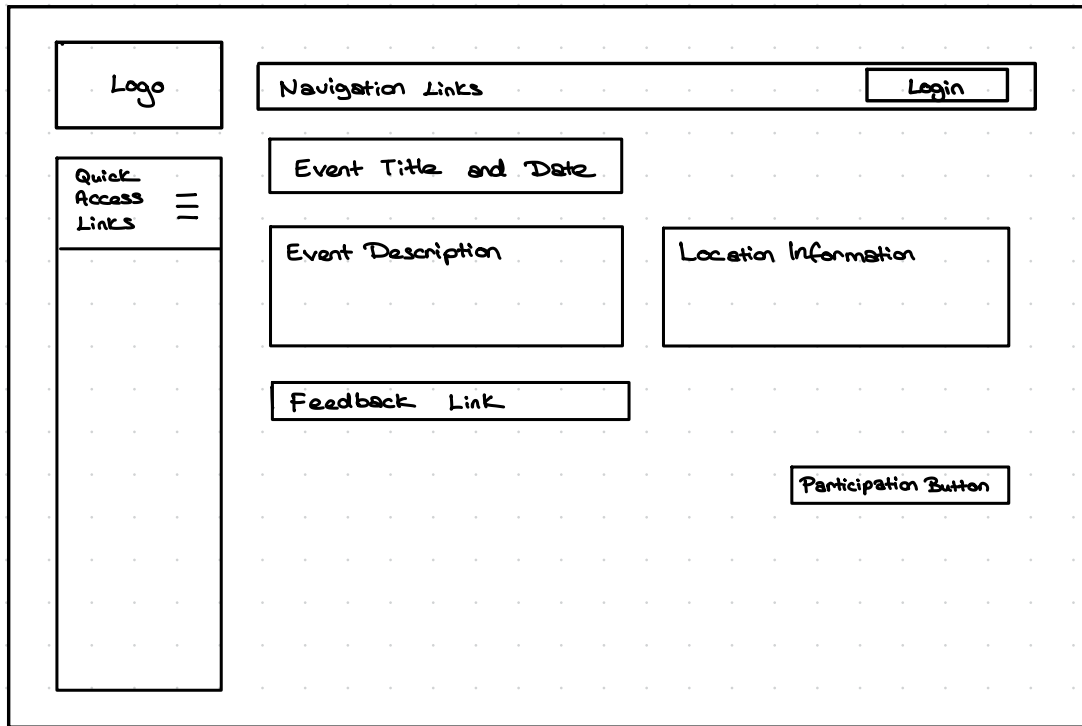
## - CLUB EVENT CALENDER - (CLUB MANAGER)



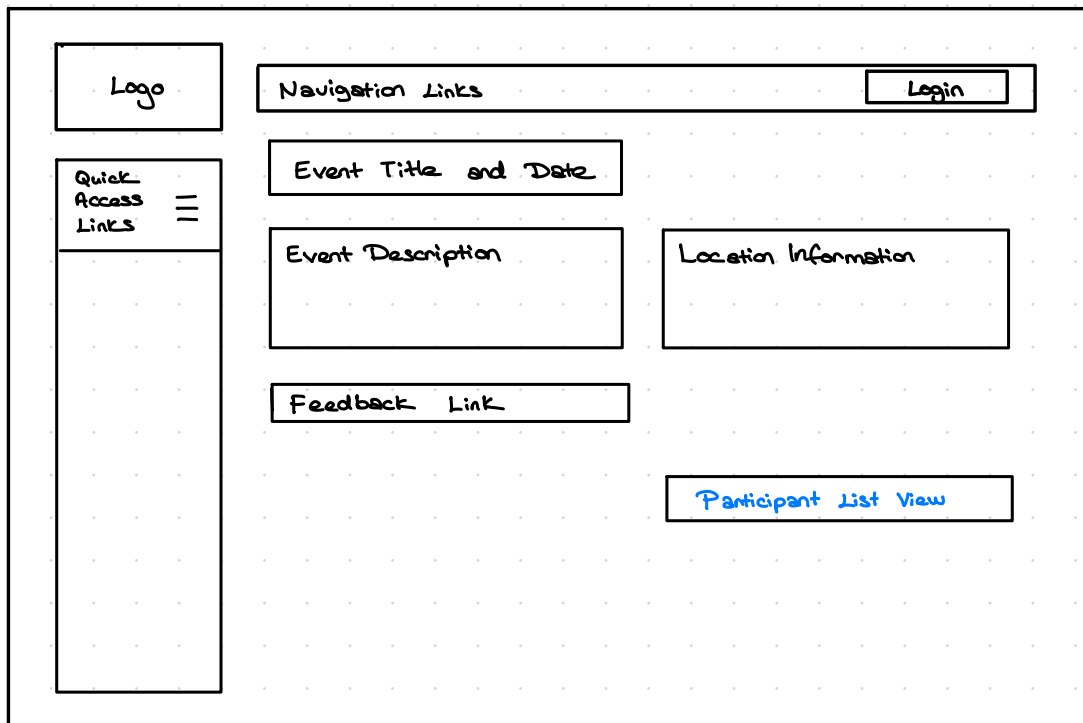
## - CLUB EVENT CALENDER - (UNIVERSITY ADMINISTRATION)



## - EVENT DETAILS PAGE - (MEMBER)



## - EVENT DETAILS PAGE - (CLUB MANAGER)



## - CLUB MEMBERSHIP PAGE - (MEMBER)

The wireframe shows a page layout for a member's club membership. It includes a top navigation bar with a 'Logo' box on the left, a 'Navigation Links' box in the center, and a 'Login' button on the right. On the left side, there is a 'Quick Access Links' section with a hamburger menu icon. The main content area is a large rectangle containing the text: 'Current Membership Status', 'Profil Update Options', and 'Current Events'.

List of clubs with join buttons and club descriptions → Aynı sayfa mı yoksa bunda mı?

## - FEEDBACK AND EVALUATION PAGE - (MEMBER)

The wireframe shows a page layout for a member's feedback and evaluation. It includes a top navigation bar with a 'Logo' box on the left, a 'Navigation Links' box in the center, and a 'Login' button on the right. On the left side, there is a 'Quick Access Links' section with a hamburger menu icon. The main content area contains a form with the following elements: 'Event Title and Date Info' and 'Club' input fields, a 'Quick Rating' section with five stars, a large 'Feedback Form' text area, and a 'SUBMIT' button at the bottom right.

## - LIST OF CLUBS - (MEMBER)

This wireframe represents a user interface for a member viewing a list of clubs. It features a top navigation bar with a 'Logo' on the left, a 'Navigation Links' section in the center, and a 'Login' button on the right. On the left side of the main content area, there is a 'Quick Access Links' sidebar with a hamburger menu icon. The central area is titled 'List of Clubs and Descriptions' and contains ten horizontal lines representing a list of club entries. On the right side, there is a 'Join Buttons' column with ten horizontal lines representing buttons for each club.

## - LIST OF CLUBS - (UNIVERSITY ADMINISTRATION)

This wireframe represents a user interface for a university administrator viewing a list of clubs. It has a similar layout to the member view, with a top navigation bar containing a 'Logo', 'Navigation Links', and a 'Login' button. The left sidebar includes 'Quick Access Links' with a hamburger menu icon. The central area is titled 'List of Clubs and Descriptions' and contains ten horizontal lines for club entries. The right sidebar is titled 'Join Buttons' and contains ten horizontal lines. Additionally, there is an 'Edit Clubs' button located at the bottom right of the main content area.

→ As a university admin, admin can add a new club and its info also edit other clubs info.

- DETAILED CLUB PAGE - (MEMBER)

Logo

Navigation Links

Login

Quick Access Links

Club Title

Description

Join Club

- Bu sayfada join button olsun mu?
- Last 5 event gözüksün mü?

- DETAILED CLUB PAGE - (CLUB MANAGER)

Logo

Navigation Links

Login

Quick Access Links

Club Title

Description

Join Club

Edit

Edit detailed Club page as a club manager

- POSTER AND APPROVAL PAGE - (CLUB MANAGER)


Logo

Navigation Links

Login

Quick Access Links

### POSTER SUBMISSION



SUBMIT (+)

---

Last Submissions

Status

☐ pending (1)

☐ Approved ✓

Club Managers can submit their poster to get approval.

They can see their poster approval status

- POSTER AND APPROVAL PAGE - (UNIVERSITY ADMINISTRATION)

Logo


Navigation Links

Login

Quick Access Links

### POSTER SUBMISSION

☐




Club Name

☐ Approve ☐ Request Change

Feedback

☐



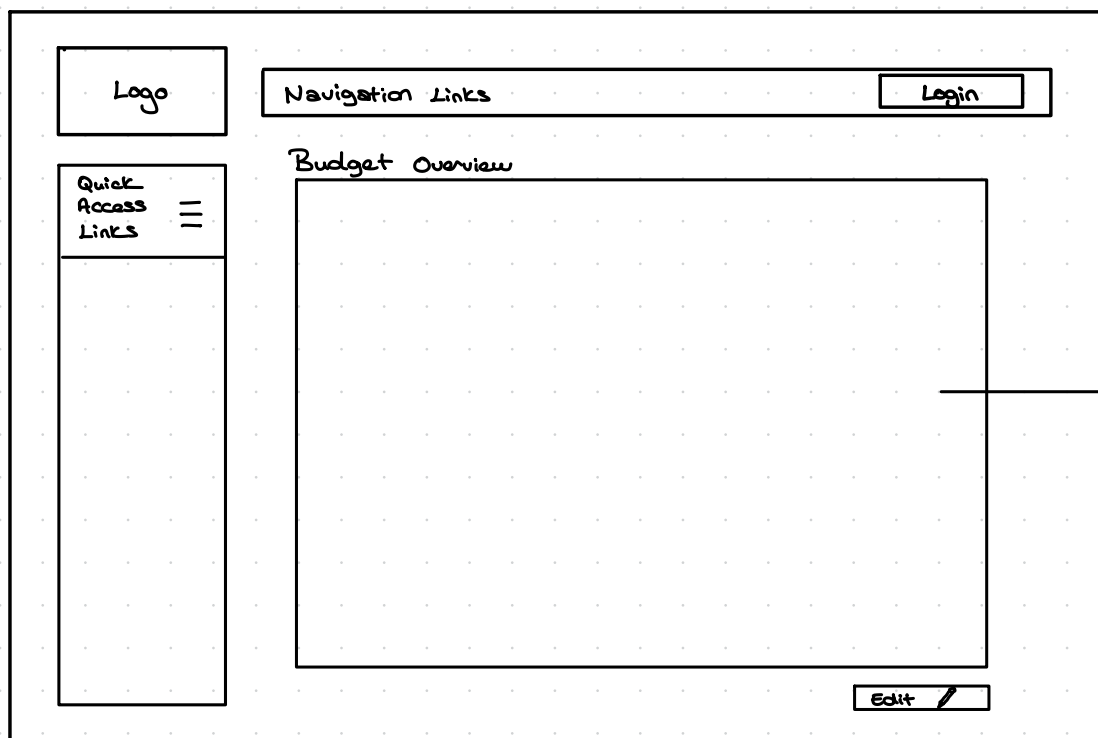
Club Name

☐ Approve ☐ Request Change

Feedback

Can review, approve or request revisions for posters.

- BUDGET MANAGEMENT PAGE - (CLUB MANAGER)



Clubs, can manage their budget

- GARDEN EVENT LOCATION PAGE - (CLUB MANAGER)

