

\$12.08M

Total Profit

\$29.36M

Total Sales

60K

Quantity Sold

\$625.09K

Sales Growth

\$28.73M

Sales Last Year

Year	Sales YTD
2011	\$6,852,489.3846
2012	\$5,836,345.8175
2013	\$16,044,747.2986
2014	\$625,094.72
Total	\$625,094.72

Total Sales by
FullDateAlternateKey

\$2.64361K

Total Profit by FullDateAlternateKey

\$1.4917971K

FullDateAlternateKey

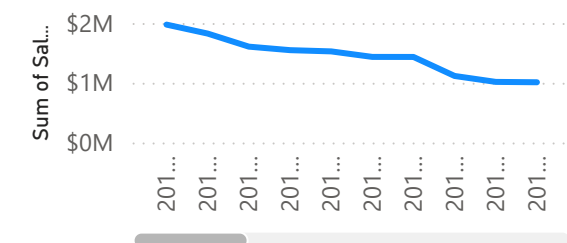
4/6/2010



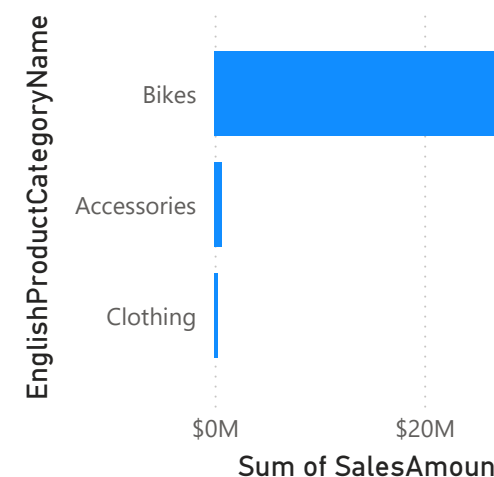
12/31/2014



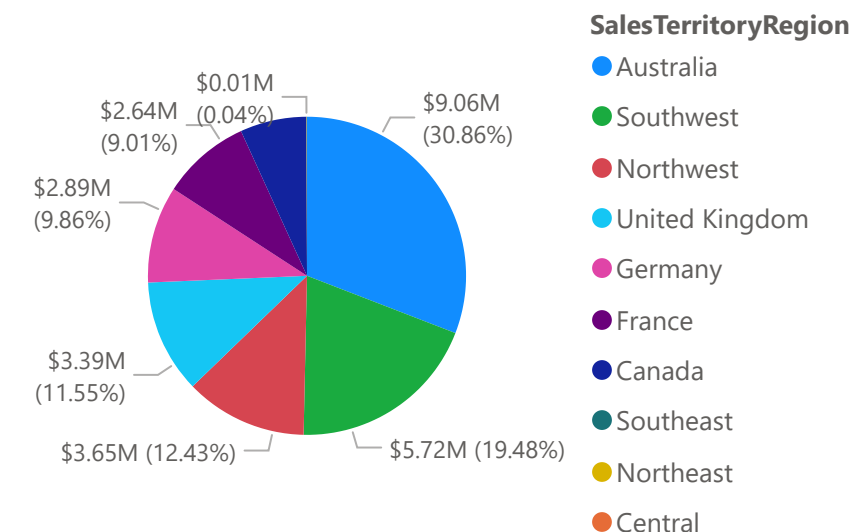
Sum of SalesAmount by Month Year



Sum of SalesAmount by
EnglishProductCategoryName



Sum of SalesAmount by SalesTerritoryRegion



Sales Growth by FullDateAlternateKey

-\$83.11946K