

DASHBOARD



Year

1996

1997

1998

CompanyName

Tümü

Country, City

Tümü

Date

01.01.1996

31.12.1998

Month

(Boş)

Ağustos

Aralık

Ekim

Eylül

Haziran

Kasım

Mart

Mayıs

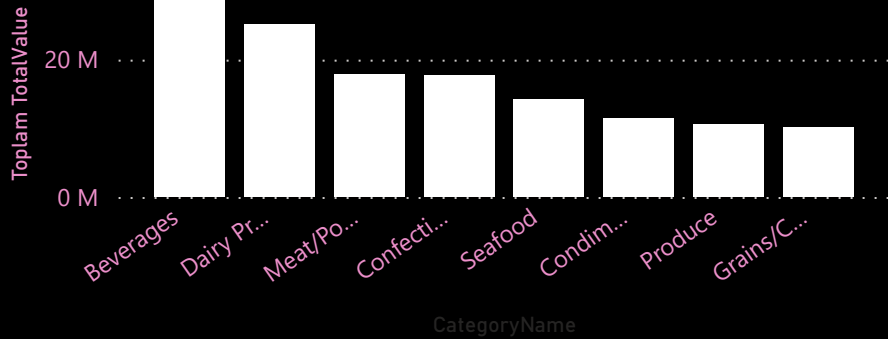
Nisan

Ocak

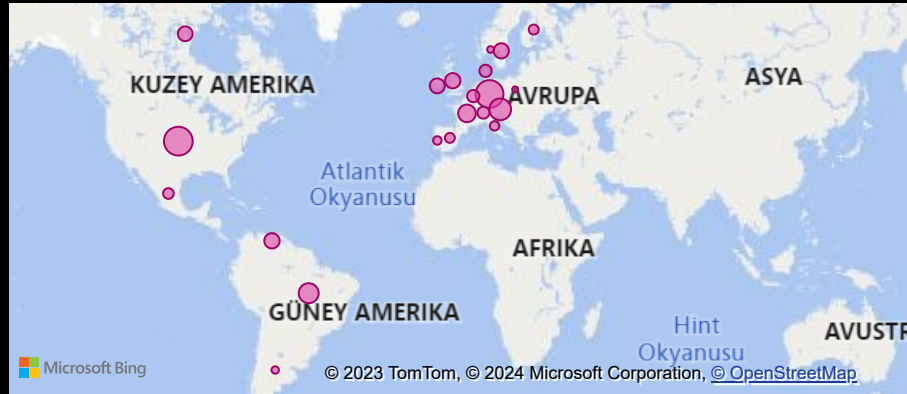
Şubat

Temmuz

CategoryName ölçütüne göre Toplam TotalValue



Country ölçütüne göre Toplam TotalValue



CompanyName

CategoryName

Toplam TotalValue

CustomerStatus

Alfreds Futterkiste	Beverages	70800	Loyal Customers
Alfreds Futterkiste	Condiments	136400	High Segment
Alfreds Futterkiste	Confections	6440	Potential Group
Alfreds Futterkiste	Dairy Products	233380	High Segment
Alfreds Futterkiste	Grains/Cereals	7000	Potential Group
Alfreds Futterkiste	Meat/Poultry		Improvement
Alfreds Futterkiste	Produce	84495	Loyal Customers

Toplam

135445859

High Segment

135 M
TotalOrderValue

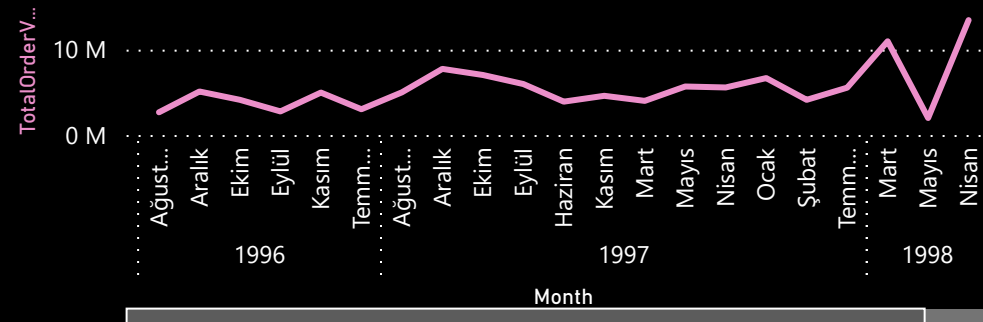
91

CustomerID Sayısı

77

ProductID Sayısı

Year ve Month ölçütüne göre TotalOrderValue



Country	Beverages	Condiments	Confections	Dairy Products	Grains/Cereals	Meat/Poultry	Produce	Seafood	Toplam
⊕ Argentina	179800	90700	213510	114350	39000		113900	60650	811910
⊕ Austria	2645205	1680240	1465335	3034290	1485425	1200148	1375595	1063425	13949663
⊕ Belgium	586440	271470	771118	882500	322600	225850	322320	131200	3513498
⊕ Brazil	4040050	1213900	1216473	1689450	663800	800812	538515	1333848	11496848
⊕ Canada	1382970	501060	930240	1010200	576510	426600	211200	494630	5533410
⊕ Denmark	1202570	445540	281530	275320	10500	370070	462600	430095	3478225
⊕ Finland	222200	187300	103305	602780	280000	334525	116105	131630	1977845
⊕ France	1367000	714840	1321585	931890	649345	1114296	876980	1573940	8549876
⊕ Germany	5764460	1739510	3779944	5317090	1460315	2260744	1726590	2415410	24464063
⊕ Ireland	333940	389850	173920	1109340	144240	2404090	382170	794189	5731739
⊕ Italy	115500	144825	278770	437680	179400	116700	221680	175960	1670515
⊕ Mexico	809750	123545	206695	491240	55950	282890	251775	185500	2407345
⊕ Norway	275600	23400	28015	78600		16400	57840	93660	573515
⊕ Poland	82850	62700	77910	81000		2235	30600	15900	353195
⊕ Portugal	119040	386945	112250	100800	241520	135590	76320	74400	1246865
⊕ Spain	136320	178945	180905	64600	184300	791910	212000	194209	1943189
⊕ Sweden	1340705	497030	567565	658520	325000	962595	911600	689355	5952370
⊕ Switzerland	235750	205430	324616	774730	493100	715564	223600	319160	3291950
⊕ UK	759620	457605	922326	1455370	519520	644515	814280	488415	6061651
⊕ USA	6336115	1855585	3880405	4154930	2041130	4539406	1046590	2502537	26356698
⊕ Venezuela	716810	199055	873493	1868370	401025	473940	554600	994196	6081489
Toplam	28652695	11369475	17709910	25133050	10072680	17818880	10526860	14162309	135445859