



PROVIDER DASHBOARD

Provider Type
All

State
All

Provider Credentials
All

Total Providers



Total No of Service



274.62M

Total Medicare Benficiaries

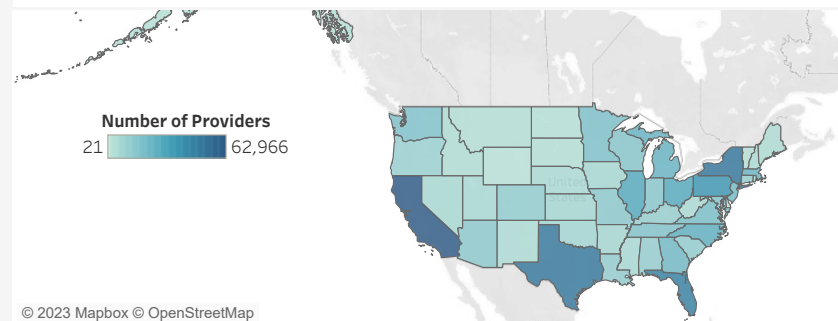
\$318.11B

Total Charged Amount By Providers

\$40.59B

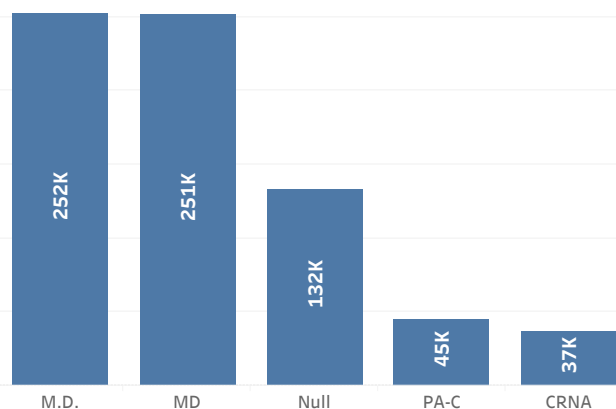
Total Drug Submitted Charges

State Wise Providers

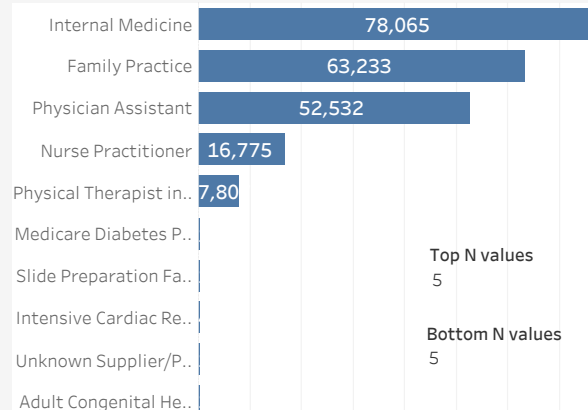


© 2023 Mapbox © OpenStreetMap

Designation Wise Providers Count



Type of Provider Count



Beneficiary Wise Provider Type

