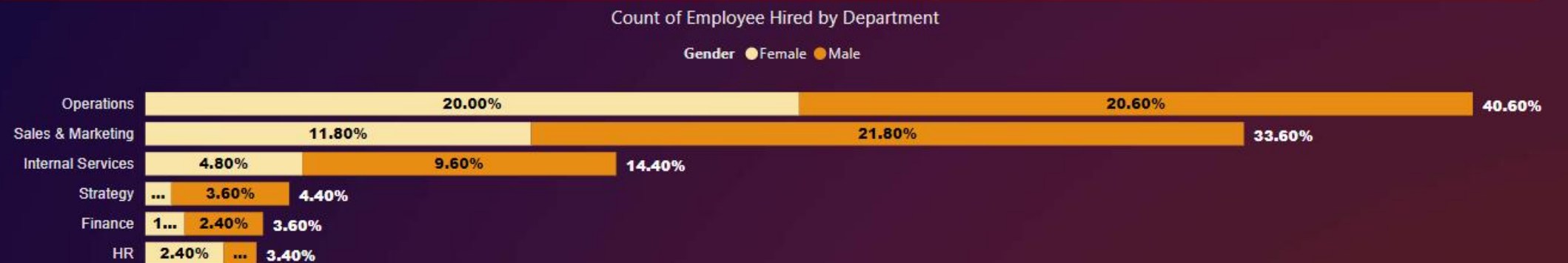
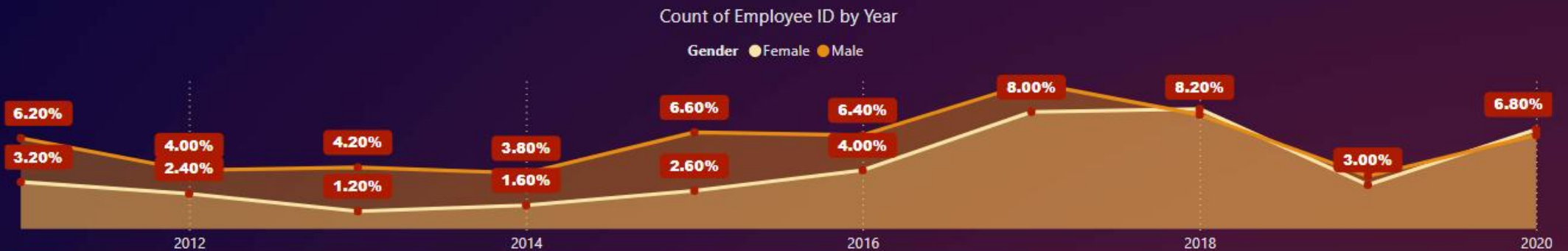
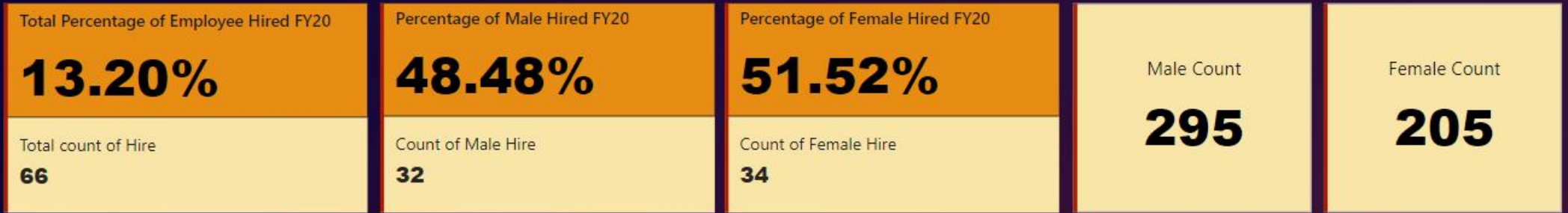


# Hiring Analysis Dashboard





# Performance & Turnover Analysis Dashboard

Total Percentage of Leavers FY20

**9.40%**

Count of Total Leavers

**47**

Percentage of Male Leavers FY20

**55.32%**

Count of Male Leavers

**26**

Percentage of Female Leavers FY20

**44.68%**

Count of Female Leavers

**21**

Total Percentage of Turnover FY20

**86.80%**

Percentage of Male

**60.60%**

Percentage of Female

**39.40%**

FY20 leaver by Department and Gender

Gender ● Female ● Male

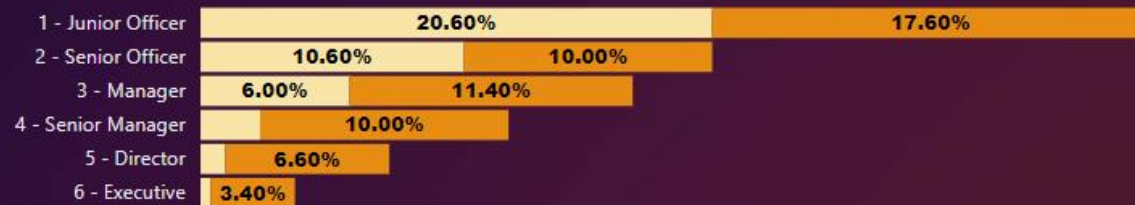


Average of Male Rating



FY20 leaver by Grade and Gender

Gender ● Female ● Male



Average of Female Rating

