

# Unemployment in India during Covid-19

## Objective of analysis is -

- To know the covid-19 impact on job market
- which state survive and which state has more impact on

## This dataset contains the unemployment rate of all the states in India -

- States = states in India

Date = date which the unemployment rate observed

- Frequency = measuring frequency (Monthly)

Estimated Unemployment Rate (%) = percentage of people unemployed in each States of India

Estimated Employed = Number of people employed

Estimated LaboursParticipation Rate (%) = The labour force participation rate is the portion of the working population in the 16-64 years' age group in the economy currently in employment or seeking employment.

# Unemployment rate in India during covid-19

Help Q&A u...

Add synonyms now



Date

31-05-2019



30-06-2020



## Unemployment

Tripura

26.64

Sum of Estimated Unemployment ...

Haryana

23.08

Sum of Estimated Unemployment ...

Rajasthan

13.70

Sum of Estimated Unemployment ...

## Employment

Bihar

24097712

Sum of Estimated Employed

Uttar Pradesh

42276572

Sum of Estimated Employed

West Bengal

25543465

Sum of Estimated Employed

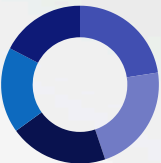
213.23

Sum of Estimated Unempl...

270M

Sum of Estimated Emplo...

Sum of Estimated Labour Participation Rate (%) by Region



Region

Tamil Nadu

West Bengal

Area

Rural

Urban

Date

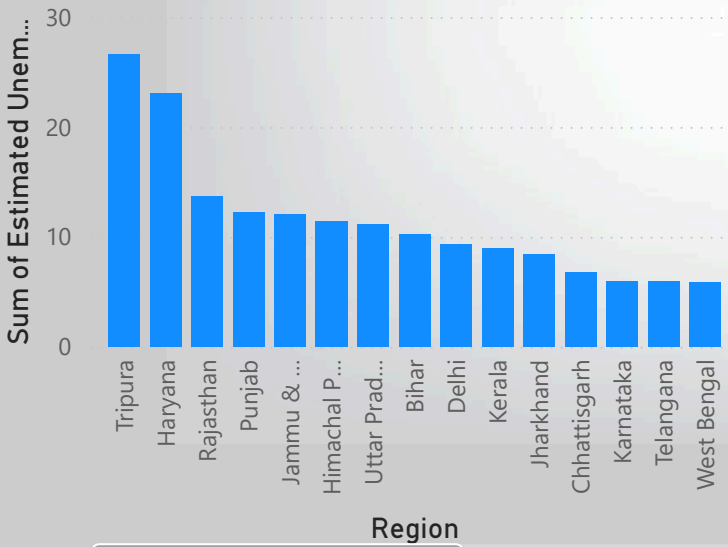
31 May 2019

30 June 2019

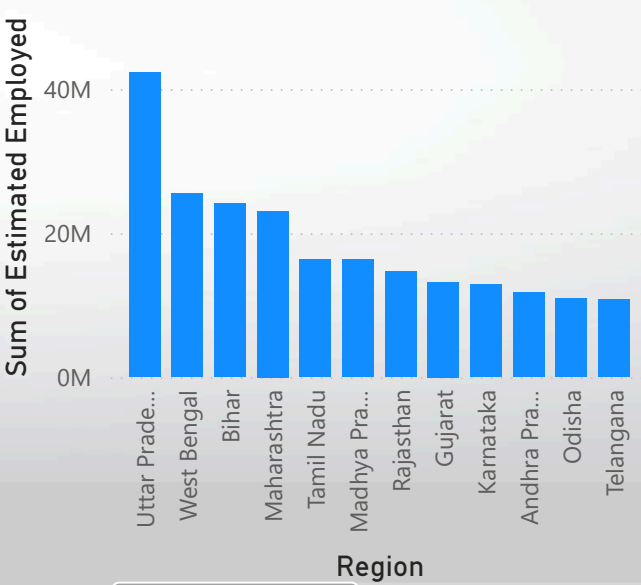
31 July 2019

31 August 2019

Sum of Estimated Unemployment Rate (%) by Region



Sum of Estimated Employed by Region



Region

Select all

Delhi

Andhra Pradesh

Goa

Assam

Gujarat

Bihar

Haryana

Chhattisgarh

Himachal Pradesh

Key influencers Top segments

What influences Estimated Unemployment Rate (%) to

Increase

?



No influencers found. Try adding some more fields into 'Explain by'.