

# HR Attrition Dashboard: Company-wide Attrition Analysis

Department

Human  
Resources

Research &  
Development

Sales

Employee Count

1470

Attrition

237

Attrition Rate

16.1%

Avg. Age

37

Avg. Salary

6.5K

Avg. Years

7

Gender

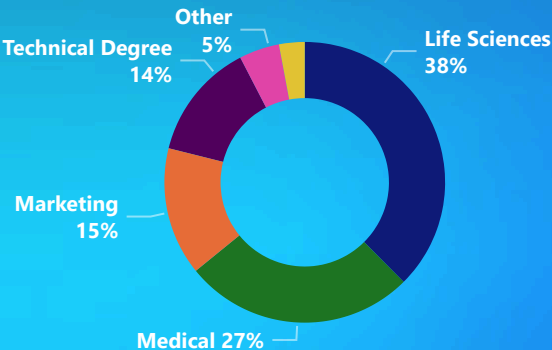
Male

140

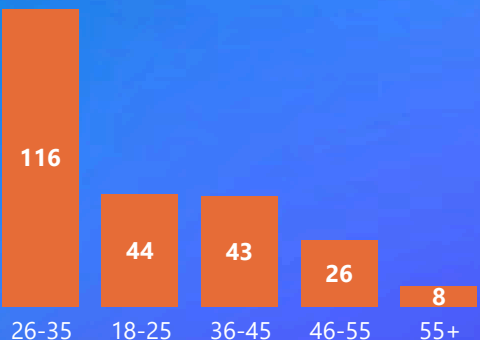
Female

79

Attrition By Education



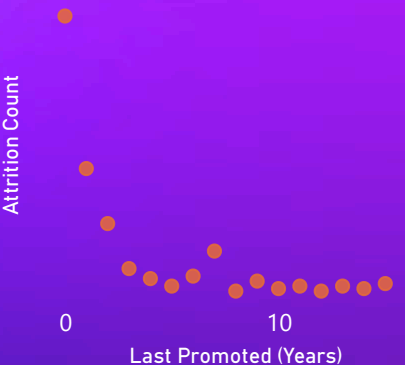
Attrition By Age Group



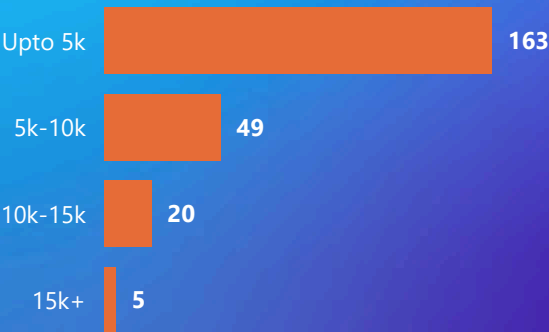
JobRole

	1	2	3	4	Total
Sales Representative	7	10	9	7	33
Sales Executive	16	9	18	14	57
Research Scientist	13	10	15	9	47
Research Director	0	1	1	0	2
Manufacturing Director	2	2	4	2	10
Manager	1	2	1	1	5
Laboratory Technician	20	8	21	13	62
Human Resources	5	2	3	2	12
Healthcare Representative	2	2	1	4	9
Total	66	46	73	52	237

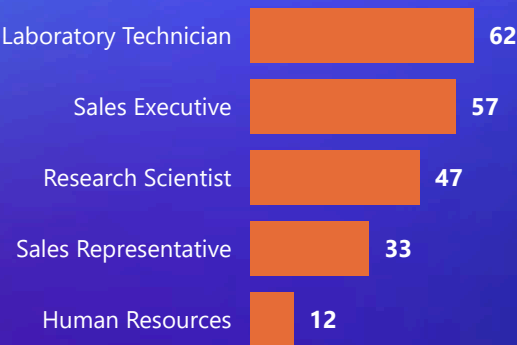
Attrition By Last Promoted (Year)



Attrition Salary Slab



Attrition By Job Role



Attrition By Years At Company



Attrition By Work Life Balance Score

